



Fact Book



Georgia Tech

Georgia Institute of Technology



Fact Book 1994

©Copyright 1995 Office of Institutional Research and Planning Georgia Institute of Technology

Georgia Institute of Technology is committed to a comprehensive program of affirmative action to ensure access, equity, and fairness in educational programs, related activites, and employment for minorities, women, handicapped persons, disabled veterans, and veterans of the Vietnam era. The Institute provides equal opportunities and promotes the full realization of equal opportunity through positive, continuing programs in each unit.

PREFACE

This fact book, an annual publication of the Office of Institutional Research and Planning (IRP), includes a wide range of information about the Georgia Institute of Technology for reference purposes. Data in the <u>1994 Fact Book</u> have been updated as of the fiscal year ending June 30, 1994 and the Fall 1994 academic quarter. Selected items have been updated to the time of publication, May 1995.

Some data sets show trends for the ten year period 1985 through 1994. Others cover a five year period or provide the latest year's update. Data and information come from Institute sources shown in the lower left hand corner of each page, and they are assumed to be recent and accurate. Pages without a source entry were prepared in IRP. The reader may wish to contact a source office if additional information is required concerning specific data.

ebourh S. Bell

Deborah S. Bell, Interim Director Office of Institutional Research and Planning

For additional information contact:

Office of Institutional Research and Planning Georgia Institute of Technology 353 Ferst Drive Student Services Building, Suite 233 Atlanta, GA 30332-0595

Phone: (404) 894-3311 FAX: (404) 894-1843

Georgia Tech is an equal employment/education opportunity institution.

TABLE OF CONTENTS

Introduction	
Quick Facts	2
Statement of Purpose	
Campus Map	4
Profile of Atlanta	6
University System of Georgia	
Board of Regents	9
Highlights of Tech History	
Accreditation	
Presidents of Georgia Tech	
Organizational Chart	
Administration	
Degrees Offered	
Student Profiles	24
Quick Facts	
Scholastic Aptitude Test Scores	
Financial Aid	
Enrollment	
ROTC	
Distribution of Grades.	
Credit Hours	
Undergraduate Cooperative Program	
Graduate Cooperative Program	
Degrees Conferred.	
Career Services	
Faculty/Staff Profiles	
Quick Facts	68
Chairs and Professorships	69
Faculty Degrees	
Faculty Profile	
Staff Profiles	74
General Information	
Quick Facts	
Tuition and Fees	
Facilities	
Library	
Student	
Athletic Association	
Sources of Support	
Georgia Tech Officers	
External Affairs	
Alumni Association	
Center for the Enhancement of Teaching and Learning	
Continuing Education	
Information Technology	
Finances	
Quick Facts	
Revenues	109
Expenditures	112
Financial Data by Percentage	116
Research	
Quick Facts	
Research Scope	
Contract Administration	
Georgia Tech Research Corporation	
Interdisciplinary Centers	
Georgia Tech Research Institute	
Advanced Technology Development Center	
Economic Development Institute	
Index	

LIST OF TABLES

'			
] 			
] ,			
] 			
]			
]			
]			

Gr

	Staff of the Board of Regents	0
1.2	Members and terms of Appointment of the Board of Regents	0
1.3	Selected Events from Georgia leen's History	10
1.4	Accreditation Table	
1.5	Senior Administrators	
1.6	Degree Program Disciplines and Areas	
2.1 2.2	Averages for Entering Freshmen, Academic Years 1984-85 to 1993-94	25
2.2	Freshman Admissions	
2.5 2.4		07
2.4	Graduate Admissions	
2.5	Sources of Ten of More Entering Freshmen	20
2.0	Student Financial And Awards, Academic Year 1993-94	21
2.7	riesident's Scholarship Program Summary	
2.0	National Merit and Achievement Scholars	22
-	Trestdent's renowship Survey	
2.10	Students Enrolled by Georgia County, Fall Quarter 1994	26
2.11	Students Enforced by State of Residence, Fall Quarter 1994	20
2.12	Students Enrolled by Country of Residence, Fall Quarter 1994	
2.10	Class Emolitient by Gender and Emnicity, Fall ()narter 1994	10
2.17	Class Enformment by Gender and Year. Fall Charter 1994	10
2.15	Ondergraduate Enrollment by College, Ethnicity and Gender Fall Quarter 1994	41
2.10	Graduate Enrollment by College, Einnicity and Gender Fall Onarter 1994	10
2.17	Ondergraduate Enforment by College, 1985-94	40
2.10	Graduate Enforment by Conege, Fall Quarter 1985-94	45
2.19	Oracuate Enforment by Degree Program, Fall Onarter 1985,94	-
2.20	No 10 Scholarships, Academic Year 1993-94	40
2.21	Student Grades by Conege, Fan Quarter 1994	40
2.22	Student Credit Hours by Division, Fiscal Years 1984-85 to 1993-94	51
2.23	Undergraduate Cooperative Program Enrollment by Major, Fiscal Years 1985-94.	
2.27	Undergraduate Cooperative Program Summary Fiscal Years 1085-04	<i></i>
2.25	Graduate Cooperative Program Enrollment by Major Fiscal Years 1985-94	54
2.20	Graduate Cooperative Program Summary Piscal Years 1985-94	51
Au . Au 1	Dacholor's Degrees Conferred by College, Piscal Years 1985-94	E 7
2.20	Master's Degrees Conferred by College, Fiscal Years 1985-94	
2.30	Doctoral Degrees Conferred by College, Fiscal Years 1985-94	
2.31	Total Degrees Granted through Spring Quarter 1994.	
2 32	Summary of Degrees Conferred, by College and Degree, Fiscal Years 1985-94.	
2.33	Degrees Conferred by College, Ethnicity and Gender Summer Quarter 1993 - Spring Quarter 1994	
2.34	Degrees Conferred by Georgia Country of Residence, Summer Quarter 1993 - Spring Quarter 1994 Degrees Conferred by State of Residence, Summer Quarter 1993 - Spring Quarter 1994	60
2.35	Degrees Conferred by Country of Residence, Summer Quarter 1993 - Spring Quarter 1994	
2.36	Top Interviewing Companies, Fiscal Years 1991-94	62
2.37	Dollar and Percent Change of Reported Starting Monthly Salaries, Fiscal Years 1992-94	
2.38	Average Reported Starting Monthly Salaries by College and Degree, Fiscal Year 1992-94	
2.39	Reported Starting Monthly Salaries by Major and Degree, Fiscal Year 1994	
3.1 (Chair and Professorship Holders	69
	institutions Awarding righest Degrees, as of june 1994	70
	readenice Faculty Distribution by College, as of June 1994	71
J.T 1	Academic Faculty Distribution by Sex. Percent lenured and Doctorates as of June 100/	70
J.J 2	Academic Faculty Distribution by Position Classification, as of lune 1994	70
3.6 7	Iotal Employee Profile by EEO Category	
4.2 E	Matriculation and Nonresident Tuition Fees, Fall Quarters 1985-94 Estimated Academic Year Cost	
4.3 F	Functional Area Square Footage, Fall Quarter 1994	
4.4 I	nstitute Buildings by Use, Fall Quarter 1994	
		רא


LIST OF TABLES

4.5	Number of Rooms by Room Type	81
4.6	Capacity and Occupancy, Fall Quarters 1990-94	82
4.7	Library Expenditures, Fiscal Years 1986-94	
4.8	Library Collections, Fiscal Year 1994	83
4.9	Fraternities and Sororities	85
4.10	Student Organizations	86
4.11	Athletic Association Sponsored Groups	
4.12	Intercollegiate Athletic Teams	
4.13	Georgia Tech Athletic Board	90
4.14	Major Institutional Support, Fiscal Years 1990-94	92
4.15	Georgia Tech Officers, Fiscal Year 1994	93
4.16	Alumni Clubs, as of June 1994	
4.17	Employers of Twenty-five or More Georgia Tech Alumni, as of June 1994	97
4.18	Geographical Distribution of Alumni, as of June 1994	
4.19	Living Alumni by Class Years 1897-1993	
4.20	Georgia Tech Alumni Association Board of Trustees	100
4.21		102
5.1	Current Funds Revenues by Source, Fiscal Years 1990-94	
5.2	Consolidated Revenues by Percentage, Fiscal Years 1990-94	
5.3	Current Funds Expenditures, Fiscal Years 1990-94	
5.4	Current Funds by Percentage, Fiscal Years 1990-94	116
61	Extramural Support	
6.1 6.2	Research Grants and Contracts by Awarding Agency, Fiscal Year 1994	.120
6.2 6.3	Awards Summary by Unit, Fiscal Years 1990-94	
6.4	Awards Summary Detail, Fiscal Year 1994	122
	Revenues, Fiscal Years 1992-94	124
6.5	Grants and Funded Support Programs, Fiscal Year 1994	124
6.6	Georgia Tech Research Corporation Officers, as of June 1994	125
6.7	Georgia leen Research Corporation Onicers, as of June 1994	125
6.8	Georgia Tech Research Corporation Trustees, as of June 1994	125
6.9	Georgia Tech Research Corporation Trustees Emeritus, as of June 1994	
6.10		12A
6.11	GTRI Research Facilities, as of June 1994	

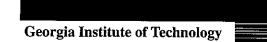
LIST OF FIGURES

1 1	Campus Map	4
1.1	University System of Georgia Institutions by Location and Type	8
1.2	Georgia Tech Organizational Chart	15
1.3		
2.1	Percent of Freshman Admittees Enrolled, Fall Quarters 1991-94	29
2.2	Percent of Transfer Admittees Enrolled Fall Quarters 1991-94	
2.3	Percent of Graduate Admittees Enrolled Fall Quarters 1991-94	
2.4	Encologent by Georgia County of Residence, Fall Quarter 1994	
2.5	Encollment by State of Residence, Fall Quarter 1994.	
2.6	Undergraduate Enrollment by College, Fall Quarters 1985-94	
2.7	Graduate Enrollment by College, Fall Quarters 1985-94	
2.8	Graduate Enrollment by Degree Program, Fall Quarters 1985-94	
2.9	Undergraduate Lower Division, Fall Quarter 1994	
2.10	Undergraduate Unner Division Fall Quarter 1994	
2.11	Graduate Fall Quarter 1994	
2 12	Total Student Credit Hours Fiscal Years 1985-94	
2 1 2	Student Credit Hours, Lower Division, Fiscal Years 1985-94	
2.14	Student Credit Hours Upper Division, Fiscal Years 1985-94	
215	Student Credit Hours, Graduate Division, Fiscal Years 1985-94	JL
216	Total Degrees Conferred, Fiscal Years 1985-94.	
2.10		
3.1	Percentage Faculty Distribuion by Rank	
3.2	Employee Profile by EFA Category	
3.3	Employee Profile by EEO Category and Ethnicity	······································
3.4	Employee Profile by EEO Category and Sex	
4.1	Matriculation and Nonresident Tuition Fees, Fall Quarters 1985-94	
4.2	Square Footage by Functional Area Fall Quarter 1994	
4.3	Square Footage by Building Use, Fall Quarter 1994	
4.4	Student Housing Occupancy, Fall Quarters 1990-94	ð2
4.5	Market Value of Endowment Fiscal Years 1985-1994	
4.6	Major Sources of Support Fiscal Years 1990-94.	92
4.7	Alumni Population by State, as of June 1994	
5.1	Current Funds Revenues, Fiscal Year 1994: \$375.3 Million	111
5.2	Consolidated Revenues, Fiscal Year 1994: \$414.8 Million	115
5.3	Resident Instruction Expenditures, Fiscal Year 1994: \$230.7 Million	115
5.4	Current Funds Expenditures, Fiscal Year 1994: \$365.9 Million	115
5.5	Consolidated Expenditures, Fiscal Year 1994: \$410.2 Million	
	Research Grants and Contracts by Awarding Agency, Fiscal Year 1994	
6.1	Research Grants and Contracts by Awarding Agency, Fiscal Fear 1994	
6.2	Locations of GTKI National Field Uffices	136
6.3	GTRI Research Expenditures, Fiscal Year 1994	
6.4	Major GTRI Sponsors, Fiscal Year 1994	

Gr-



Introduction





The Georgia School of Technology

- The Georgia School of Technology opened for classes October 8, 1888
- 129 students were registered to work towards the first degree offered, the Bachelor of Science in Mechanical Engineering
- The first Academic building was the distinctive Tech Tower
- The Georgia School of Technology's first staff and faculty included five professors and five shop supervisors
- The first official motto was, "To Know, To Do, To Be"
- The Technologian, the first student publication, appeared March 1891
- In 1903, John Heisman became Tech's first full-time football coach

The Georgia Institute of Technology

• In 1948, the Board of Regents authorized The Georgia School of Technology to be renamed The Georgia Institute of Technology

- The first women students enrolled fall quarter 1952
- Institutional Accreditation is by the Southern Association of Colleges and Schools
- Professional Accreditations:

Accreditation Board for Engineering and Technology American Chemical Society Industrial Designers Society of America National Architectural Accrediting Board Planning Accreditation Board American Assembly of Collegiate Schools of Business

- · Georgia Tech operates on the quarter system
- Georgia Tech offers educational opportunities from 23 schools and colleges
- Degrees are offered in the following:

College of Architecture College of Computing College of Engineering Ivan Allen College College of Sciences

Georgia Tech National Rankings

• As reported in 1994 by a U.S. News and World Report survey, Georgia Tech's Graduate School of Engineering ranked 10th in the nation. In the area of graduate engineering specialties, Georgia Tech was ranked among the best by engineering-school deans in the U.S. News reputational survey:

1st in Industrial/Manufacturing Engineering;
5th in Aerospace Engineering;
7th in the School of Mechanical Engineering;
9th in the School of Civil Engineering;
10th in the School of Electrical Engineering;
10th in the Biomedical Engineering program;
11th in the School of Environmental Engineering;
13th in the School of Nuclear Engineering;
16th in the School of Chemical Engineering;
16th in the School of Computer Engineering;
17th in the School of Materials and Metallurgical Engineering.

- As reported in 1994, U.S. News and World Report ranks the graduate program in the Ivan Allen College's School of Management 26th in the nation
- The Gourman Report ranks Georgia Tech's Industrial Design program in the College of Architecture 1st in the nation.
- The National Science Foundation ranks Georgia Tech 7th in industry-sponsored research
- Black Issues in Higher Education ranks Georgia Tech as 2nd in the number of master's degrees in engineering, computer science, and mathematics conferred to African Americans
- The American Association of Engineering Societies has ranked Georgia Tech 1st in Bachelor's degrees in Engineering to women, 1st in total degrees in Engineering to women and 2nd in total degrees in Engineering to African Americans

Page 2



Ĺ

Γ

Γ

Ľ

Г

Γ

Γ

ſ

Γ

[

Ľ

Γ

[

Γ

Γ

Γ

[

Γ

Γ

Γ

Γ

Γ

Γ

Ĺ

Γ

Ľ

Γ

Ľ

Ē

STATEMENT OF PURPOSE

This Statement of Purpose for the Institute was prepared by the Georgia Tech Academic Senate and approved by the Board of Regents in June 1983. It is presented here with modest changes to reflect the 1989 academic reorganization of the Institute.

The purpose of the Georgia Institute of Technology is to contribute to the fulfillment of the scientific and technical needs of the State of Georgia through education, research, and service. The Institute provides to well-prepared students instruction and research experience that will equip them to perform to their maximum potential in a society with a technological base.

Areas of special emphasis for professional careers are in the fields of engineering, the sciences, architecture, computing, management, public policy and international affairs. Also of major importance for all students is a thorough foundation in the humanities and social sciences in order to provide a liberal education sensitive to the total human condition.

To sustain a leadership position in the national academic community and to serve the technical education needs of the State of Georgia, the Georgia Institute of Technology shall:

Maintain a faculty of recognized excellence;

Π

 \square

 \square

 \square

Π

 \Box

Π

 \square

Π

Π

Π

 \square

[]

Π

- Pursue a balanced offering of instruction, research, and service;
- Provide a broad, relevant background in the fundamental disciplines, thorough instruction in special areas of emphasis, and an
 intellectual environment for discovery through research and innovation;
- Promote a partnership between public and private sectors for the transfer of technology into the economic base of the State of Georgia; and,
- Serve as the standard for excellence in the state, national and international academic community in areas of special emphasis.

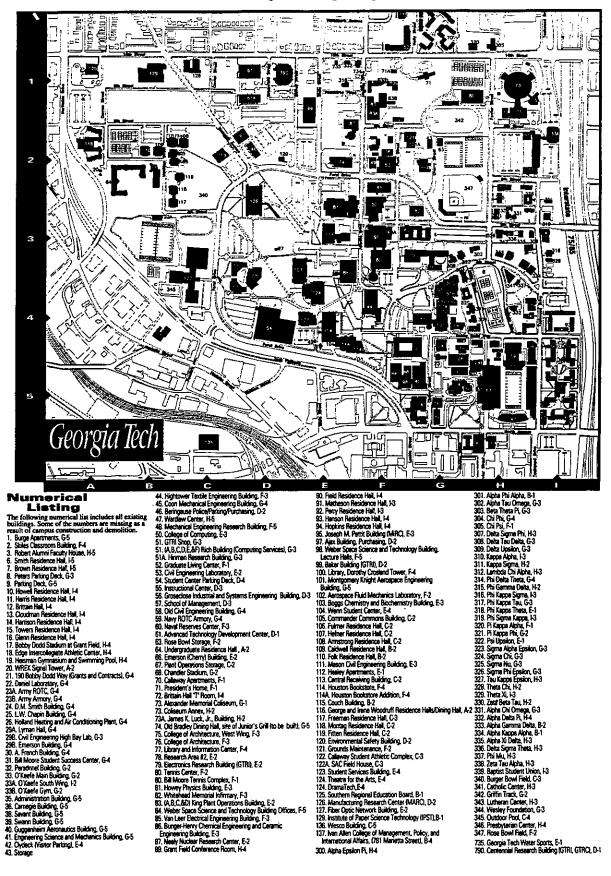


Source: Office of the President

Gr

CAMPUS MAP

Fig. 1.1 Campus Map



Ε Ľ [Ľ Ľ Γ Ľ Ľ Ľ Ĺ Γ [[Γ [Γ Ľ Ľ Γ Γ Γ Ľ Ľ Ľ Γ i i Γ Γ

Gr

Ē

INTRODUCTION

CAMPUS MAP

Fig. 1.1 Campus Map-Continued

Alphabetical Listing

1.

A A. French Building, 30, G4 Administration Building, 35, G-5 Admissions, Student Success Center, 31, G-4 Advanced Technology Development Center, 61, D-1 Aerospace Engineering, Knight Büilding, 101, G-5 Aerospace RIOT, D.M. Smith Building, 24, G-4 Ajax Building, 97, D-2 Alreander Memorial Coliseum, 73, G-2 Alrha Chi Omana, 331, G-3 Alpha Chi Omega, 331, G-3 Alpha Delta Pi, 332, H-4 Alpha Epsilon Pi, 300, H-4 Alpha Epsilon Pi, 300, H-4 Alpha Gamma Deita, 333, B-2 Alpha Kappa Alpha, 334, B-1 Alpha Phi Alpha, 301, B-1 Alpha Tau Omega, 302, G-3 Alpha Xi Delta, 335, H-3 Aumai Al Deta, 335, F-3 Alumai/Faculty House, 3, H-5 Aumai/Faculty House, 3, H-5 Architecture, College of, 76, F-3 Armstrong Residence Hall, 106, C-2 Army Armory, 23B, G-4 Army ROTC, 23A, G-4 Athletic Association, Edge Building, 18, H-4 Baker Building (GTRI), 99, D-2 Baptist Student Union, 339, H-3 Beingause Building, 46, D-2 Beingause Building, 46, D-2 Beingause Building, 46, D-2 Bill Moore Tennis Complex, 80, F-1 Biology, Emerson Cherry Building, 66, E-2 Bobby Dodd Stadium/Grant Field, 17, II-4 Beard Oburgation (17, II-4) Boggs Chemistry and Biochemistry Building, 103, E-3 Bookstore, Houston Building, 114, F-4 Brittain Hall, 12, 14 Brittain Hall 'T' Room, 72, 14 Brown Residence Hall, 7, 15 Bunger-Henry Chemical Engineering and Ceramic Engineering Building, 86, E-3 Burge Apartments, 1, G-5 Burger Bowl Field, 340, C-3 Burger committees, 347, 343 Bursar's Office, 29A, G-4 Business and Finance, Lyman Hall, 29A, G-4 Caldwell Residence Hall, 109, B-2 Callaway Apartments, 70, F-1 Callaway Student Athletic Complex, 122, C-3 Campus Police, 46, D-2 Carregie Building, 36, G-5 Career Services, Student Success Center, 31, G-4 Catholic Center, 341, H-3 Centennial Research Building, 790, D-1 Central Receiving, 113, C-2 Chandler Stadium, 68, G-2 Chapin Building, 25, G-4 Chemistry and Biochemistry, Boggs Building, 103, E-3 Chemical Engineering, Bunger-Henry Building, 86, E-3 Chi Phi, 304, G-4 Chi Psi, 305, F-1 Civil Engineering, Mason Building, 111, E-3 Civil Engineering High Bay Lab, 298, G-4 Civil Engineering Lab, 53, E-2 Coudman Residence Hall, 13, 14 Clydeck (Visitor Parking), 42, E-4 Coliseum Annex, 73, H-2 Commander Commons Building, 105, C-2 Computer Science, 50, E-3 Computing, College of, 50, E-3 Computing College 0, 50, 53 Computing Services, Rich Building, 51D, G-3 Constituency Research, Wardlaw Center, 47, H-5 Coon Mechanical Engineering Building, 45, G-4 Cooperative Division, Savant Building, 38, G-5 Corporate Relations, Wardlaw Center, 47, H-5 Couch Building, 115, B-2 Counseling Services, Student Services Building, 123, E-4

G

Daniel Laboratory, 22, G-4 Dasher Auditorium, Van Leer Electrical Engineering Building, 85, F-3 Dean of Students, Student Services Building, 123, E4 Delta Sigma Phi, 307, H-3 Delta Sigma Theta, 336, H-3 Delta Tau Delta, 308, G-3 Deha Upsilon, 309, G-3 DramaTech Theater, 124, E-4

E Earth and Atmospheric Sciences, Old Civil Engineering Building, 58, G-4 Economics, Ivan Allen College, 57, D-3 Edge Intercollegiate Athletic Center, 18, H-4 Education Extension, Swann Building, 39, G-5 Electroical Engineering, Van Leer Building, 85, F-3 Electronics Research Building (GTRII), 79, E-2 Emerson Building, 298, G-4 Emerson (Cherry) Building, 66, E-2 Engineering, College of, Administration Building, 35, G-4 Engineering Science and Mechanics Building, 41, G-5 Erroltment Services, 31, G-4 Enrollment Services, 31, G-4 Environmental Safety, 120, D-2 External Affairs, Wardlaw Center, 47, H-5

Facilities, (Vice President), Administration Building, 35, G-4 FASET, Student Success Center, 123, G-4 Fiber Optic Network Building, 127, E-2 Field Residence Hall, 90, I-4 Financial Ad, 31, G-4 Fitten Residence Hall, 119, C-2 Folk Residence Hall, 110, B-2 Freeman Residence Hall, 117, C-3 French Building, 30, G-4 Freshman Experience Halls, 13, 15, & 16, H-4 Fulmer Residence Hall, 106, C-2

Georgia Tech Foundation, Wardlaw Center, 47, H-5 Georgia Tech Research Institute (GTRI), Centennial Research Building, 790, D-1 Georgia Tech Water Sports, 735, E-1 Glenn Residence Hall, 16, I-4 Graduate Living Center, 52, F-1 Graduate Studies and Research, Sevant Building, 38, G-5 Grant Field/Bobby Dodd Stadium, 17, H-4 Grants and Contracts Office, 21, G-4 Griffin Ballroom, Alumni/Faculty House, 3, H-5 Griffin Track, 342, G-2 Groseclose Industrial and Systems Engineering Building. 56, D-3 Guggenheim Aeronautics Building, 40, G-5 Gymnasium and Swimming Pool, 19, H-4

Hanson Residence Hall, 93, 14 Harris Residence Hall, 11, H4 Harrison Residence Hall, 14, 14 Hailson resource hait, 14, 14 Healey Apartments, 112, E-1 Health and Performance Sciences, Callaway Student Athletic Complex, 122, C-3 Hefner Residence Hait, 107, C-2 Heisman Gymnasium and Swimming Pool, 19, H-4 Hightower Textile Engineering Building, 44, F3 Hinnan Research Building, 51A, G3 History, Technology, and Society, D.M. Smith Building, 24, G4 Holland Heating and Air Conditioning Plant, 26, G-4 Hopkins Residence Hall, 94, 14 Housing Office, Student Services Building, 123, E-4 Houston Bookstore, 114, F-4 Howell Residence Hall, 10, I-4 Howey Physics Building, 81, E-3 Industrial and Systems Engineering, Groseclose

Building, 56, D-3 Industrial Education, Swann Building, 39, G-5 Infirmary, 82, F-3 Interdisciplinary Programs, Centennial Research Building, 790, D-1 International Affairs, 24, G-4 International Students, Office of, Student Services Building, 123, E-4 Instruction Center, 55, D-3 Instruction Center, 55, D-3 Instruction Center, 55, D-3 Instruction Center, Science Technology (IPST), 129, B-1 Ivan Alien College of Management, Policy, and International Affairs, 137, B-4

Jones Auditorium, Hightower Textile Engineering Building, 44, F-3 Junior's Grill, 74, G-5

Kappa Alpha, 310, 1-3 Kappa Sigma, 311, H-2 King Plant Operations Building, 83, E-2

Lambda Chi Alpha, 312, H-3 Library and Information Center, 77, F-4 Literature, Communication, and Culture, Skiles Building, 2, F-4 Luck Building, 73A, H-2 Lutheran Center, 343, H-3 Lyman Hall, 29A, G-4

Management, 57, D-3 Manufacturing Research Center (MARC), 126, D-2 Manufacturing Hesearch Center (MARC), 126, D-2 Mason Civil Engineering Buikding, 111, E-3 Matterials Engineering, Bunger-Henry Buikding, 86, E-3 Mathematics, Stoles Buikding, 2, F-4 Matheson Residence Hall, 91, F-3 Mechanical Engineering, Coon Buikding, 45, G-4 Mechanical Engineering Research Building, 48, F-5 Media Reletions, Wardiaw Center, 47, H-5 Methods Center, 244, Center, 47, H-5 Methodist Center, 344, G-3 Methodist Center, 344, G-3 Microelectronics Research Center (MiRC), 95, E-3 Modern Languages, Swann Building, 39, G-5 Montag Residence Hall, 118, C-2 Montagonery, Knight Aerospace Engineering Building, 101, 6-5 Music, Couch Building, 115, C-2

Navy ROTC, Naval Armory, 59, G-4 Naval Reserves Center, 60, F-3 Neely Nuclear Research Center, 87; E-2

O O'Keefe Building, 33, G-2 O'Keefe Gym, 338, G-2 O'Keefe South Wing, 33A, I-2 Old Civil Engineering Building, 58, G-4 Outdoor Pool, 345, C-4

Parking Office, 46, D-2 Perry Residence Hall, 92, 13 Personnel, 32, G-2 Peters Parking Deck, 8, G-3 Peters Parking Ueck, 8, 6-3 Petiti Microelectronics Research Center (MiRC), 95, E-3 Phi Deta Theta, 314, 6-4 Phi Gamma Delta, 315, H-2 Phi Kappa Sigma, 316, H-3 Phi Kappa Sigma, 316, H-3 Phi Kappa Theta, 318, E-1 Phi Kau, 337, H-3 Phi Sigma Kenap. 219, L2 Phi Sigma Kappa, 319, 1-3 Phi Sigma Kappa, 319, 1-3 Physics, Howey Building, 81, E-3 Pi Kappa Alpha, 320, F-1 Pi Kappa Phi, 321, G-2 Pi Kappa Fni, 321, G-2 Plant Operations Storage, 67, C-2 Police, Beringause Building, 46, D-2 Post Office, 104, E-4 Presbyterian Center, 346, H-4 President's Home, 71, F-1 President's Home, 71, F-1 Priorities and Bibliotemeth Center, 100, E-4 Printing and Photographic Center, 100, F-4 Psi Upsilon, 322, E-1

Psychology, Skiles Building, 2, F-4 Public Policy, 24, G-4 Publications (Institute), Wardlaw Center, 47, H-5 Purchasing, 97, D-2

Registrar, Administration Building, 35, G-4 Research (Vice President), Centennial Research Building, 790, D-1 Rich Building, 51, G-3 Robert Alumni/Faculty House, 3, H-5 Rose Bowl Field, 347, F-2 Rose Bowl Storage, 63, F-2

Savant Building, 38, G-5 Sciences, College of, Administration Building, 35, G-4 Sigma Alpha Epsilon, 323, G-3 Sigma Chi, 324, G-3 Sigma Chi, 324, G-3 Sigma Nu, 325, G-3 Sigma Phi Epsilon, 326, G-3 Skiles Classroom Buikling, 2, F-4 Smith Building, 24, G-4 Smith Residence Hall, 6, 1-5 Social Sciences, Smith Building, 24, G-4 Social Sciences, Smith Building, 24, G-4 Southern Regional Board of Education, 125, B-1 Space Science and Technology Building, 84 & 98, F-4 Studient Affairs (Nos President), Student Services Building, 123, E-4 Student Athletic Complex (SAC), 122, C-3 Student Center, 104, E-4 Student Center, 104, E-4 Student Financial Planning and Services, 31, G-4 Student Services Building, 123, E-4 Student Success Center, 31, G-4 Swann Building, 39, G-5

Tau Kappa Epsilon, 327, H-3 Tech Tower, 35, G-4 Tennenbaum Auditorium, Instruction Center, 55, D-3 Tennis Center (indoor), 80, F-2 Textile Engineering, Hightower Building, 44, F-3 Theatre for the Arts, 124, E-4 Theta Chi, 328, H-2 Theta Xi, 329, 1-3 Towers Residence Hall, 15, H4

13

Undergraduate Residence Hall, 64, A-2

Van Leer Electrical Engineering Building, 85, F-3 Visitor Parking, 42, E-4

w

Wardlaw Center, 47, H-5 Weber Space Science and Technology Building, 84 & 98, F-5 98, 1-5 Wenn Student Center, 104, E-4 Wesley Foundation, 344, G-3 Whiteheed Memorial Infirmary, 82, F-3 Woodruff Residence Halts/Dining Halt, 116, A-2 Woodruff School of Mechanical Engineering, 45, G-4 WREY Tours 20, A-2 WREK Tower, 20, A-2

Zeta Tau Alpha, 338, H-3 Zeta Beta Tau, 330, H-2

PROFILE OF ATLANTA

Metropolitan Area

6,150 square miles 20 counties

111 incorporated cities and towns

Population

1990: 2,960,030
1993 estimated: 3,136,600
Median age: 31.8
Average household after-tax income: \$42,897
26.9 percent of the population 25 years and older have completed four or more years of college

Education

Twenty-seven public school systems operate 592 elementary and middle high schools and 115 high schools with a combined enrollment of approximately 500,000 students

Thirty-six degree granting colleges, universities and seminaries offer more than 350 programs of study to more than 95,700 students

Business and Industry

Home to representative offices for more than 730 of the Fortune 1,000 companies Atlanta added more than 500,000 net new jobs during the 1980s Ranked in the top five every year for *Fortune* Magazine's "Best Cities for Business" Fourth largest convention center in the U.S. Over 1,200 international businesses operate out of Atlanta and 48 countries have representation through consular and trade offices, and foreign chambers of commerce

Communications

Home to award-winning cable stations

Home to BellSouth, the nation's largest communications holding company which provides Atlantans with the world's largest tollfree calling area-3,300 miles

Seven daily newspapers and 31 weekly newspapers

Eight television stations

38 FCC licensed radio stations

31 regional bureaus of national and international broadcast and printing news operations

Transportation

Aviation

Hartsfield Atlanta International Airport, served by 23 passenger carriers (12 domestic and 11 international)

1,700 flights carry over 100,000 passengers daily to more than 180 domestic destinations

Nearly 100 international flights a week to two dozen destinations across the globe

Nine all-cargo and express airlines

Highways

Three major interstate highways (I-75, I-85 and I-20) converge near the central business district and are connected by the perimeter highway I-285

Rail

CSX Transportation and Norfolk Southern each operate 80 freight trains daily

Mass Transportation

MARTA (Metropolitan Atlanta Rapid Transit Authority) includes a 35 mile rail system with 31 stations and 150 bus routes covering more than 1,500 miles

AMTRAK has overnight and daytime service

Greyhound/Trailways and Southeastern Stages have more than 200 buses arriving and departing daily

Research

National Headquarters for the Centers for Disease Control National Headquarters for the American Cancer Society Yerkes Regional Primate Research Center Emory University (medical research)

Γ

PROFILE OF ATLANTA

Research (continued) Georgia Tech Research Institute Advanced Technology Development Center at Georgia Tech Georgia Research Alliance Georgia Biomedical Partnership Institute of Paper Science and Technology

Attractions

Entertainment Martin Luther King Jr. Historic Site Carter Presidential Center Fernbank Museum of Natural History Stone Mountain Memorial Park Six Flags Over Georgia Zoo Atlanta Cyclorama Underground Atlanta The Coca-Cola Pavilion CNN Center The Swan House The Wren's Nest Atlanta History Museum The Arts High Museum of Art Atlanta Symphony Orchestra Alliance Theatre Annual Arts Festival Atlanta Ballet Atlanta Children's Theatre Center for Puppetry Arts Company Kaye (the Southeast's only dance/mime group) Cultural festivals from every corner of the globe National Black Arts Festival (biennial) Sports and Recreation Atlanta Braves-National League Baseball Atlanta Falcons-National Football League Atlanta Hawks-National Basketball Association Atlanta Knights-International Hockey League Peach Bowl-New Years Day NCAA football bowl

Georgia Tech-NCAA Atlantic Coast Conference

Auto racing at Road Atlanta and Atlanta International Speedway

Major professional tennis (AT&T Challenge) and golf (BellSouth Classic) tournaments

Annual steeplechase and hunter-jumper horse show

Lake Lanier and Lake Allatoona

Chattahoochee River

 \Box

Gr

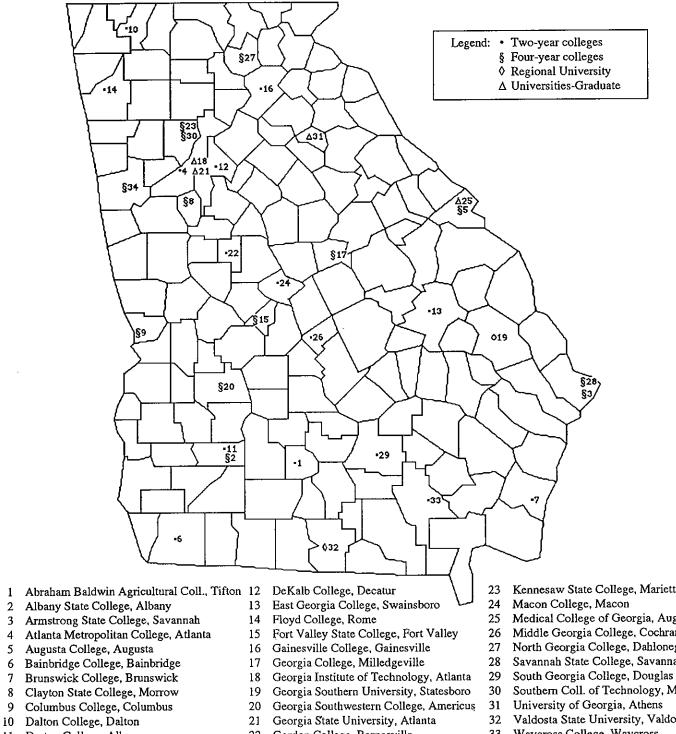
More than 100 public and private golf courses in the metro area

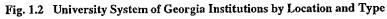
Nearby beaches, mountains, ski resorts, Appalachian Trail, Okeefenokee Wildlife Refuge, and Cohutta Wilderness Area

Source: Atlanta Chamber of Commerce; A Look at Atlanta 1994

UNIVERSITY SYSTEM OF GEORGIA

The University System of Georgia, which began operation in 1932, is among the oldest unified statewide systems of public higher education in the United States and includes all state-operated universities, four-year colleges, and two-year colleges in Georgia. The system, now in its seventh decade of operation, offers programs of instruction, research, and public service designed to benefit the entire population of the state. These programs are conducted through the various institutions and institution-related agencies.





1

- 2
- 3
- 4
- 5
- 6 7
- 8
- 9
- 11 Darton College, Albany

Source: Office of the Board of Regents

22 Gordon College, Barnesville

- Kennesaw State College, Marietta
- Medical College of Georgia, Augusta
- 26 Middle Georgia College, Cochran
- North Georgia College, Dahlonega
- Savannah State College, Savannah
- Southern Coll. of Technology, Marietta
- University of Georgia, Athens
- Valdosta State University, Valdosta
- 33 Waycross College, Waycross
- West Georgia College, Carrollton 34



Γ

٢

[

[

Γ

Ĺ

[

[

ľ

ſ

Γ

Γ

Γ

Γ

Γ

ſ

[

Γ

Ē

[

Ľ

Γ

Γ

Г

BOARD OF REGENTS

The Board of Regents of the University System of Georgia is composed of 16 members appointed by the Governor and confirmed by the Senate for seven-year terms. One member is appointed from each of the 11 congressional districts, and five are appointed from the stateat-large. The Board of Regents exercises broad jurisdiction over all institutions of the University System of Georgia and establishes policies and procedures under which they operate. The Board receives all state appropriations for the University System and allocates these appropriations to the institutions and institution-related agencies. While the Board engages in both policy-making and administrative functions, each unit of the System has a high degree of academic and administrative autonomy.

The Chancellor of the University System, the chief administrative officer of the System, is appointed by the Board as its chief executive officer and serves at the Board's request. The chancellor has broad discretionary power for executing the resolutions, policies and rules, and regulations adopted by the Board for the operation of the University System.

The System currently includes 34 institutions: four universities, two regional universities, 13 four-year colleges, and 15 two-year colleges. These institutions are both individually distinctive and interrelated. They are geographically dispersed so that approximately 96 percent of the people in Georgia reside within 35 miles of at least one university or college.

 Table 1.1
 Staff of the Board of Regents

[]

Π

 \Box

 \Box

 \Box

 \Box

 \square

 \Box

Π

 \Box

Π

 \square

 \Box

 \Box

 \Box

 \square

 \Box

Staff Member	Title
Stephen R. Portch	Chancellor
Art Dunning	Acting Executive Vice Chancellor
Elizabeth E. Neely	Executive Secretary
Joan Elifson	Acting Vice Chancellor-Academic Affairs
Thomas E. Daniel	Vice Chancellor-External Affairs
Douglas H. Rewerts	Vice Chancellor–Facilities
James Cofer	Vice Chancellor-Fiscal Affairs
James B. Mathews	Vice Chancellor–Information Technology
Haskin R. Pounds	Vice Chancellor-Research and Planning
Vacant	Vice Chancellor-Services and Minority Affairs
Barry A. Fullerton	Vice Chancellor-Student Services
David M. Morgan	Assistant Vice Chancellor-Academic Affairs
Joseph H. Silver	Assistant Vice Chancellor-Academic Affairs
Vacant	Assistant Vice Chancellor-Affirmative Action
L. Gillis MacKinnon	Assistant Vice Chancellor–Facilities
Lynn Warren	Assistant Vice Chancellor-Facilities
T . Don Davis	Assistant Vice Chancellor-Fiscal Affairs/Personnel
Levy Youmans	Assistant Vice Chancellor-Fiscal Affairs/Accounting Systems and Procedures
Roger Mosshart	Assistant Vice Chancellor-Fiscal Affairs/Budgets
Cathie Mayes Hudson	Assistant Vice Chancellor–Planning
Joseph J. Szutz	Assistant Vice Chancellor-Planning
Kay Miller	Assistant to the Chancellor-Public Relations and Information Services

Table 1.2	Members and	Terms	of Appointme	ent of the	Board	of Regents
-----------	-------------	-------	--------------	------------	-------	------------

Regent	Term	District
John H. Anderson, Jr.	(1990-1997)	State at Large
Joel H. Cowan	(1990-1995)	State at Large
Suzanne G. Elson	(1993-1999)	State at Large
Donald M. Leebern, Jr., Chairman	(1991-1998)	State at Large
Charles H. Jones	(1995-2002)	State at Large
S. William Clark, Jr., M.D.	(1992-1999)	First
Elsie P. Hand	(1993-1997)	Second
William B. Turner	(1993-2000)	Third
Dwight H. Evans	(1993-2000)	Fourth
Elridge W. McMillan	(1989-1996)	Fifth
Kenneth W. Cannestra	(1994-2001)	Sixth
Edgar L. Rhodes	(1992-1999)	Seventh
John Howard Clark	(1989-1996)	Eighth
Edgar L. Jenkins	(1994-2001)	Ninth
Thomas F. Allgood, Sr.	(1993-2000)	Tenth
Juanita Powell Baranco, Vice Chairman	(1991-1998)	Eleventh

Source: Office of the Board of Regents

G

HIGHLIGHTS OF TECH HISTORY

Table 1.3 Selected Events from Georgia Tech's History

Table	1.3 Selected Events from Georgia Tech's History
Year	Event
1885 1886 1887 1888	On October 13, the Georgia Legislature passes a bill appropriating \$65,000 to found a technical school. Atlanta is chosen as the location for the Georgia School of Technology. Developer Richard Peters donates four acres of land known as Peters Park to the new school. The Academic Building (in use today as the Administration Building) is completed. Georgia Tech opens for classes on October 8, with the School of Mechanical Engineering and departments of Chemistry, Mathematics, and English. By January 1889, 129 students register to work toward the only degree offered, the Bachelor of Science in Mechanical Engineering.
1890 1892 1896 1899	Tech graduates its first two students. Tech fields its first football team. The Schools of Civil Engineering and Electrical Engineering are established. The A. French Textile School is established.
1901 1903 1904 1906 1907 1908	The School of Chemical Engineering is established. The Athletic Association is organized. John Heisman becomes the school's first full-time football coach. The Department of Modern Languages is established. The School of Chemistry is established. Andrew Carnegie donates \$20,000 to build a library. The Carnegie Library opens. Tech's Night School opens. Fulton County grants an organizational charter to the Georgia Tech Alumni Association. The first edition of the annual, <i>The Blue Print</i> , appears. The Department of Architecture is established.
1910 1911 1912 1913 1916 1917 1918 1919	The first official band is formed. The Technique, the weekly student newspaper, begins publication. The Cooperative Education Department is established to coordinate work-study programs. The School of Commerce, forerunner of the College of Management, is established. The Georgia Tech Student Association is established. The Department of Military Science is established. The Evening School of Commerce admits its first woman student. Tech joins the National Collegiate Athletic Association (NCAA). Senior units of the Coast Artillery and Signal Corps of the Reserve Officer Training Corps (ROTC) are established. The school and alumni launch the Greater Georgia Tech fund-raising campaign. The Legislature authorizes the Engineering Experiment Station.
1920 1921 1923 1924 1925 1926	The national Alumni Association convenes its first meeting. George P. Burdell, Tech's long-lived mythical student, begins "attending" class. Tech becomes a charter member of the Southern Intercollegiate Conference. The <i>Georgia Tech Alumnus</i> magazine begins publication. The Alumni Association begins an alumni placement service. Tech is elected to the Southern Association of Colleges and Universities. The School of Ceramics is established. Tech receives an FCC license to operate radio station WGST. Tech awards its first Master of Science degrees. Tech establishes a Naval ROTC unit. The Department of Naval Science is established.
1930 1931 1932 1934 1937 1939	The Daniel Guggenheim School of Aeronautics is established. The Georgia Legislature creates the University System of Georgia. The Board of Regents of the University System assumes control of all state public schools, including Tech. The Georgia Tech Alumni Foundation holds its first meeting. The Department of Management is established. The Engineering Experiment Station begins engineering research projects. The Industrial Development Council (forerunner of the Georgia Tech Research Corporation) is created to be the contractual agency for the Engineering Experiment Station. The School of Physics is established.
1942 1945 1946 1948	The Department of Physical Education and Recreation is established. Tech becomes the first institution to provide low-cost married housing to GI Bill students. The School of Industrial and Systems Engineering is established. Tech adopts the quarter system. The Board of Regents authorizes Tech to change its name to the Georgia Institute of Technology. Southern Technical Institute opens

1948 The Board of Regents authorizes Tech to change its name to the Georgia Institute of Technology. Southern Technical Institute opens as a branch of Tech. The Department of Architecture becomes the School of Architecture; the Department of Management becomes the School of Industrial Management; the School of Social Sciences is established.

Source: Office of the Vice President for External Affairs



Ľ

[

[

Ľ

[

[

ſ

[

Ę

[

[

Γ

[

Ľ

Ľ

[

[

Γ

C

Ľ

Е

Ľ

Γ

Ľ

Ľ

Ľ

[

Γ

Γ

Ľ

Ľ

Γ

HIGHLIGHTS OF TECH HISTORY

Year	Event
1949	The YMCA-sponsored, student-maintained World Student Fund is created to support a foreign student program.
1950	
1952	The School of Mathematics is established. The Board of Regents votes to make Tech coeducational. The first two women student enroll in the fall quarter.
954	
1955	
	Tech's first two women graduates receive their degrees.
1957 1959	The Georgia Legislature grants Tech \$2.5 million for a nuclear reactor. The School of Engineering Science and Mechanics and the School of Psychology are established.
1960	The School of Applied Biology is established.
1961	Tech is the first major state university in the Deep South to desegregate without a court order. The new Southern Tech campus i Marietta is opened.
1962	The School of Nuclear Engineering is established.
.963	The School of Information and Computer Science is established. Tech is the first institution in the United States to offer the master degree in information science. The Water Resources Center is created. Renamed the Environmental Resources Center in 1970 it now functions as the Water Resources Research Institute of Georgia.
964	
1965 1969	Compulsory ROTC ends. The School of Industrial Management becomes the College of Management. The Bioengineering Center is established i
909	conjunction with Emory University.
970	
975	The name of the General College is changed to the College of Sciences and Liberal Studies (COSALS), and the School of Architecture becomes the College of Architecture. The Georgia Legislature designates the Engineering Experiment Station as the Georgia Productivity Center. Tech joins the Metro-6 athletic conference.
977	The Center of Radiological Research is formed to coordinate research in health physics.
978 070	Georgia Tech joins the Atlantic Coast Conference (ACC). The Georgia Mining Resources Institute, linked to the U.S. Bureau of Mines, is formed. The Fracture and Fatigue Research Laboratory is established. The Computational Mechanics Center is established.
<i>.) ()</i>	
980	Southern Tech becomes an independent four-year college of engineering technology. The Center for Rehabilitation Technolog is formed. The Higher Education Management Institute study is established.
981	The Advanced Technology Development Center, the Technology Policy and Assessment Center, and the Microelectronic Research Center are established.
	The Materials Handling Research Center, Center for Architecture Conservation, Center for Excellence in Rotary Wing Aircraft and Communication Research Center are established.
983 984	The Research Center for Biotechnology is established. The Long Range Plan is begun. The Engineering Experiment Station changes its name to the Georgia Tech Research Institute. Georgia Tech's contract corporation changes its name from the Georgia Tech Research Institute to the Georgia Tech Research Corporation. The Graduate Cooperative
985	Program is formed to include graduate students in Tech's work-study program. The School of Ceramic Engineering incorporates the metallurgy program to form the School of Materials Engineering. The Georgi Legislature authorizes \$15 million to fund the Center for Excellence in Microelectronics. The Centennial Campaign begins.
986	The Center for the Enhancement of Teaching and Learning and the College of Architecture Construction Research Center are established.
987	The Georgia Tech/Emory University Biomedical Technology Research Center is established. The School of Engineering Science and Mechanics is incorporated into the School of Civil Engineering.
	Dr. John P. Crecine, Tech's ninth president, proposes a restructuring of Tech to meet the technological needs of the 21st century
989	The proposal for academic restructuring wins approval in a poll of both the academic faculty and the general faculty and receive the unanimous support of the Board of Regents of the University System of Georgia. Establishment of the College of Computing and the Ivan Allen College of Management, Policy, and International Affairs.
990	The Georgia Tech men's basketball team wins the ACC Championship and goes to the NCAA Final Four. Atlanta's "High-Tech Southern Hospitality" wide-screen presentation, developed by the Georgia Tech Multimedia Laboratory, helps the city attract the 1996 Olympic Games. Georgia Tech is selected as the Olympic Village site. The Georgia Tech football team is named 1990 National Champions by the UPI Coaches Poll after winning the ACC Championship and the Citrus Bowl.
-	Office of the Vice President for External Affairs
Û	INTRODUCTION Page 1

HIGHLIGHTS OF TECH HISTORY

Guant

Table 1.3 Selected Events from Georgia Tech's History - Continued

rear	Event
1991	Despite economic hard times, Tech achieves an all-time high in fund-raising. Ground is broken for the Student Success Center,
	which along with the T.E.C.H. Expo mobile recruitment facility, inaugurates a new concept in student services and recruitment.
	Tech's first foreign campus, GT Lorraine, in Metz, France, is opened. The Fuller E. Callaway, Jr. Manufacturing Research Center
	is opened, setting the hallmark for corporate research cooperation with Tech.

1992 Tech hosts the only vice presidential candidates debate held in election year '92, then later hosts the 6th Annual Report of the former Secretaries of Defense. Bill Lewis is named head football coach as the Yellow Jackets celebrate their 100th anniversary. Tech establishes the first University Center of Excellence for Photovoltaic Research and Education.

1993 The Georgia Institute of Technology lands U.S. Swim, Inc. National Development Center. Tech is listed as the nation's ninth best graduate engineering program by U.S. News and World Report and ranked number two by practicing engineers. Tech's bioengineering program (in collaboration with the Emory University School of Medicine) wins \$3 million grant from the Whitaker Foundation. Three Ivan Allen faculty earn National Endowment for the Humanities fellowships (only ones awarded in Georgia).

1994 Dr. John P. Crecine resigns as president. Dr. G. Wayne Clough takes office as Tech's tenth president. Dr. Clough is Tech's first president who is also an alumnus, B.S. in CE '64, M.S. in CE '65. The Packaging Research Center is established with a National Science Foundation grant. Ground is broken for construction of five residence halls in anticipation of the 1996 Olympic Games. Construction of the Olympic Natatorium Complex begins. The Complex will be used as the swimming venue for the 1996 Olympic and Paralympic Games. A 1994 U.S. News and World Report survey ranks Tech's Graduate School of Engineering 10th in the nation. In the U.S. News and World Report reputational survey, Georgia Tech ranks 1st in Industrial/Manufacturing Engineering and 5th in Aerospace Engineering by engineering-school deans. The Gourman Report ranks Tech's Industrial Design program in the College of Architecture 1st in the nation. George O'Leary is named as the new head football coach. Construction begins on the Manufacturing Related Disciplines Complex.



ACCREDITATION

Table 1.4 Accreditation Information

Professional Accreditation	Institutional Accreditation
reconstruction and a design of the second se	Institutional Accreditation

College of Architecture

In the College of Architecture, the program leading to the Bachelor of Science in Industrial Design has been reviewed and recognized by the Industrial Designers Society of America. The National Architectural Accrediting Board has accredited the curriculum leading to the Master of Architecture. The Master of City Planning degree program has been accredited by the Planning Accreditation Board.

College of Computing

The program leading to the Bachelor of Science in Computer Science is accredited by the Computing Sciences Accreditation Board.

College of Engineering

The Accreditation Board for Engineering and Technology has accredited the four-year engineering curricula leading to bachelor's degrees in the following fields: aerospace engineering; ceramic engineering; computer and electrical engineering; engineering science and mechanics; industrial engineering; materials engineering; mechanical engineering; nuclear engineering; and textile engineering; and to a graduate program leading to a master's degree in the field of environmental engineering.

College of Sciences

The American Chemical Society has certified the curriculum leading to the bachelor's degree in chemistry. The Human Factors Society has accredited the Engineering Psychology Graduate Program.

Ivan Allen College of Management. Policy, and International Affairs

In the School of Management, all of the degree programs subject to the review of the American Assembly of Collegiate Schools of Business have been accredited by that organization. These programs include Bachelor of Science in Management, Bachelor of Science in Management Science, and Master of Science in Management. Georgia Tech is accredited by the Southern Association of Colleges and Schools (SACS). A self-study was conducted, and reaffirmation was awarded in 1984. A SACS Reaffirmation Committee visited the campus on May 2-5, 1994.

Gr

PRESIDENTS OF GEORGIA TECH

Issac S. Hopkins 1888-1896

Lyman Hall 1896-1905

Kenneth G. Matheson 1906-1922

Marion L. Brittain 1922-1944

Colonel Blake R. Van Leer 1944-1956

Paul Weber Acting President 1956-1957

Edwin D. Harrison 1957-1969

Vernon Crawford Acting President 1969

Arthur G. Hansen 1969-1971

James E. Boyd Acting President 1971-1972

Joseph M. Pettit 1972-1986


Henry C. Bourne, Jr. Acting President 1986-1987

John Patrick Crecine 1987-1994

Michael E. Thomas Acting President 1994

G. Wayne Clough 1994-Present

Source: Office of the President



Ľ

ſ

Γ

Γ

Γ

ſ

Γ

Ľ

[

Ľ

[

In September, 1994, Dr. G. Wayne Clough became the tenth President of the Georgia Institute of Technology and the first alumnus to serve as president. Dr. Clough received his B.S. and M.S. in Civil Engineering from Georgia Tech in 1964 and 1965, respectively. He received his Ph.D. in 1969 from the University of California, Berkeley.

Dr. Clough has been a member of the faculty at Duke University, Stanford University, Virginia Tech, and the University of Washington. He was head of the Department of Civil Engineering at Virginia Tech from 1983-1990. Beginning in 1990, he served as Dean of Virginia Tech's College of Engineering, a position he held for three years. In 1993, Dr. Clough became the Provost and Vice President for Academic Affairs at the University of Washington, a position he held until he returned to his alma mater.

Dr. Clough's research interests lie in geotechnical engineering, including studies of earthquakes, numerical analysis, soil-structure interaction, in-situ testing, and underground openings. He has consulted with more than 70 firms and government agencies. Dr. Clough has published over 120 papers and reports and six book chapters and is the author of several widely used computer codes for geotechnical engineering.

Dr. Clough has received many awards and honors for his teaching and research. They include the 1994 Karl Terzaghi Lecture from the American Society of Civil Engineers and the 1986 George Westinghouse Award from the American Society of Engineering Education. He has seven additional national awards from the American Society of Civil Engineers including their oldest and most prestigious award, the Norman Medal. He was elected to the National Academy of Engineering in 1990.



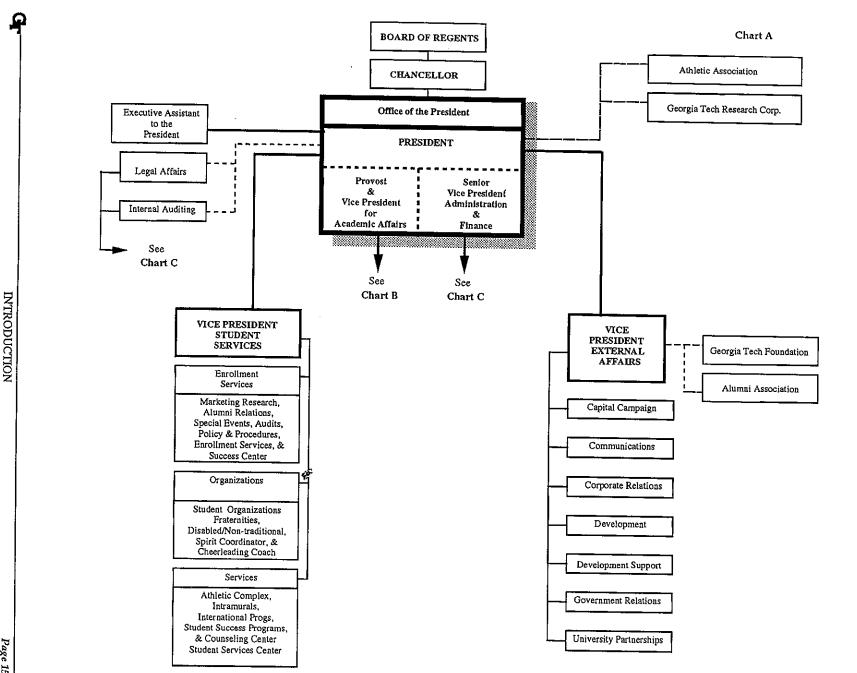
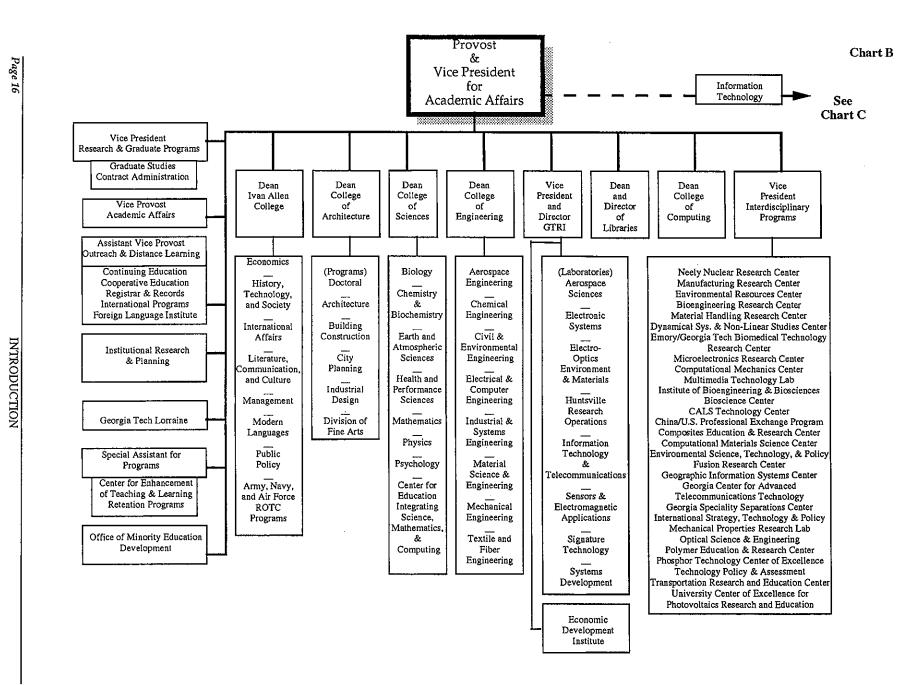
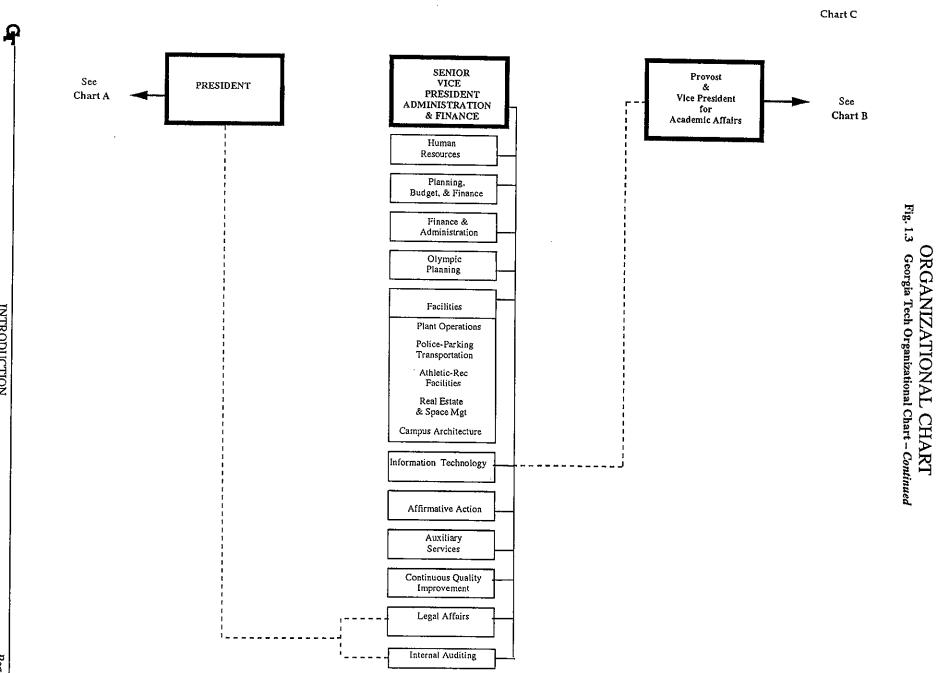


Fig. 1.3



[]] \square \Box \square \square \Box



Name	Area
	Office of the President
C. Werne Claugh	President
G. Wayne Clough Daniel S. Papp	Executive Assistant to the President
Homer C. Rice	Director of Athletics
Ronald M. Bell	Vice President and General Manager, Georgia Tech Research Corporation
Konald III. Doll	Provost & Vice President for Academic Affairs
Michael E. Thomas	Provost & Vice President for Academic Affairs
Demetrius T. Paris	Vice President for Research and Graduate Programs
Helen E. Grenga	Associate Vice President for Graduate Studies and Research
Maureen Kilroy	Director, Graduate Academic and Enrollment Services
Keith Oden	Director, Graduate Co-op and Fellowship Programs
J. W. Dees	Associate Vice President for Research and Director, Office of Contract Administration
G. Duane Hutchison	Associate Director, Office of Contract Administration
Catherine Ross	Vice Provost for Academic Affairs
W. Denney Freeston, Jr.	Interim Assistant Vice Provost, Outreach & Distance Learning
Joseph S. Boland	Associate Director, Video Based Instruction
Billie Ann Rice	Associate Director, Distance Learning
Charles Windish	Director, The Language Institute
Thomas M. Akins	Director, Cooperative Education
Frank E. Roper, Jr.	Registrar
William F. Leslie	Associate Registrar
Annette Satterfield	Associate Registrar
M. Jo McIver	Director, Registration and Records
William Sangster	Director, International Programs
Deborah S. Bell	Interim Director, Institutional Research and Planning
Hans Puttgen	Director, Georgia Tech Lorraine
David J. McGill	Special Assistant for Programs and Director, Center for the Enhancement of Teaching and Learnin
Gavin Samms	Director, Office of Minority Educational Development
	Senior Vice President/Administration & Finance
Robert K. Thompson	Senior Vice President, Administration and Finance
Jerry A. Dark	Associate Vice President, Human Resources
Russ Cappello	Director, Employee Relations
Cecil Duvall	Director, Human Resource Information Services
Jean Fuller	Director, Employee Services
Deborah Wilson	Director, Human Resource Development
C. Evan Crosby	Associate Vice President, Planning, Budget and Finance
C. Evan Crosby F. Leigh Winn	Associate Vice President, Planning, Budget and Finance Assistant Director, Budgets
C. Evan Crosby F. Leigh Winn David Welch	Associate Vice President, Planning, Budget and Finance Assistant Director, Budgets Director, Grants and Contracts Accounting
C. Evan Crosby F. Leigh Winn David Welch Michael Brandon	Associate Vice President, Planning, Budget and Finance Assistant Director, Budgets Director, Grants and Contracts Accounting Director, Financial Data Management
C. Evan Crosby F. Leigh Winn David Welch Michael Brandon Kelly Kenion	Associate Vice President, Planning, Budget and Finance Assistant Director, Budgets Director, Grants and Contracts Accounting Director, Financial Data Management Manager, Financial Data Technology
C. Evan Crosby F. Leigh Winn David Welch Michael Brandon Kelly Kenion Margaret Kee	Associate Vice President, Planning, Budget and Finance Assistant Director, Budgets Director, Grants and Contracts Accounting Director, Financial Data Management Manager, Financial Data Technology Manager, Financial Planning
C. Evan Crosby F. Leigh Winn David Welch Michael Brandon Kelly Kenion Margaret Kee Ernest G. Murphrey	Associate Vice President, Planning, Budget and Finance Assistant Director, Budgets Director, Grants and Contracts Accounting Director, Financial Data Management Manager, Financial Data Technology Manager, Financial Planning Associate Vice President, Finance and Administration
C. Evan Crosby F. Leigh Winn David Welch Michael Brandon Kelly Kenion Margaret Kee Ernest G. Murphrey Henry Spinks	Associate Vice President, Planning, Budget and Finance Assistant Director, Budgets Director, Grants and Contracts Accounting Director, Financial Data Management Manager, Financial Data Technology Manager, Financial Planning Associate Vice President, Finance and Administration Controller
C. Evan Crosby F. Leigh Winn David Welch Michael Brandon Kelly Kenion Margaret Kee Ernest G. Murphrey Henry Spinks Bruce Spratt	Associate Vice President, Planning, Budget and Finance Assistant Director, Budgets Director, Grants and Contracts Accounting Director, Financial Data Management Manager, Financial Data Technology Manager, Financial Planning Associate Vice President, Finance and Administration Controller Manager, General Accounting
C. Evan Crosby F. Leigh Winn David Welch Michael Brandon Kelly Kenion Margaret Kee Ernest G. Murphrey Henry Spinks Bruce Spratt Susan Nichols	Associate Vice President, Planning, Budget and Finance Assistant Director, Budgets Director, Grants and Contracts Accounting Director, Financial Data Management Manager, Financial Data Technology Manager, Financial Planning Associate Vice President, Finance and Administration Controller Manager, General Accounting Bursar
C. Evan Crosby F. Leigh Winn David Welch Michael Brandon Kelly Kenion Margaret Kee Ernest G. Murphrey Henry Spinks Bruce Spratt Susan Nichols Patricia Brook	Associate Vice President, Planning, Budget and Finance Assistant Director, Budgets Director, Grants and Contracts Accounting Director, Financial Data Management Manager, Financial Data Technology Manager, Financial Planning Associate Vice President, Finance and Administration Controller Manager, General Accounting Bursar Manager, Payroll
C. Evan Crosby F. Leigh Winn David Welch Michael Brandon Kelly Kenion Margaret Kee Ernest G. Murphrey Henry Spinks Bruce Spratt Susan Nichols Patricia Brook Rebecca Harreli	Associate Vice President, Planning, Budget and Finance Assistant Director, Budgets Director, Grants and Contracts Accounting Director, Financial Data Management Manager, Financial Data Technology Manager, Financial Planning Associate Vice President, Finance and Administration Controller Manager, General Accounting Bursar Manager, Payroll Manager, Accounts Payable
C. Evan Crosby F. Leigh Winn David Welch Michael Brandon Kelly Kenion Margaret Kee Ernest G. Murphrey Henry Spinks Bruce Spratt Susan Nichols Patricia Brook Rebecca Harrell Faye Rainwater	Associate Vice President, Planning, Budget and Finance Assistant Director, Budgets Director, Grants and Contracts Accounting Director, Financial Data Management Manager, Financial Data Technology Manager, Financial Planning Associate Vice President, Finance and Administration Controller Manager, General Accounting Bursar Manager, Payroll Manager, Accounts Payable Manager, Capital Assets Accounting
C. Evan Crosby F. Leigh Winn David Welch Michael Brandon Kelly Kenion Margaret Kee Ernest G. Murphrey Henry Spinks Bruce Spratt Susan Nichols Patricia Brook Rebecca Harrell Faye Rainwater Delores Gaddis	Associate Vice President, Planning, Budget and Finance Assistant Director, Budgets Director, Grants and Contracts Accounting Director, Financial Data Management Manager, Financial Data Technology Manager, Financial Planning Associate Vice President, Finance and Administration Controller Manager, General Accounting Bursar Manager, Payroll Manager, Accounts Payable Manager, Capital Assets Accounting Director, Purchasing
C. Evan Crosby F. Leigh Winn David Welch Michael Brandon Kelly Kenion Margaret Kee Ernest G. Murphrey Henry Spinks Bruce Spratt Susan Nichols Patricia Brook Rebecca Harrell Faye Rainwater Delores Gaddis Winston Barron	Associate Vice President, Planning, Budget and Finance Assistant Director, Budgets Director, Grants and Contracts Accounting Director, Financial Data Management Manager, Financial Data Technology Manager, Financial Planning Associate Vice President, Finance and Administration Controller Manager, General Accounting Bursar Manager, Payroll Manager, Accounts Payable Manager, Capital Assets Accounting Director, Purchasing Manager, Central Supply
C. Evan Crosby F. Leigh Winn David Welch Michael Brandon Kelly Kenion Margaret Kee Ernest G. Murphrey Henry Spinks Bruce Spratt Susan Nichols Patricia Brook Rebecca Harrell Faye Rainwater Delores Gaddis Winston Barron Vacant	Associate Vice President, Planning, Budget and Finance Assistant Director, Budgets Director, Grants and Contracts Accounting Director, Financial Data Management Manager, Financial Data Technology Manager, Financial Planning Associate Vice President, Finance and Administration Controller Manager, General Accounting Bursar Manager, Payroll Manager, Accounts Payable Manager, Capital Assets Accounting Director, Purchasing Manager, Central Supply Associate Vice President, Auxiliary Services
C. Evan Crosby F. Leigh Winn David Welch Michael Brandon Kelly Kenion Margaret Kee Ernest G. Murphrey Henry Spinks Bruce Spratt Susan Nichols Patricia Brook Rebecca Harrell Faye Rainwater Delores Gaddis Winston Barron Vacant James W. Ray	 Associate Vice President, Planning, Budget and Finance Assistant Director, Budgets Director, Grants and Contracts Accounting Director, Financial Data Management Manager, Financial Data Technology Manager, Financial Planning Associate Vice President, Finance and Administration Controller Manager, General Accounting Bursar Manager, Payroll Manager, Capital Assets Accounting Director, Purchasing Manager, Central Supply Associate Vice President, Auxiliary Services Vice President, Olympic Planning/ Associate Vice President, Facilities
C. Evan Crosby F. Leigh Winn David Welch Michael Brandon Kelly Kenion Margaret Kee Ernest G. Murphrey Henry Spinks Bruce Spratt Susan Nichols Patricia Brook Rebecca Harrell Faye Rainwater Delores Gaddis Winston Barron Vacant James W. Ray Bill Miller	 Associate Vice President, Planning, Budget and Finance Assistant Director, Budgets Director, Grants and Contracts Accounting Director, Financial Data Management Manager, Financial Data Technology Manager, Financial Planning Associate Vice President, Finance and Administration Controller Manager, General Accounting Bursar Manager, Capital Assets Accounting Director, Purchasing Manager, Central Supply Associate Vice President, Auxiliary Services Vice President, Olympic Planning/ Associate Vice President, Facilities Director, Olympic Planning
C. Evan Crosby F. Leigh Winn David Welch Michael Brandon Kelly Kenion Margaret Kee Ernest G. Murphrey Henry Spinks Bruce Spratt Susan Nichols Patricia Brook Rebecca Harrell Faye Rainwater Delores Gaddis Winston Barron Vacant James W. Ray Bill Miller Jon Fraker	 Associate Vice President, Planning, Budget and Finance Assistant Director, Budgets Director, Grants and Contracts Accounting Director, Financial Data Management Manager, Financial Data Technology Manager, Financial Planning Associate Vice President, Finance and Administration Controller Manager, General Accounting Bursar Manager, Payroll Manager, Capital Assets Accounting Director, Purchasing Manager, Central Supply Associate Vice President, Auxiliary Services Vice President, Olympic Planning/ Associate Vice President, Facilities Director, Plant Operations
C. Evan Crosby F. Leigh Winn David Welch Michael Brandon Kelly Kenion Margaret Kee Ernest G. Murphrey Henry Spinks Bruce Spratt Susan Nichols Patricia Brook Rebecca Harrell Faye Rainwater Delores Gaddis Winston Barron Vacant James W. Ray Bill Miller Jon Fraker Jack Vickery	 Associate Vice President, Planning, Budget and Finance Assistant Director, Budgets Director, Grants and Contracts Accounting Director, Financial Data Management Manager, Financial Data Technology Manager, Financial Planning Associate Vice President, Finance and Administration Controller Manager, General Accounting Bursar Manager, Accounts Payable Manager, Capital Assets Accounting Director, Purchasing Manager, Central Supply Associate Vice President, Auxiliary Services Vice President, Olympic Planning/Associate Vice President, Facilities Director, Plant Operations Chief of Police, Parking and Transportation
C. Evan Crosby F. Leigh Winn David Welch Michael Brandon Kelly Kenion Margaret Kee Ernest G. Murphrey Henry Spinks Bruce Spratt Susan Nichols Patricia Brook Rebecca Harrell Faye Rainwater Delores Gaddis Winston Barron Vacant James W. Ray Bill Miller Jon Fraker	 Associate Vice President, Planning, Budget and Finance Assistant Director, Budgets Director, Grants and Contracts Accounting Director, Financial Data Management Manager, Financial Data Technology Manager, Financial Planning Associate Vice President, Finance and Administration Controller Manager, General Accounting Bursar Manager, Payroll Manager, Capital Assets Accounting Director, Purchasing Manager, Central Supply Associate Vice President, Auxiliary Services Vice President, Olympic Planning/ Associate Vice President, Facilities Director, Plant Operations

Γ

Table 1.5 Senior Administrators-Continued

Senior Vice President/Administration & Finance -Continued

Bradley Satterfield Gordon D. Wishon Gary G. Watson M. Dianne Newman Ed Coleman Linda Cabot Jim Consuegra Art Vandenberg **Ray Spalding** Ron Hutchins Phil Mathis John Mullin **Dewey Baxter** Annette Cummings H.T. Marshall Randy Nordin Hal Irvin

Director, Campus Architecture Executive Director, Information Technology Associate Executive Director Director, Administrative Services Director, Client Services Associate Director, Client Services Associate Director, Client Services Director, Information Systems and Service Director, Internal Services Director, Network Services Associate Director, Network Services Director, Planning and Programs Director, Technical Services Director, Affirmative Action Director, Internal Auditing Chief Legal Advisor Director, Continuous Quality Improvement

Vice President/Student Services

Roger E. Wehrle Carole E. Moore Vacant Barbara Hall Jerry McTier Paul Hurst William Pouncey Deborah Smith William S. Barnes Irma Rodriguez Katy Landers Darrell Landy Barbara Rose **Rich Steele Butch Stanphill** W. Miller Templeton **Russ** Terwilliger

James M. Langley John B. Carter, Jr. Ronald C. Harding Patrick J. McKenna Robert S. Hawkins Thomas K. Hamall Andrew J. Harris Amelia Gambino

Robert G. Hawkins Gregory H. Nobles William A. Schaffer Robert C. McMath, Jr. Linda P. Brady Kenneth J. Knoespel Arthur Kraft

Interim Vice President Assistant Vice President Associate Vice President Associate Vice President, Enrollment Services Director, Financial Aid Director, Special Programs Director, Audits, Policy & Procedures Director, Admissions Assistant to the Vice President, Student Organizations Special Assistant to the Vice President, Human Resources Director, Disabled/Non-traditional Student Services Spirit Coordinator and Cheerleading Coach Director, Student Advisement Director, Student Services Center Director, Student Athletic Complex and Intramurals Director, International Student Programs Director, Counseling Center

Vice President/External Affairs

Vice President Vice President and Executive Director of the Georgia Tech Alumni Association Associate Vice President, Development Assistant Vice President, External Affairs/Secretary, Georgia Tech Foundation Executive Director, Development & Corporate Relations Director, University Partnerships Director, Government Relations Acting Director, Communications

Ivan Allen College

Dean Associate Dean Acting Director, School of Economics Director, School of History, Technology, and Society Director, School of International Affairs Director, School of Literature, Communication, and Culture Dean, School of Management

Table 1.5 Senior Administrators - Continued

Dean

Ivan Allen College - Continued

Andrew J. Cooper III Heidi M. Rockwood Barry Bozeman Lt. Col. Jeffrey A. Kern Capt. William A. Rogers Col. William P. Cobb

Assistant Dean Head, Department of Modern Languages Director, School of Public Policy Head, Department of Military Science Head, Department of Naval Science Head, Department of Aerospace Studies

College of Architecture

Thomas D. Galloway Thomas N. Debo Jean D. Wineman John A. Kelly Garvin T. Dreger Steven P. French William C. Bullock Vacant

Associate Dean, Academic and Student Affairs Director, Doctoral Program Interim Director, Architecture Programs Director, Building Construction Program Director, City Planning Program Director, Industrial Design Program Director, Division of Fine Arts Head, Department of Music

College of Sciences

Dean
Associate Dean
Associate Dean
Acting Director, School of Biology
Director, School of Chemistry and Biochemistry
Director, School of Earth and Atmospheric Sciences
Head, Department of Health and Performance Sciences
Director, School of Mathematics
Acting Director, School of Physics
Acting Director, School of Psychology
Director, Center for Education Integrating Science, Mathematics, and Computing

College of Engineering

Dean
Associate Dean
Associate Dean
Associate Dean
Assistant Dean
Assistant Dean
Director, School of Aerospace Engineering
Director, School of Chemical Engineering
Interim Director, School of Civil & Environmental Engineering
Director, School of Electrical and Computer Engineering
Director, School of Industrial and Systems Engineering
Director, School of Materials Science and Engineering
Director, School of Mechanical Engineering
Director, School of Textile and Fiber Engineering

Georgia Tech Research Institute

Vice President and Director
Director, Research Operations
Director, Research Support and Finance
Director, Enterprise Strategy
Director, Aerospace Sciences Laboratory
Director, Electronic Systems Laboratory

James G. Johnson

Gary B. Schuster Anderson D. Smith E. Kent Barefield Roger M. Wartell Laren M. Tolbert Philip N. Froelich James A. Reedy Shui-Nee Chow Henry S. Valk Gregory M. Corso Robert A. Pierotti

John A. White J. Narl Davidson Jack R. Lohmann Carolyn W. Meyers Lytia R. Howard Jane G. Weyant Robert G. Loewy Ronald W. Rousseau Michael D. Meyer Roger P. Webb John J. Jarvis Ashok Saxena Ward O. Winer Fred L. Cook

Richard H. Truly Edward K. Reedy Charles E. Brown Gerald W. Smith Robert A. Cassanova Larry D. Holland

ŗ

Ľ

Ľ

Ľ

Ľ

Γ

Ľ

[

ſ

Γ

Ľ

Γ

Γ

Ľ

Ľ

Γ

Ĺ

[

Ľ

E

Ľ

Γ

Γ

_

	Georgia Tech Research Institute - Continued
Donald W. Wilmot	Interim Director, Electro-Optics, Environment and Materials Laboratory
Richard P. Stanley	Director, Huntsville Research Operations
Randolph M. Case	Director, Information Technology and Telecommunications Laboratory
Robert N. Trebits	Director, Sensors and Electromagnetics Applications Laboratory
John G. Meadors	Director, Signature Technology Laboratory
Joe K. Parks	Director, Systems Development Laboratory
	Economic Development Institute
Wayne Hodges	Director, Economic Development Institute
Charles Estes	Group Director, Industrial Outreach
Ned Ellington	Group Director, Management Services
Dwight Holter	Group Director, New Enterprise Development
Rick Duke	Group Director, Economic Development
	Libraries
Miriam A. Drake	Dean and Director
Julia Zimmerman	Associate Director
	College of Computing
Peter A. Freeman	Dean
Richard J. LeBlanc	Associate Dean
	Interdisciplinary Programs
Gary Poehlein	Vice President
Ratib Karam	Director, Neely Nuclear Research Center
Steven Danyluk	Director, Manufacturing Research Center
Bernd Kahn	Director, Environmental Resources Center
Ajit Yoganathan	Co-Director, Bioengineering Research Center
Jim Toler	Co-Director, Bioengineering Research Center
Jack K. Hale	Director, Center for Dynamical Systems and Nonlinear Studies
Ajit Yoganathan	Director, Emory/Georgia Tech Biomedical Technology Research Center
Richard J. Higgins	Director, Microelectronics Research Center
Satya Atluri	Director, Computational Mechanics Center
Michael J. Sinclair	Director, Multimedia Technology Laboratory
Bob Nerem	Director, Institute for Bioengineering and Biosciences
Roger Wartell	Director, Bioscience Center
Robert E. Fulton	Co-Director, CALS Technology Center
James I. Craig	Co-Director, CALS Technology Center
John Heetderks	Director, China/U.S. Professional Exchange Program
Charles Ueng	Director, Composites Education and Research Center
Uzi Landman	Director, Center for Computational Materials Science
F. M. Saunders	Director, Environmental Science, Technology, and Policy
W. M. Stacey	Director, Fusion Research Center
Michael J. Rowan	Director, Georgraphic Information Systems Center
John Copeland	Director, Georgia Center for Advanced Telecommunications Technology
Charles A. Eckert	Director, Georgia Speciality Separations Center
John E. Endicott	Director, Center for International Strategy, Technology and Policy
David L. McDowell	Director, Mechanical Properties Research Laboratory
William T. Rhodes	Director, Center for Optical Science and Engineering
A. S. Abhiraman	Director, Polymer Education and Research Center
Chris Summers	Director, Phosphor Technology Center for Excellence
Alan Porter	Director, Technology Policy and Assessment Center
Michael D. Meyer	Director, Transportation Research and Education Center
Ajeet Rohatgi	Director, Center of Excellence for Photovoltaics Research and Education

G

DEGREES OFFERED

T L

[

[

[

[

[

Ľ

[

[

[

[

[

Ľ

Ľ

Ľ

Ľ

[

Ľ

Ľ

[

Ľ

Ľ

[

Γ

Γ

Γ

Ľ

Ľ

Γ


[

Γ

Ľ

Bachelor's	Master's	Doctoral
Curricula are offered leading to	Programs of study and research	Programs of study and research
bachelor's degrees in the following	leading to master's degrees are	leading to the doctoral degree
disciplines:	offered in the following areas:	are offered in the following areas:
	College of Architecture	
Architecture	Architecture	Architecture
Building Construction	City Planning	
Industrial Design		
	College of Computing	
Computer Science	Computer Science	Computer Science
	College of Engineering	
Aerospace Engineering	Aerospace Engineering	Aerospace Engineering
Ceramic Engineering	Bioengineering	Algorithms, Combinatorics, and Optimization
Chemical Engineering	Ceramic Engineering	Ceramic Engineering Chemical Engineering
Civil Engineering	Chemical Engineering	Civil Engineering
Computer Engineering Electrical Engineering	Civil Engineering	Electrical Engineering
Engineering Science and Mechanics	Electrical Engineering	Engineering Science and Mechanics
Industrial Engineering	Engineering Science and Mechanics	Environmental Engineering
Materials Engineering	Environmental Engineering Health Physics	Industrial Engineering
Mechanical Engineering	Health Systems	Mechanical Engineering
Nuclear Engineering	Industrial Engineering	Metallurgical Engineering
Polymer and Textile Chemistry	Materials Engineering	Nuclear Engineering and Health Physics
Textile Engineering	Matchais Engineering Mechanical Engineering	Operations Research
Textiles	Metallurgical Engineering	Textile Engineering
	Nuclear Engineering	
	Operations Research	
	Polymers	
	Statistics	
	Textile Chemistry	
	Textile Engineering	
	Textiles	
	Ivan Allen College	······································
Economics	Economics	Economics
History, Technology, and Society	History of Technology	Management
International Affairs	Information, Design, and Technology	History of Technology
Management	Management	
Management Science	Public Policy	
Science, Technology, and Culture	Statistics	
	College of Sciences	
Applied Biology		Algorithms, Combinatorics, and Optimization
Applied Mathematics	Applied Biology	Argoniums, Combinatories, and Optimization Applied Biology
Applied Physics	Applied Mathematics	Biochemistry
Applied Psychology	Applied Physics	Chemistry
Chemistry	Chemistry	Earth and Atmospheric Sciences
Discrete Mathematics	Earth and Atmospheric Sciences	Mathematics
	Physics	Physics
Earth and Atmospheric Sciences		
Earth and Atmospheric Sciences Physics	Psychology Statistics	
—	Psychology Statistics	Psychology

Student Profiles



ſ

[

[

[

Ľ

Ĺ

F

[

Ľ

[

Ľ

[

Γ

[

[

[

Ĺ

Γ

Ľ

Ľ

Γ

Ľ

Ē

Γ

Ľ

[

Γ

[

Ľ

Γ

Ľ

Ľ

Gr

Students

• The Georgia Tech Cumulative Average SAT for Entering Freshman, Fall Quarter 1994:

Ver	Verbal Math		Composite	
М	F	М	F	
554	548	675	633	1,218

• Admissions, Fall Quarter 1994:

	Number Applied	Number Accepted	% of Applied Accepted	Number Enrolled	% of Applied Enrolled	% of Accepted Enrolled
Freshman	7,783	4,611	59%	1,759	23%	38%
Transfer	1,093	491	45%	386	35%	79%
Graduate	4,861	2,169	45%	1,054	22%	49%

• The President's Scholarship Program has 258 students enrolled for the 1994-95 academic year

Students at Georgia Tech represent 100 different countries; 257 undergraduate and 954 graduate

• Fall Quarter 1994 Enrollment by College:

	Undergraduate	
Architecture		521
Computing		528
Engineering		6,107
Ivan Allen		1,028
Sciences		1,028
	Graduate	
Architecture		283
Computing		225
Engineering		2,351
Ivan Allen		320
Sciences		509

 Fall Quarter 1994 Graduate Enrollment by Degree Program (Includes both full- and part-time Ph.D. and M.S. students; does not include special students)

Archit	ecture	Com	outing	Engi	neering	Ivan	Allen	Scie	nces	Т	otal
M.S.	Ph.D.	M.S.	Ph.D.	M.Š.	Ph.D.	M.S.	Ph.D.	M.S.	Ph.D.	M.S.	Ph.D.
245	37	85	134	1,165	1,115	274	33	86	413	1,855	1,732

Degrees Conferred (Summer through Spring Quarters), FY 94

College	Bachelor's	Master's	Ph.D.
Architecture	123	81	6
Computing	70	65	9
Engineering	1,226	721	140
Ivan Allen	347	102	5
Sciences	119	92	42

SCHOLASTIC ADTITUDE TEST SCODES

	Ve	erbal	M	lath	
Year	Male	Female	Male	Female	Composit
	Georgia	Tech Cumulative En	rollment Average	SAT*	· · ·
1993-94	554	548	675	633	1,218
1992-93	558	548	673	634	1,218
1991-92	541	529	660	617	1,187
1990-91	538	529	655	625	1,183
1989-90	536	520	649	607	1,172
1988-89	537	530	649	612	1,175
1987-88	542	534	656	616	1,188
1986-87	535	528	649	610	1,174
1985-86	526	521	634	600	1,151
1984-85	526	513	631	601	1,147
	· · · · ·	National Avera	age SAT*		
1993-94	425	421	501	460	902
1992-93	428	420	502	457	904
1991-92	428	419	499	456	899
1990-91	426	418	497	453	896
1989-90	429	419	499	455	900
1988-89	434	421	500	454	903
1987-88	435	422	498	455	904
1986-87	435	425	500	453	906
1985-86	437	426	501	451	906
1984-85	433	420	495	449	897

* SAT = Scholastic Aptitude Test

•

Gr-

-

ADMISSIONS

	Number Applied	Number Accepted	% of Applied Accepted	Number Enrolled	% of Applied Enrolled	% of Accepted Enrolled
		Year and	College, Fall Quarters	3 1991-1994		
1991						
Architecture	577	263	46%	114	20	43
Computing	237	135	57%	62	26	46
Engineering	4,622	3,041	66%	1,247	27	41
Ivan Allen	618	312	50%	145	23	46
Sciences	916	570	62%	193	21	34
Total	6,970	4,321	62%	1,761	25	41
992						
Architecture	527	193	37%	86	16%	45%
Computing	361	161	45%	72	20%	45%
Engineering	5,456	2,950	54%	1,237	23%	42%
Ivan Allen	694	302	44%	130	19%	43%
Sciences	1043	544	52%	160	15%	29%
Total	8,081	4,150	51%	1,685	21%	41%
993						
Architecture	564	228	40%	93	16%	41%
Computing	378	208	55%	97	26%	47%
Engineering	5,216	3,140	60%	1,244	24%	40%
Ivan Allen	607	293	48%	127	21%	43%
Sciences	1,072	658	61%	192	18%	29%
Total	7,837	4,527	58%	1,753	22%	39%
1994						
Architecture	514	213	41%	74	14%	35%
Computing	473	252	53%	117	25%	46%
Engineering	5,131	3,161	62%	1,194	23%	38%
Ivan Allen	520	256	49%	103	20%	40%
Sciences	1,145	729	64%	271	24%	37%
Total	7,783	4,611	59%	1,759	23%	38%
		Ethn	ic Origin, Fall Quarter	r 1994		
Asian	936	492	53%	184	20%	37%
Black	1,310	405	31%	121	9%	30%
Hispanic	414	208	50%	59	14%	28%
Indian	15	6	40%	3	20%	50%
White	5,108	3,500	69%	1,392	27%	40%
		G	ender, Fall Quarter 19	94		
Male	5,674	3,351	59%	1,280	23%	38%
Female	2,109	1,260	60%	479	23%	38%

Source: Office of Undergraduate Admissions

Gr

ľ

[

Į

Į

ľ

[

Ľ

ľ

Ľ

[

[

[

ſ

[

Ľ

[

[

[

[

[

[

[

[

Ľ

Ľ

Ľ

Ľ

Ľ

Ľ

Γ

Ľ

[

	Number	Number	% of Applied	Number	% of Applied	% of Accepted
	Applied	Accepted	Accepted	Enrolled	Enrolled	Enrolled
		Year and	College, Fall Quarter	s 1991-94		
1991						
Architecture	101	15	15%	11	11%	73%
Computing	47	15	34%	11	23%	
Engineering	593	278	54% 47%			69%
Ivan Allen	154	37	24%	233 30	39%	84%
Sciences	154	80	24% 52%		19%	81% 82%
Total	1,050	426	52% 41%	66	43%	83%
Total	1,050	420	4170	351	33%	82%
1992						
Architecture	71	10	14%	8	11%	80%
Computing	44	17	39%	15	34%	88%
Engineering	618	292	47%	237	38%	81%
Ivan Allen	113	41	36%	34	30%	83%
Sciences	163	89	55%	72	44%	81%
Total	1,009	449	44%	366	36%	82%
1993					•	
Architecture	90	13	14%	9	10%	69%
Computing	61	13	21%	7	12%	54%
Engineering	656	279	43%	219	33%	78%
Ivan Allen	96	24	25%	22	23%	92%
Sciences	184	87	47%	77	42%	89%
Total	1,087	416	38%	334	31%	80%
1994						
Architecture	86	16	19%	12	14%	75%
Computing	72	28	39%	12	26%	68%
Engineering	645	311	48%	242	38%	78%
Ivan Allen	103	30	29%	27	26%	90%
Sciences	187	106	57%	86	46%	81%
Total	1,093	491	45%	386	35%	79%
	****	Ethnic	origin, Fall Quarter	1994	*	
Asian	179	63	35%	46	26%	73%
Black	217	86	40%	67	31%	78%
lispanic	59	20	34%	15	25%	75%
ndian	8	2	25%	2	25%	100%
White	630	320	51%	256	41%	80%
		Ge	nder, Fall Quarter 199	94		
Aale .	794	354	45%	278	35%	79%
Female	299	137	46%	108	36%	79%

ADMISSIONS

Source: Office of Undergraduate Admissions

Gr-

•

ADMISSIONS

	Number	Number	% of Applied	Number	% of Applied	% of Accepted
<u> </u>	Applied	Accepted	Accepted	Enrolled	Enrolled	Enrolled
		Year a	nd College, Fall Quar	ters 1991-94		
1991						
Architecture	335	141	42%	97	29%	69%
Computing	487	179	37%	84	17%	47%
Engineering	2,309	1,212	52%	624	27%	51%
Ivan Allen	426	201	47%	126	30%	63%
Sciences	659	234	36%	130	20%	56%
Total	4,216	1,967	47%	1,061	25%	54%
1992						
Architecture	336	151	45%	98	29%	65%
Computing	582	135	23%	50	9%	37%
Engineering	2,480	1,277	51%	671	27%	53%
Ivan Allen	486	211	43%	114	23%	54%
Sciences	763	245	32%	124	16%	51%
Total	4,647	2,019	43%	1,057	23%	52%
1993						
Architecture	506	205	41%	114	23%	56%
Computing	474	132	28%	69	15%	52%
Engineering	2,754	1,242	45%	611	22%	49%
Ivan Allen	561	251	45%	135	24%	54%
Sciences	718	196	27%	119	17%	61%
Total	5,013	2,026	40%	1,048	20%	52%
1994						
Architecture	457	161	35%	86	19%	53%
Computing	273	106	39%	47	17%	44%
Engineering	2,828	1,461	52%	686	24%	47%
Ivan Allen	685	276	40%	135	20%	49%
Sciences	618	165	27%	100	16%	61%
Total	4,861	2,169	45%	1,054	22%	49%
		Et	hnic Origin, Fall Quar	rter 1994		
Asian	1,571	435	28%	187	12%	43%
Black	453	174	38%	81	18%	46%
Hispanic	226	102	45%	51	23%	50%
Indian	7	2	29%	1	14%	50%
White	2,604	1,456	56%	736	28%	50%
		· ····	Gender, Fall Quarter	1994	· · · · · · · · · · · · · · · · · · ·	
Male	3,710	1,674	45%	810	22%	48%
Female	1,151	495	43%	246	21%	50%

Table 2.4 Graduate Admissions

Source: Graduate Academic and Enrollment Services

Gr

{

ſ

Į

Ę

[

Į

Ę

[

Ę

Ľ

Ľ

[

Ľ

[

Ľ

[

[

Ľ

Γ

Ľ

[

Γ

[

Ľ

Ľ

Ľ

Ľ

[

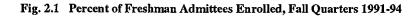
Ľ

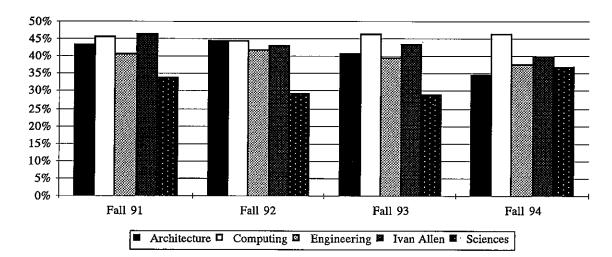
Ľ

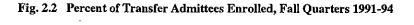
Ľ

Γ

ADMISSIONS







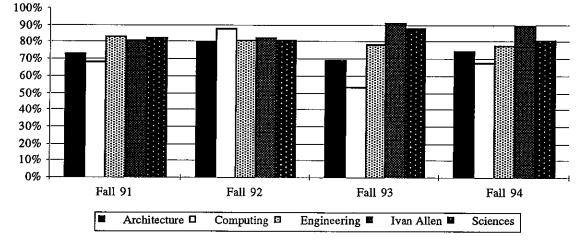
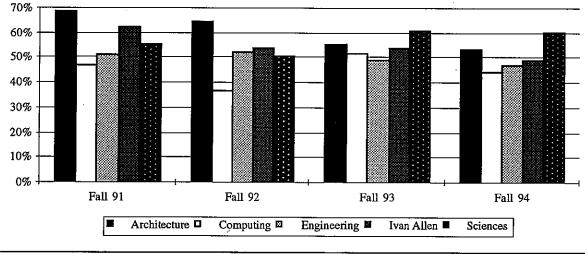


Fig. 2.3 Percent of Graduate Admittees Enrolled, Fall Quarters 1991-94



Gr

ADMISSIONS

Table 2.5	Sources of Ten or More Entering Freshmen
-----------	--

High School	Location	Number of Students
Brookwood	Snellville, GA	26
George Walton Comprehensive	Marietta, GA	25
Lassiter	Marietta, GA	24
McIntosh	Peachtree City, GA	24
Roswell	Roswell, GA	24
Lakeside	Atlanta, GA	20
Wheeler	Marietta, GA	20
Chattahoochee	Atlanta, GA	19
Alan C. Pope	Marietta, GA	16
Duluth	Daluth, GA	16
Norcross	Norcross, GA	15
Woodward Academy	College Park, GA	15
Saint Pius	Atlanta, GA	14
Sprayberry Senior	Marietta, GA	14
Henderson	Chamblee, GA	12
The Marist School	Atlanta, GA	12
Milton	Alpharetta, GA	12
Stone Mountain	Stone Mountain, GA	12
Marietta	Marietta, GA	11
McEachern	Powder Springs, GA	11
Fayette County	Fayetteville, GA	10
Harrison	Kennesaw, GA	10
North Gwinnett	Lawrenceville, GA	10
North Springs	Altanta, GA	10
Redan	Stone Mountain, GA	10
Sequoyah	Canton, GA	10
Warner Robins	Warner Robins, GA	10

Source: Office of Undergraduate Admissions

STUDENT PROFILES

Gr

[

Ľ

[

Γ

[

Ľ

E

Ľ

5

Ľ

Ľ

Γ

Ľ

[

Ĺ

Γ

[

[

[

[]

[

Γ

Ľ

[

Γ

[

[

Γ

Ľ

[

Ľ

FINANCIAL AID

Award	Number of Awards	Amount of Awards
Compie Tech Asymptot Aid		
Georgia Tech Awarded Aid	<u> </u>	
Pell Grants	1,423	\$1,945,512
Supplemental Educational Opportunity Grants	524	409,746
Federal Work-Study Program	113	99,849
Perkins Loans	238	228,523
Stafford Loans	3,690	12,717,616
PLUS/SLS	618	2,452,997
Subtotal Federal Funds	6,606	\$17,854,243
Hope Grants	615	\$855,748
Georgia Student Incentive Grants	352	218,921
Regents Scholarships	10	7,250
Subtotal State Funds	977	\$1,081,919
Georgia Tech National Merit	401	\$467,075
Georgia Tech National Achievement	16	26,550
Subtotal Merit/Achievement	417	\$493,625
Institutional Scholarships	3,552	\$5,236,231
Georgia Tech Long Term Loans	62	112,476
Short Term Loans	419	477,749
Subtotal Institutional Aid	4,033	\$5,826,456
Total Georgia Tech Awarded Aid	12,033	\$25,256,243
Outside Awards		
Miscellaneous Scholarships/Grants	1,006	\$1,339,229
ROTC Scholarships	37	239,915
National Science Scholars Program	34	56,022
Miscellaneous Loans	51	158,452
Total Outside Aid	1,128	\$1,793,618
Fotal Aid	13,161	\$27,049,861

Source: Office of the Director, Student Financial Planning and Services

Gr

[]

[]

 \Box

[]

[]

 \Box

 \Box

[]

[]

 \Box

[]

 \Box

FINANCIAL AID

President's Scholarship Program

The President's Scholarship Program is Georgia Tech's premier merit-based scholarship. Since its inception in 1981, the program has maintained as its objective the selection and enrollment of students who have demonstrated excellence in academic and leadership performance. The scholarship offers two levels of awards. In 1994-1995, the top level award was \$6,500; the second level, \$2,500. Qualified candidates who are not selected for the President's Scholarship may be offered a Deans' Scholarship (\$1,500 in '94-'95). All awards are renewable for four academic years, contingent upon maintaining satisfactory academic performance and a strong leadership record.

To apply, students must submit a special President's Scholarship application form (obtained from high school guidance counselors or Special Programs Office, Enrollment Services, Georgia Tech, Atlanta, GA 30332-0288) to be received no later than December 1. To qualify for the competition, students must have a 1410 recentered SAT** (1470 for non-Georgia residents) or a composite ACT score of 32 (33 for non-Georgia residents). SAT** and ACT*** scores through the December test dates are considered. Applicants are evaluated through a regional committee interview, teachers' recommendations, essay, academic performance, and record of leadership activities. Those selected as finalists will be invited to campus in late March or early April for a final interview and an information/celebration weekend.

Table 2.7 President's	Geo	rgia	Out-o	f-State			
Entering Year	Mean HSA*	Mean SAT**	Male	Female	Male	Female	Total
1984-85	3.9	1432	25	10	7	2	44
1985-86	3.9	1437	32	8	20	3	63
1986-87	3.9	1428	36	8	23	2	69
1987-88	3.9	1434	35	11	19	3	68
1988-89	3.9	1429	32	13	28	7	80
1989-90	3.9	1437	40	3	21	7	71
1990-91	3.9	1427	34	14	19	4	71
1991-92	3.9	1418	31	14	11	4	60
1992-93	3.9	1435	19	9	13	7	48
1993-94	3.9	1440	27	4	13	4	48
1994-95	3.9	1437	21	12	19	8	60

* HSA: High School Average

**SAT: Scholastic Aptitude Test

***ACT: American College Testing

[

[

[

Source: Special Programs Office, Enrollment Services

FINANCIAL AID

Table 2.8 National Merit and Achievement Scholars

	All Institutions			Public Institu	tions		
Rank	Institution Nat	# of Scholars ional Merit Sch	Rank	Institution 994-95 Academic Year	Freshman Enrollment	# of Scholar	% of s Class
 U R F Si Si U Y U P B M 	Iarvard/Radcliffe Colleges University of Texas, Austin Vice University Vexas A&M University tanford University University of Oklahoma 'ale University Iniversity of Florida rinceton University righam Young University Iassachusetts Institute of Technology Veorgia Institute of Technology	393 251 242 189 183 159 157 134 129 128 122 108	1. 2. 3. 4. 5.	University of Oklahoma Georgia Institute of Technology University of Florida University of Texas Texas A&M	2,464 1,771 3,258 5,547 6,047	134	6.45% 6.10% 4.11% 4.52% 3.13%

	National Achievement Scholars - 1994-95 Academic Year									
1.	Harvard/Radcliffe Colleges	75	1.	Florida A&M	1,653	54	3.27%			
2.	Florida A & M	54	2.	Georgia Institute of Technology	1,771	20	1.13%			
3.	Howard University	43	3.	University of Virginia	2,764	22	0.80%			
4.	Yale University	33	4.	University of Florida	3,258	22	0.68%			
5.	Massachusetts Institute of Technology	22		·						
6.	University of Florida	22								
7.	University of Virginia	22								
8.	Duke University	20								
8.	Georgia Institute of Technology	20								
8.	Princeton	20								

Source: Office of Undergraduate Admissions

.

 \Box

[]

[]

.

Graduate Financial Assistance

President's Minority Fellowships

President's Minority Fellowships were established in 1986 through the support of the Georgia Tech Foundation and are awarded to minority students intending to pursue a doctorate. In 1993-94, there were 38 President's Minority Fellows.

President's Minority Research Fellowships

These fellowships were established in 1991 through the support of the Georgia Tech Research Corporation and are awarded to minority doctoral research assistants. The award provides a \$4,000 annual supplement to the research assistantship in the academic unit, center, or laboratory. In 1993-94, there were nine President's Minority Research Fellows.

Regents' Opportunity Scholarships

Georgia Tech has participated in the Regents' Opportunity Scholarship Program since 1978. Since then, 87 Blacks, 6 Hispanics, 1 Native American, and 60 non-minority persons have been supported on Regents' Opportunity Scholarships. Seventeen of these students have completed the Ph.D. degree, and 92 have received Master's degrees. Fourteen Regents' Scholars are enrolled currently.

Patricia Roberts Harris Fellowship Program

Georgia Tech has participated in this program (formerly G*POP) since 1978 with the exception of one year (1984-85), and served as the Regional Resource Center from 1978 through 1982. Funded by the Department of Education, this program provides fellowships for minorities and women for graduate study in fields in which they are underrepresented. As of Spring Quarter 1994, 56 Blacks, 9 Hispanics, 2 Asian, and 48 non-minority women have been supported with G*POP or P. R. Harris Fellowships. Of these, six have completed a Ph.D. and 71 have received Master's degrees. Ten Patricia Roberts Harris Fellows were enrolled during 1993-94.

National Consortium for Educational Access Fellowships

Georgia Tech is an active member of the National Consortium for Educational Access (NCEA), which was established in 1985 and is a partnership agreement between historically black colleges and majority institutions of higher education. Fellowships of \$3,000 per academic year are awarded to black doctoral students to supplement the school's normal awards. Nine NCEA Fellowships were awarded to Georgia Tech students for 1993-94.

President's Fellowship Program

President's Fellowships were established in 1973 to enhance the scope and quality of Georgia Tech's Ph.D. programs. Through support of the Georgia Tech Foundation, President's Fellowships are offered annually to a select number of highly qualified U.S. nationals who intend to pursue doctoral degrees. President's Fellowships provide \$4,000 stipends, which supplement other support offered by the academic units. Since the inception of the President's Fellowship Program in fall quarter 1973, 723 awards have been made. As of Spring Ouarter 1994, 278 were enrolled.

General Electric Foundation Ph.D. Forgivable Loan Program

Doctoral candidates in engineering and computer science who are U.S. citizens and plan to pursue an academic career may receive up to \$5,000 per year from this program. Recipients earn loan forgiveness by teaching in a U.S. college or university.

Domenica Rea D'Onofrio Graduate Fellowships

Approximately \$8,000 per year may be awarded in this fellowship program to native-born citizens of Italy.

Tuition Waivers

Outstanding students who are not residents of Georgia may receive out-of-state tuition waivers. Approximately 150 of these are awarded annually.

Academic Year	New Fellows	Awarded Terminal M.S.	Awarded Ph.D.	Ph.D.'s Completed in Award Year	
1984-85	11	4	5	5	
1985-86	12	4	6	6	
1986-87	9	3	5	4	
1987-88	71	30	25	5	
1988-89	75	24	23	5	
1989-90	67	31	13	7	
1990-91	90	22	6	8	
1991-92	81	24	0	15	
1992-93	76	7.	0	19	
1993-94	73	0	0	24	

Table 2.9 President's Fellowship Survey

Source: Director, Graduate Co-op and Fellowship Programs

Γ

[

[

Γ

[

Γ

[

[

[

[

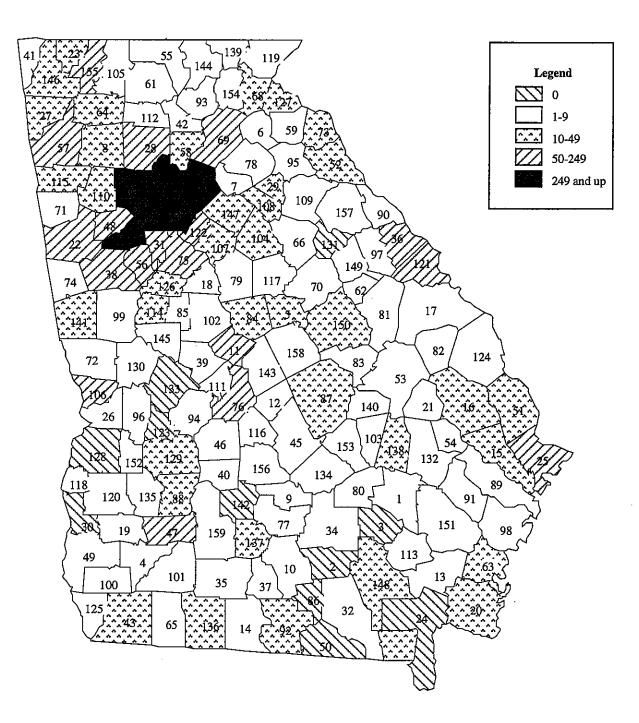
[

[

Ε

[





Note: Number in counties correspond to county numbers in table 2.10 on page 36.

Source: Office of the Registrar

Gr

 Table 2.10
 Students Enrolled by Georgia County, Fall Quarter 1994

County	(1)	(2)	(3)		County	(1)	(2)	(3)		County	(1)	(2)	(3)
1 Appling	7	0	7		Evans	4	1	5		Newton	18	1	19
2 Atkinson	0	0	0	55	Fannin	7	0	7		Oconee	15	2	17
3 Bacon	0	0	0	56	Fayette	185	9	194		Oglethorpe	4	0	4
4 Baker	2	0	2	57	Floyd	56	4	60		Paulding	16	1	17
5 Baldwin	14	2	16	58	Forsyth	38	3	41		Peach	7	0	7
6 Banks	6	0	6	59	Franklin	5	0	5		Pickens	5	1	6
7 Barrow	8	1	9	60	Fulton	811	299	1,110		Pierce	4	0	4
8 Bartow	29	8	37	61	Gilmer	6	0	6		Pike	10	0	10
9 Ben Hill	6	0	6	62	Glascock	1	0	1		Polk	15	1	16
10 Berrien	3	0	3	63	Glynn	41	4	45		Pulaski	3	1	4
11 Bibb	85	13	98	64	Gordon	21	1	22		Putnam	7	0	7
12 Bleckley	6	0	6	65	Grady	9	0	9		Quitman	3	0	3
13 Brantley	0	1	1	66	Greene	5	0	5		Rabun	7	1	8
14 Brooks	2	0	2	67	Gwinnett	751	123	874		Randolph	2	0	2
15 Bryan	11	2	13	-68	Habersham	29	3	32		Richmond	99	14	113
16 Bulloch	26	3	29	69	Hall	87	6	93		Rockdale	68	16	84
17 Burke	7	0	7	70	Hancock	1	0	1		Schley	0	0	0
18 Butts	7	0	7	71	Haralson	5	1	6		Screven	3	2	5
19 Calhoun	5	0	5	72	Harris	8	1	9		Seminole	2	0	2
20 Camden	21	1	22	73	Hart	14	1	15		Spalding	28	4	32
21 Candler	3	0	3	74		6	0	6		Stephens	12	1	13
22 Carroll	48	3	51	75	Henry	62	4	66		Stewart	0	0	0
23 Catoosa	28	2	30	76	Houston	69	5	74		Sumter	16	4	20
24 Charlton	0	0	0	77	Irwin	2	1	3		Talbot	1	0	1
25 Chatham	118	16	134	78	Jackson	5	1	6		Taliaferro	0	0	0
26 Chattahoo		0	1	79	Jasper	4	1	5		Tatinall	0	1	1
27 Chattooga		0	10	80	Jeff Davis	1	0	1		Taylor	0	0	0
28 Cherokee		8	77	81	Jefferson	2	1	3		Telfair	2	0	2
29 Clarke	40	6	46	82	Jenkins	2	0	2		Terrell	2	0	2
30 Clay	0	0	0	83	Johnson	2	0	2		Thomas	11	2	13
31 Clayton	195	22	217	84	Jones	8	2	10		Tift	16	0	16
32 Clinch	2	0	2	85	Lamar	5	2	7		Toombs	15 -		15
33 Cobb	847	219	1,066	86	Lanier	0	0	0		Towns	1	0	1
34 Coffee	6	0	6	87	Laurens	16	1	17		Treutlen	1	0	1
35 Colquitt	9	0	9	88	Lee	12	0	12		Troup	37	5	42
36 Columbia		10	127	89	Liberty	6	1	7		Turner	0	0	0
37 Cook	2	1	3	90	Lincoln	8	1	9		Twiggs	2	0	2
38 Coweta	43	7	50	91	Long	2	0	2		Union	3	0	3
39 Crawford		0	2	92	Lowndes	39	9	48		Upson	7	0	7
40 Crisp	3	1	4		Lumpkin	5	0	5		Walker	19	5	24
41 Dade	2	0	2		Macon	4	0	4		Walton	20	2	22
42 Dawson	2	1	3	95	Madison	5	0	5		Ware	14	1	15
43 Decatur	12	1	13	96		1	1	2		Warren	0	1	1
44 DeKalb	750	217	967	97	McDuffie	6	0	6		Washingtor		0	12
45 Dodge	8	0	8	98	McIntosh	2	0	2		Wayne	5	0	5
46 Dooly	2	0	2	99	Meriwether	6	- 1	7		Webster	1	0	1
47 Doughert		4	71) Miller	3	0	3		Wheeler	1	0	1
48 Douglas	78	12	90		Mitchell	4	0	4		White	6	0	6
49 Early	4	1	5		2 Monroe	6	0	6		Whitfield	64	7	71
50 Echols	0	0	0		Montgomery	1	0	1		Wilcox	2	1	3
51 Effinghan		1	16		Morgan	12	0	12		Wilkes	5	0	5
52 Elbert	10	1	11		Murray	5	0	5		Wilkinson	2	1	3
53 Emanuel	6	0	6	106	5 Muscogee	89	2	91	159	Worth	2	1	3
										Total	5,823	1,129	6,952

Note: Column headings are as follows: (1) Undergraduate; (2) Graduate; and (3) Total. Source: Office of the Registrar

STUDENT PROFILES



Ľ

Γ

Ľ

Γ

E

[

Ľ

[

[

Ľ

Γ

[

Γ

Ľ

Γ

[

Γ

Γ

Γ

[

Γ

Ľ

[

Γ

Ľ

Γ

Γ

Γ

[

Γ



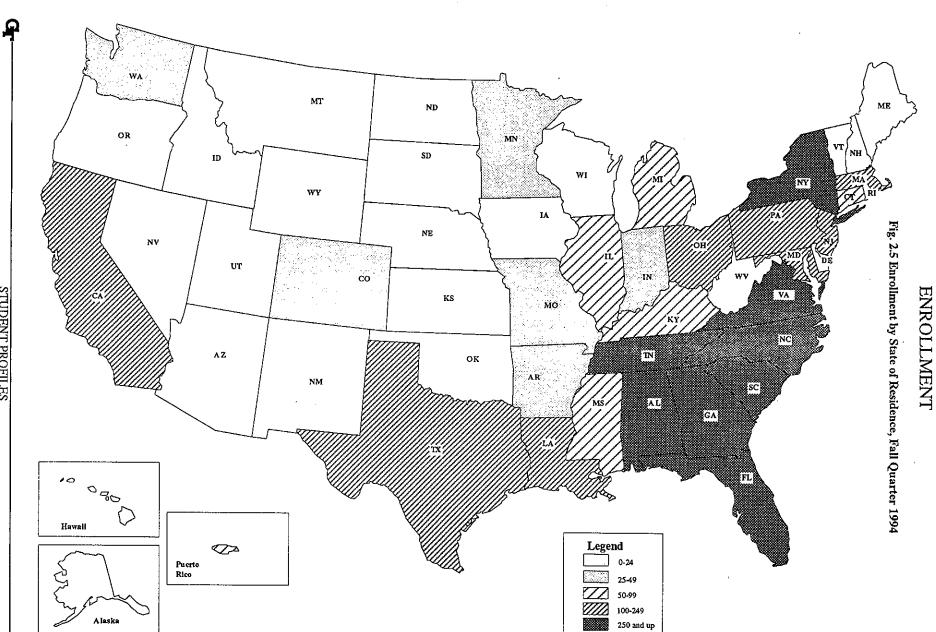


Table 2.11	Students Enrolled by State of l	Residence, Fall Quarter 1994
-------------------	---------------------------------	------------------------------

	Institute		Undergrad	uate			Graduate				
State	Total	Male	Female	Minority	Total	Male	Female	Minority	Tota		
Alabama	260	137	38	47	175	65	20	12	85		
Alaska	5	4	1	1	5	0	0	0	0		
Arizona	24	8	3	2	11	11	2	4	13		
Arkansas	29	16	3	2	19	8	2	1	10		
California	147	31	21	18	52	78	17	41	95		
Colorado	44	18	4	3	22	19	3	1	22		
Connecticut	84	5 7	8	12	65	15	4	2	19		
Delaware	18	12	1	4	13	4	1	1	5		
District of Colum		5	2	4	7	3	4	4	7		
Florida	856	527	140	173	667	159	30	54	189		
Georgia	6,957	4,201	1,626	1,176	5,827	818	312	225	1,130		
Hawaii	14	-,201	1,020	2	5	7	2	4	9		
	8	3	1	õ	4	3	1	1	4		
Idaho	90	29	14	13	43	31	16	11	47		
Illinois	• •		5		43 19	22	8	9	30		
Indiana	49	14		4 2	4	6	8 1	1	7		
Iowa	11	1	3			0 4	1	1	5		
Kansas	16	9	2	0	11		5		25		
Kentucky	80	46	9	8	55 72	20 27	5 10	2 22	25 37		
Louisiana	109	46	26	15			0	0	2		
Maine	8	4	2	0	6	2		13	57		
Maryland	185	89	39	28	128	39	18				
Massachusetts	120	73	6	10	79	31	10	7	41		
Michigan	77	18	15	14	33	31	13	11	44		
Minnesota	31	5	4	1	9	18	4	6	22		
Mississippi	54	26	8	15	34	12	8	7	20		
Missouri	38	14	3	3	17	16	5	3	21		
Montana	3	0	0	0	0	2	1	1	3		
Nebraska	10	3	1	0	4	4	2	1	6		
Nevada	8	2	0	1	2	5	1	0	6		
New Hampshire	18	12	4	0	16	0	2	0	2		
New Jersey	172	104	22	24	126	37	9	17	46		
New Mexico	23	5	1	3	6	11 .	6	5	17		
New York	287	159	38	74	197	69	21	20	90		
North Carolina	276	[^] 144	43	34	187	65	24	27	89		
North Dakota	2	1	0	0	1	1	0	1	1		
Ohio	131	54	20	21	74	46	11	5	57		
Oklahoma	20	6	2	4	8	8	4	1	12		
Oregon	14	5	2	0	7	6	1	0	7		
Pennsylvania	169	71	34	22	105	48	16	7	64		
Rhode Island	15	9	2	1	11	4	0	1	4		
South Carolina	349	197	58	81	255	73	21	12	94		
South Dakota	1	0	0	0	0	0	1	0	1		
Tennessee	260	139	45	41	184	65	11	12	76		
Texas	166	71	39	27	110	46	10	9	56		
Utah	10	2	0	0	2	6	2	0	8		
Vermont	7	- 3	2	ō	5	2	0	0	2		
Virginia	251	127	39	24	166	65	20	20	85		
Washington	29	9	3	2	12	13	4	4	17		
West Virginia	15	11	4	2	15	0	Ó	0	0		
Wisconsin	22	6	2	1	8	13	ı 1	1	14		
Wyoming	1	0	0	0	ő	15	Ō	ō	1		
	ories and Possessio	-	U	0	v	1		÷	-		
omer 0.5. territo	ories and Possessio 93	ns 54	10	64	64	21	8	29	29		
Duanta Dian											
Puerto Rico Virgin Islands Total	95 8 11,688	54 5 6,597	0 2,355	4 1,987	5 8,952	1 2,061	2 675	3 619	3 2,736		

Source: Office of the Registrar

STUDENT PROFILES

Gr

-

Į

I

[

[

Ĺ

[

Ľ

Ľ

Ľ

Γ

Ľ

Ľ

Ľ

Ľ

[

[

[

Ľ

Ē

Γ

[

[

[

Ľ

Ľ

[

Ľ

Γ

Ľ

Γ

Ľ

[

Table 2.12 Students Enrolled by Country of Residence, Fall Quarter1994

 \Box

 \Box

-

G

Country	(1)	(2)	(3)	Country	(1)	(2)	(3)
Afghanistan	0	1	1	Jamaica	5	4	9
Anguilla	0	1	1	Japan	15	10	25
Antigua & Barbuda	0	1	1	Jordan	0	5	5
Argentina	4	4	8	Kenya	4	2	6
Australia	0	0	0	Kuwait	0	1	1
Bahamas	3	1	4	Latvia	0	0	0
Bangladesh	7	6	13	Lebanon	24	11	35
Barbados	0	1	1	Liberia	1	0	1
Belgium	4	3	7	Macau	1	0	1
Bermuda	1	0	1	Malaysia	4	2	6
Bolivia	2	0	2	Mexico	4	8	12
Brazil	4	9	13	Morocco	0	3	3
British Indian Ocean	0	Ő	0	Netherlands	1	3	4
British Virgin Islands	1	Ō	ĩ	Neutral Zone	1	ō	i
British West Indies	ō	ĩ	ĩ	Nicaragua	ĩ	ŏ	î
Bulgaria	ŏ	$\hat{2}$	2	Nigeria	õ	ĭ	ī
Burma	ŏ	1	1	Norway	Ö	5	5
Cameroon	ŏ	ō	Ō	Pakistan	16	26	42
Canada	3	11	14	Panama	10	20	16
Chile	1	2	3	Peru	2	2	4
China	7	202	209	Philippines	õ	5	5
Colombia	4	17	21	Poland	ŏ	1	1
Costa Rica	10	3	13	Portugal	ŏ	2	2
Cyprus	0	1	15	Qatar	ŏ	1	1
Zzechoslovakia	ŏ	4	4	Republic of Korea	5	94	99
Denmark	ŏ	4	1	Romania	0	15	15
Dominican Republic	1	4	5	Russia	0	2	2
Scuador	1	4	2	Saudi Arabia	0	11	11
Sgypt	1	3	2 4	Scotland	0		
El Salvador	5	0				1	1
		-	5	Sierra Leone	1	0	1
England	1	4	5	Singapore	0	1	1
Ethiopia	1	0	1	Slovenia	0	1	1
ed Republic of Germany	2	36	38	South Africa	1	3	4
inland	1	2	3	Spain	2	8	10
rance	6	58	64	Sri Lanka	0	3	3
Berman Dem Republic	2	0	2	Suriname	1	0	1
Bermany (Berlin)	0	1	1	Sweden	2	3	5
Shana	2	3	5	Switzerland	1	7	8
Freat Britain	2	0	2	Syrian Arab Republic	1	2	3
freece	3	12	15	Taiwan Rep of China	11	68	79
iuatemala	1	2	3	Thailand	1	6	7
duyana	0	0	0	Trinidad & Tobago	2	0	2
laiti	0	1	1	Tunisia	0	3	3
londuras	3	0	3	Turkey	1	28	29
long Kong	4	7	11	Ukraine	1	3	4
celand	0	2	2	United Arab Emirates	1	0	1
ndia	25	143	168	USSR	0	5	5
ndonesia	8	7	15	Venezuela	5	10	15
raq	0	1	1	Vietnam	0	1	1
reland	1	1	2	Yemen	1	0	1
slamic Rep of Iran	1	12	13	Yugoslavia	1	2	3
srael	2	4	6	Zimbabwe	ō	2	2
taly	2	5	7	Total	257	954	1,211

Note: Column headings are as follows: (1) Undergraduate; (2) Graduate; and (3) Total.

Source: Office of the Registrar

	1	Asian		lack Hispanic	Hisp	oanic		rican lian	W	hite		-USA dent*
Class	M	F	М	F	М	F	M	F	M	F	М	F
				Unde	rgraduat	e						•
JEPHS**	3	1	1	0	1	0	0	0	17	13	0	0
Freshman	168	60	150	60	66	9	1	2	1,378	489	35	8
Sophomore	146	59	98	60	77	22	3	1	1,094	382	41	12
Junior	159	56	106	78	52	11	1	1	1,125	386 ·	52	5
Senior	220	85	143	120	79	28	4	2	1,672	419	88	10
Special Undergraduate	8	4	8	17	4	1	1	0	36	26	7	2
Total Undergraduate	704	265	506	335	279	71	10	6	5,322	1,715	223	37
				G	aduate							
Master's	218	70	107	58	81	25	4	0	972	320	227	63
Ph.D.	468	76	72	36	53	7	4	0	795	221	522	86
Special Graduate	8	- 1	2	0	1	0	0	0	70	19	46	10
Total Graduate	694	147	181	94	135	32	8	0	1 ,837	560	795	159
				I	nstitute							
Total	1,398	412	687	429	414	103	18	6	7,159	2,275	1,018	196

Table 2.13 Class Enrollment by Gender and Ethnicity, Fall Quarter 1994

* Note: The nonresident students are included within the preceeding columns.

** JEPHS=Joint Enrollment Program for High School Students

Table 2.14 Cla	ass Enrollment by	Gender and Year	, Fall Quarter 1994
----------------	-------------------	-----------------	---------------------

	1	.991		19	992		19	93		19	994	
	М	F	Total	М	F	Total	М	F	Total	М	F	Total
					Unde	rgraduate						
JEPHS**	11	3	14	14	5	19	16	5	21	22	14	36
Freshman	1,926	638	2,564	1,751	640	2,391	1,716	581	2,297	1,763	620	2,383
Sophomore	1,434	530	1,964	1,488	530	2,018	1,500	536	2,036	1,418	524	1,942
Junior	1,650	487	2,137	1,464	545	2,009	1,476	546	2,022	1,443	532	1,975
Senior	2,086	642	2,728	2,532	614	3,146	2,070	658	2,728	2,118	654	2,772
Special	57	23	80	61	41	102	44	34	78	57	48	105
Undergraduate												
-					Gr	aduate						
Master's	1,410	413	1,823	1,475	424	1,899	1,417	439	1,856	1,382	473	1,855
Ph.D.	1,172	274	1,446	1,282	304	1,586	1,389	337	1,726	1,392	340	1,732
Special Gradua		15	58	66	21	87	64	18	82	81	20	101
					Ins	stitute						
Total	9,789	3,025	1 2,8 14	10,133	3,124	13,257	9,692	3,154	12,846	9,676	3,225	12,90

** JEPHS=Joint Enrollment Program for High School Students *

Source: Office of the Registrar

STUDENT PROFILES

Gr

E

Ľ

[

Ľ

Ľ

Ľ

Table 2.15 Undergraduate Enrollment by College, Ethnicity and Gender, Fall Quarter 1994

		Asian		Black Uispania	TT?	noni-		rican		¥¥71. *+-	
School	м	Asian F	Non M	Hispanic F	His M	panic F	Ind M	lian F	М	White F	Tota
				Archited						*	104
Architecture	17	24	12	9	10	3	0	0	163	74	312
Building Construction Industrial Design	6 7	0 9	4 5	2	0 0	0	0	0	60 70	14	86
Total Architecture	30	33	21	2 13	10	2 5	0 0	0	72	26	123
Total Atchnecture	50	55	21			3	0	0	295	114	521
,				Comput	ting						
Computer Science	44	10	29	10	11	2	2	0	389	31	528
Total Computing	44	10	29	10	11	2	2	0	389	31	528
				Enginee	ring						
Aerospace	22	1	15	4	11	1	0	0	174	37	265
Ceramic	0	1	2	0	0	0	0	0	8	4	15
Chemical	53	30	31	57	18	9	0	2	420	170	790
Civil Commune Rest	24	18	28	18	32	5	2	0	423	141	691
Computer Engineering	59	6	29	5	10	2	0	0	234	15	360
Electrical	171	28	123	44	41	5	2	0	691	69	1,174
Eng. Sci. and Mechanics	2	0	0	1	0	1	0	0	8	2	14
Industrial and Systems	51	33	33	53	46	12	2	0	434	194	858
Materials	5	1	2	1	1	1	0	0	55	11	77
Mechanical	82	7	67	31	55	7	1	1	755	107	1,113
Nuclear & Health Physics	6	1	2	1	0	0	0	0	43	6	59
Textiles	1	1	4	3	0	1	0	0	20	9	39
Fextile Chemistry	4	1	1	2	0	0	0	0	28	13	49
Textile Engineering	12 25	4	5 16	6	2	2	0	0	73	38	142
Undeclared Engineering Total Engineering	23 517	9 141	358	9 235	9 225	2 48	0 7	0 3	313 3,679	78 894	461 6,107
Burne 12011B			550	Ivan All		40	,	5	5,079	074	0,107
				I van An							
Economics	1	3	1	3	0	1	0	1	25	8	43
History, Technology, and Soc.	0	0	2	0	1	0	0	0	19	8	30
international Affairs	7	5	2	3	4	2	0	0	79	66	168
Management	13	18	54	21	9	3	0	1	350	198	667
Management Science	3	0	3	1	0	0	0	0	23	16	46
cience, Technology & Culture	0	0	2	I	0	0	0	0	9	12	24
Undeclared Ivan Allen Total Ivan Allen	- 3 27	3	2	0	1	0	0	0	21	20	50
Iotal Ivan Allen	21	29	66	29	- 15	6	0	2	526	328	1,028
				Science	<u>.</u>						
Biology	36	22	7	18	6	3	0	1	117	114	324
Chemistry	16	15	3	2	2	2	0	0	51	61	152
Earth and Atmosphere	1	1	0	0	0	0	0	0	19	21	42
Aathematics	2	2	6	5	1	1	0	0	39	27	83
Physics	11	2	2	2	1	2	1	0	102	24	147
sychology	0	1	1	1	0	0	0	0	21	24	48
Jndeclared Sciences	20	9	12	20	9	2	0	0	84	76	232
Total Sciences	86	52	31	48	19	10	1	1	433	347	1,028
				Institut	<u>e</u>						
`otal	704	265	505	335	280	71	10	6	5,322	1,714	9,212
Total Source: Office of the Registrar	704	265	505	335	280	71	10	6	5,322	1,714	

Source: Office of the Registrar

.

<u>Fable 2.16 Graduate Enroll</u>		sian	В	lack Hispanic		panic	Ame	erican lian	v	Vhite	
School	M	F	.M	F	M	F	M	F	M	F	Total
School				Archite							
Architecture	22	10	8	4	3	4	0	0	94	47	192
	3	4	10	10	2	3	0	0	30	29	91
City Planning Total Architecture	25	14	18	10	5	7	Õ	Ō	124	76	283
Total Architecture	23	14	10			,	Ũ	Ŭ			
				Comp	uting						
Computer Science	66	6	13	4	6	1	0	0	102	27	225
Total Computing	66	6	13	4	6	1	0	0	102	27	225
				Engine	ering						
Aerospace	79	9	9	1	5	0	2	0	118	17	240
Ceramic	7	1	1	1	2	0	0	0	11	4	27
Chemical	16	6	6	4	4	1	0	0	54	17	108
Civil	52	3	13	5	23	4	0	0	102	14	216
Electrical	205	18	44	19	33	7	1	0	440	50	817
Eng. Sci. & Mechanics	6	1	1	1	0	0	0	0	8	0	17
Environmental	19	6	3	4	4	0	0	0	65	24	125
Health Physics	0	0	4	0	0	0	0	0	45	5	54
Health Systems	1	0	0	2	0	0	0	0	1	6	10
Industrial and Systems	32	12	7	3	14	5	1	0	108	38	220
Materials	5	1	1	0	1	0	0	0	5	3	16
Mechanical	46	8	29	4	9	0	1	0	183	34	314
Metallurgy and Metal. Engin.	11	2	2	3	2	0	0	0	10	. 8	38
Nuclear	9	2	1	2	5	0	0	0	27	5	51
Operations Research	2	0	0	0	0	0	0	0	10	6	18
Textiles	- 3	- 1	0	0	0	0	0	0	1	1	ϵ
Textile Chemistry	1	0	0	0	0	0	0	0	0	3	4
Textile Engineering	28	13	0	2	0	1.	0	0	11	3	58
Undeclared Engineering	2	0	0	0	0	0	0	0	8	2	12
Total Engineering	524	83	121	51	102	18	5	0	1,207	240	2,351
				Ivan A	Allen						
Economics	2	2	1	0	1	0	0	0	9	9	24
HT	0	0	0	0	0	0	0	0	3	4	7
Information Design & Tech.	1	0	. 0	0	0	0	0	0	13	19	33
Management	18	7	7	5	8	2	1	0	118	47	213
Public Policy	0	1	0	2	1	0	0	0	18	16	38
Technology and Sci. Policy	0	1	0	0	0	0	0	0	3	1	5
Total Ivan Allen	21	11	8	7	10	2	1	0	164	96	320
				Scier	nces						
Biology	6	5	3	1	1	0	0	0	15	9	4(
Chemistry	11	12	8	7	1	3	0	0	49	30	121
Earth and Atmos. Science	15	7	1	2	2	1	0	0	30	10	61
Mathematics	10	2	3	4	5	0	1	0	38	20	82
Physics	15	3	6	3	2	0	1	0	67	11	10
Psychology	1	4	0	1	1	0	0	0	41	41	8
Total Sciences	58	33	21	18	12	4	2	0	240	121	505
				Insti	tute						
Total	694	147	181	94	135	32	8	0	1,837	560	3,688
Source: Office of the Registrar											G

Table 2.17 Undergraduate Enrollment by College, Fall Quarters 1985-94

1985	1986	1987	1988	1989	1990	1991	1992	1993	1994
		Arc	hitecture						
_	333	373	410	454	476	446	443	367	31:
	69	87	83	92	96	98		88	8
	75	78	85	91	94	99	112	116	12
_			6	<u> </u>	1	2	1	0	
447	477	538	584	637	667	645	658	571	52
		Co	mputing						
	—	·	—	—	427	445	411	449 440	528 528
_	_	 E			421	445	411	449	320
					443		386	334	265
					86	100	99	110	92
									79
437	450	448	480						69
_	_	—	—						36
	-				1,395		1,314	1,269	1,174
					60	54	53	30	14
			909	897	852	861	797	815	85
1,014	990	1,096	1,178	1,227	1,229	1,282	1,247	1,115	1,11
136	149	135	111	101	83	72	73	63	5
107	26	23	29	41	43	52	53	44	3
—	15	12	17	16	19	23	24	37	49
—	57	54	66	93	118	128	132	145	142
370	392	434	530	558	578	505	473	530	46
5,866	5,838	5,929	6,003	6,071	6,056	6,271	6,206	6,174	6,107
		Iva	n Allen						
	24	37	51	61	64	52	42	38	43
—	—	—		—	<u>. </u>	8	24	32	30
<u> </u>	_	-	—	—		85	153	173	168
ure —		—	—	—		6	11	19	C
-	1,146		1,265	1,233	1,162	1,065	889	746	667
—	108	69	50	56	49	36	41	46	46
	—		—	_	<u> </u>	—	_		24
		80	107	99	88	77	67	50	50
1 ,2 41	1,353	1,421	1,473	1,449	1,363	1,329	1,227	1,104	1,028
		Sci	iences						
133	171	165	157	182	198	239	249	274	324
79	78	77	91	99	97	122	137	139	152
—		—	—	—		—			42
	563	512	458	435	—	—	_	_	
117	106		80	9 1	86	79	77	83	83
153	188	182	187	175	161	153	140	159	147
43	45	33	44	44	39	30	36	39	48
139	121	148	136	141	176	174	178	171	232
1,252	1,272	1,217	1,153	1,167	757	797	817	865	1,028
		Ins	titute						
0.007	0.040			0.004	~ ~~~	0.407	A 444	0.4.75	A
8,806	8,940	9,105	9,213	9,324	9,270	9,487	9,319	9,163	9,212
		$\begin{array}{cccccccccccccccccccccccccccccccccccc$	$\begin{array}{c ccccccccccccccccccccccccccccccccccc$	$\begin{array}{c ccccccccccccccccccccccccccccccccccc$	$\begin{tabular}{ c c c c c c c c c c c c c c c c c c c$		$ \begin{array}{c c c c c c c c c c c c c c c c c c c $	$ \begin{array}{c c c c c c c c c c c c c c c c c c c $	

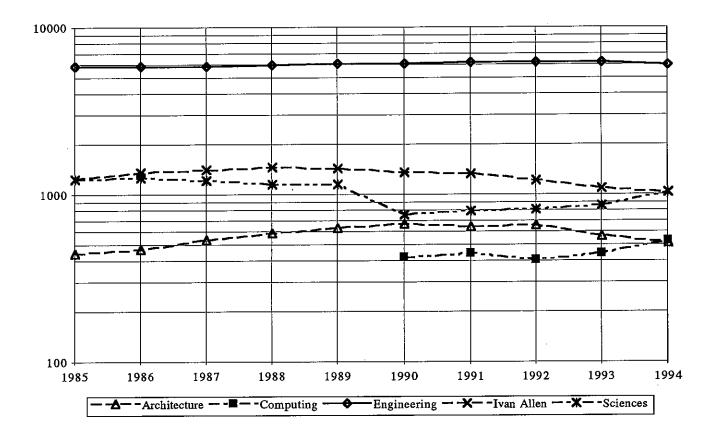


Fig. 2.6 Undergraduate Enrollment by College, Fall Quarters 1985-94

Note: Except for the College of Engineering, data are not directly comparable to previous years due to a major academic restructuring beginning in Fiscal Year 1990. Vertical scale is logarithmic to better display the mix of a large and several smaller numbers.

Gr

ſ

ŗ

ŗ

ľ

ľ

Ľ

[

Ľ

Ľ

[

Ľ

[

[

[

[

[

[

Ĺ

Ľ

C

Ĺ

Ľ

Ľ

[

Ľ

Ľ

Ľ

Ľ

Ľ

Ľ

.

[]
 []

 \Box

School	1985	1986	<u> 1987</u>	1988	1989	1990	1991	1992	1993	1994
			Ar	chitecture	-					
Architecture	_	180	171	174	173	165	171	180	193	192
Building Construction						105			195	171
City Planning		54	65	52	54	54	74	81	98	91
Total Architecture	228	234	236	226	227	220	245	261	291	283
			Co	omputing						
Computer Science					-	182	239	246	233	225
Total Computing	_	_		_	_	182	239	246 246	233	22.
			En	gineering						
Aerospace	114	122	140	162	177	164	174	191	206	240
Ceramic and Materials	15	17	17	20	21	30	25	21	39	4
Chemical	92	90	78	78	73	75	83	86	96	108
Civil	119	153	179	164	190	188	178	212	217	210
Electrical	455	541	572	591	624	667	700	740	807	81
Engineering Science and Mechanics	19	23	17	21	26	25	25	30	25	1
Environmental Engineering	21	24	26	31	34	57	80	90	88	12
Health Systems	—	—	_	_		_	_		_	10
Industrial and Systems	138	169	198	200	198	247	317	299	251	22
Mechanical	231	264	232	224	224	257	311	334	320	314
Metallurgical	31	29	34	31	25	29	36	33	38	- 31
Nuclear and Health Physics	73	69	74	79	78	89	97	122	117	10.
Operations Research	—	—	—		—	_	—	—	—	1
Textiles	6	8	6	3	9	13	19	15	13	
Textile Chemistry	7	5	9	5	3	6	8	5	4	4
Textile Engineering	11	10	14	20	21	35	41	45	45	58
Jndeclared Engineering Total Engineering	1,332	1,524	 1,596	 1,629	 1, 703	1,882	2,094	2,223	2,266	12 2,351
ų u	_,			an Allen	-,	1,002	_,	_,	2,200	2,007
Economics							•	2	0	
Health Technology	_	_	_				2	3	8	24
nformation, Design & Technology	_	_	_			_		_	—	7
Management		168	182	173	185	196	219			33 213
Management Science		108	182	175	192	186	219	232	220	
Public Policy		T	T		_	_	20	32	20	
Technology and Science Policy	_			_	_	59	20 30	52 17	32 8	38
Total Ivan Allen	143	169	183	173	185	245	271	284	268	5 320
			S	ciences						
Applied Biology	30	33	38	39	42	45	42	46	46	40
Themistry	94	90	98	96	98	107	127	115	118	121
Earth and Atmospheric Sciences	53	67	66	68	68	63	69	68	83	68
nformation and Computer Science	228	255	218	180	180					
fathematics	50	48	60	68	64	64	66	90	85	83
hysics	48	68	85	86	84	99	100	113	114	108
sychology	51	53	57	65	67	64	73	82	90	89
echnology and Science Policy	14	13	29	44	47				_	
Indeclared	1	_					1	1	1	C
Total Sciences	569	627	651	646	650	442	478	515	537	509
latal	0.070	0 55 4		stitute	0.777	0.07-	0.005	0.500		
otal	2,272	2,554	2,666	2,674	2,765	2,971	3,327	3,529	3,595	3,688
ource: Office of the Registrar										

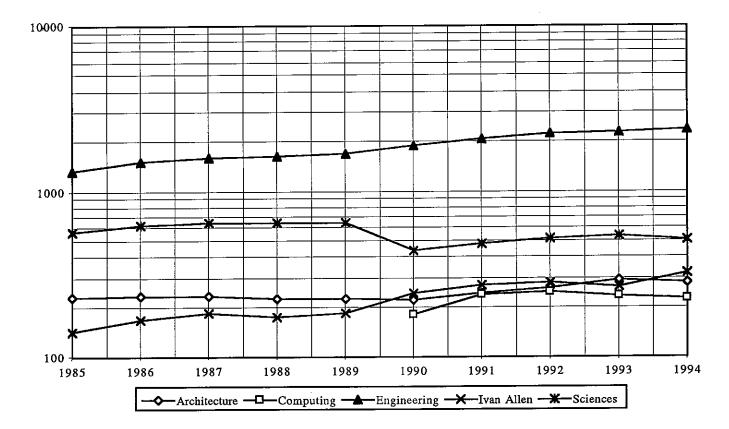


Fig. 2.7 Graduate Enrollment by College, Fall Quarters 1985-94

Note: Except for the College of Engineering, data are not directly comparable to previous years due to a major academic restructuring beginning in Fiscal Year 1990. Vertical scale is logarithmic to better display the mix of a large and several smaller numbers.

x

Gr

{

[

ľ

Ĺ

[

Ľ

[

Ľ

Ľ

Ľ

Ε

C

Ľ

Γ

[

Ľ

Ĺ

Ľ

Γ

С

Ľ

Ľ

Ē

[

E

Ľ

Γ

Ĺ

Γ

[

	Archi	Architecture		Computing		Engineering		Allen	Sciences		Total	
Year	M.S.	Ph.D.	M.S.	Ph.D.	M.S.	Ph.D.	M.S.	Ph.D.	M.S.	Ph.D.	M.S.	Ph.D.
1985	217	9	-	-	979	314	124	7	301	238	1,621	568
1986	217	12	_	-	1,071	416	158	9	313	284	1,759	721
1 987	217	17	_	_	1,034	538	167	11	307	319	1,725	885
1988	205	18	-	-	925	671	156	14	271	349.	1,557	1,052
1989	203	17	_	_	916	757	165	18	245	386	1,529	1,178
1990	191	24	73	109	1,062	797	213	25	103	326	1,642	1,281
1991	211	28	106	120	1,165	908	236	31	105	359	1,823	1,446
1992	143	33	108	126	1,217	995	248	34	105	395	1,821	1,583
1993	254	36	95	128	1,160	1,096	254	36	93	430	1,856	1,726
1994	245	37	85	134	1,165	1,115	274	33	86	413	1.855	1,732

Table 2.19 Graduate Enrollment by Degree Program, Fall Quarters 1985-94*

[]

[]

 \Box

 \Box

 \Box

 \Box

 \Box

[]

[]

 \Box

 \Box

 \Box

 \Box

 \Box

 \Box

 \Box

 \Box

*Includes both full- and part-time Ph.D. and M.S. students; does not include special students.

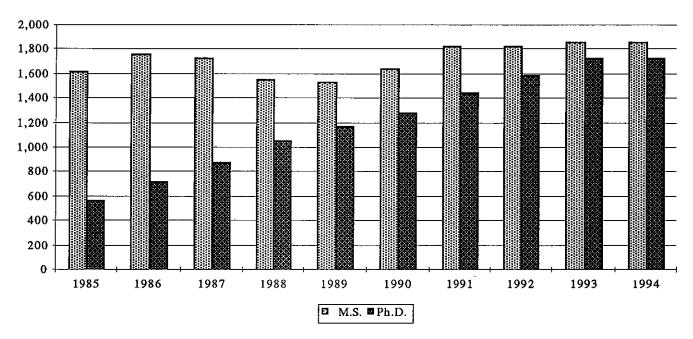


Fig. 2.8 Graduate Enrollment by Degree Program, Fall Quarters 1985-94

ROTC

Army ROTC

Tech's Army ROTC program was one of the original ROTC units established by Congress in June 1916. Today approximately 75 students representing each of Tech's major schools and disciplines participate in a military science curriculum that integrates the classroom with field training experiences. Cadets can volunteer for airborne, air assault, northern warfare, and mountain warfare schools during the summer. Tech's Army ROTC program also supports another 50 students from the following Atlanta-area schools: Morris Brown College, Morehouse College, Spelman College, Clark Atlanta University, Kennesaw College, Southern College of Technology, and Emory University.

In addition to its regular four-year scholarship program, Army ROTC offers two- and three-year competitive scholarships. Students may apply for these scholarships without prior enrollment in the ROTC program. ROTC scholarships pay tuition and academic-related fees plus \$150 per month while the student is enrolled in Military Science. Approximately 35% of Tech's Army ROTC cadets today are under full tuition Army scholarships. Students enrolled in Army ROTC, both scholarship and nonscholarship, may participate in the cooperative degree program.

Army ROTC is available for both men and women. Entry can be made anytime prior to the junior year. The program of instruction consists of two phases: basic and advanced. The basic military course, which normally occurs during freshman and sophomore years, explores the contemporary Army in today's society and provides an introduction to principles of management and leadership. The advanced curriculum focuses on situational leadership, ethics, and American defense policies.

Upon successful completion of ROTC, Tech graduates enter a wide range of officer specialties that maximize individual talents and academic backgrounds. Commissions as a second lieutenant are awarded in most branches of the Army, and these officers go on to serve either the regular (active) Army, the U.S. Army Reserve, or the U.S. Army National Guard.

Navy ROTC

The Navy ROTC Unit at Tech was established in 1926 as one of the six original Naval ROTC Units. The Tech Unit is one of the largest in the country; current enrollment is approximately 73. Non-scholarship Tech students may enroll in the NROTC College Program and compete for scholarships providing up to three years of scholarship benefits. In recent years, all freshmen with a grade point average of 3.0 or higher qualified.

The NROTC Unit places primary emphasis on academic performance. Midshipmen have a strong record of achievement in all aspects of campus life. That tradition carries over into commissioned service as Naval officers. Among many successful graduates who received commissions through the Georgia Tech NROTC Program are RADM Richard Truly, the former director of NASA; William L. Ball III, former secretary of the Navy; John Young, former astronaut; and more than 30 flag and general officers. In keeping with the mission of the NROTC program, Tech graduates are well prepared "...to assume the highest responsibilities of command, citizenship, and government." Traditionally, every graduate of the NROTC program receives a commission in the Navy or Marine Corps and immediately goes on active duty.

Air Force ROTC

The Air Force ROTC program at Georgia Tech has one of the largest cadet corps in the country. It is organized as a group with two squadrons and eight flights. The Georgia Tech unit supplies a leading input of Air Force engineers, with a large representation of both females and minorities. This unit provides the USAF newly commissioned officers for pilot, navigator, missile, and technical billets around the world. The 1994 fall enrollment of 113 students includes 79 Air Force scholarship recipients. This includes 21 females and 47 minority cadets. Four-Year Program: Students entering the four-year program enroll in AFROTC courses in the same manner as they register for other undergraduate courses. Students enrolled in the first two years, the General Military Course (GMC), incur no military obligation unless they are on an AFROTC scholarship. Those students desiring to become commissioned officers must compete for entry into the second two years, the Professional Officers Course (POC), which is normally taken during the last two years of college. Between the sophomore and junior years, cadets normally attend a four-week summer field training session conducted at an Air Force base. Students accepted for the POC become members of the Air Force Reserve and receive a tax-free subsistence allowance of \$100 per month. The GMC covers the development of air power and the contemporary Air Force in the context of U.S. military organization. The POC covers Air Force management and leadership, and American defense policy. Two-Year Program: The two-year program and the last two years of the four-year program are identical in academic content. The basic requirement for entry into this program is that the student must have two academic years remaining in school. This may be at the undergraduate or graduate level or a combination of the two. In addition, candidates must successfully complete a six-week field training course at an Air Force base during the summer preceding their enrollment and be recommended to enter the POC upon their return to campus. AFROTC College Scholarship Program: AFROTC college scholarships are available on a competitive basis to qualified cadets in both programs described above and vary in length from two to four years. Scholarships cover tuition, matriculation, health services, student activity fees, and books. All scholarship cadets also receive the tax-free subsistence allowance of \$100 per month. Eligibility: The Air Force ROTC program at Georgia Tech is open to all students attending a college in the Atlanta area that has a consortium agreement or cross-enrollment agreement with Georgia Tech. Eligible students from all schools are encouraged to apply for scholarships.

Table 2.20 ROTC Scholarships; 1993-94 Academic Year

 Service	#of Students	Total Value	
Air Force ROTC	32	\$265,000	
Army ROTC	45	300,000	
Navy ROTC	73	436,790	

Source: Office of the Commanding Officer; Army ROTC, Navy ROTC, Air Force ROTC

STUDENT PROFILES



Ľ

DISTRIBUTION OF GRADES

College	Α	В	С	D	F	S*	U*	I*	W*	V*
			Į	Undergradu	ate Lower I	Division				
Architecture				_		•••••••••			· ·	<u> </u>
Number	415	488	184	33	19	3	0	11	61	5
Percentage	34.0	40.0	15.0	2.7	1.5	0.2	0.0	0.9	5.0	0.4
Computing										
Number	346	334	144	35	35	12	3	33	93	4
Percentage	33.3	32.1	13.8	3.3	3.3	1.1	0.2	3.1	8.9	0.3
Engineering										
Number	528	473	349	120	83	45	3	15	159	3
Percentage	29.6	26.6	19.6	6.7	4.6	2.5	0.1	0.8	8.9	0.1
Ivan Allen										
Number	1,708	2,322	1,375	368	140	183	29	44	351	54
Percentage	25.9	35.3	20.9	5.5	2.1	2.7	0.4	0.6	5.3	0.8
Sciences										
Number	2,933	2,636	2,101	856	540	535	41	46	384	10
Percentage	29.0	26.1	20.8	8.4	5.3	5.3	0.4	0.4	3.8	0.5
			T	Jndergradu	ate Unner I	Division				
Architecture						717151011				
Number	565	476	246	48	20	27	1	12	64	8
Percentage	38.5	32.4	16.7	3.2	1.3	1.8	0.0	0.8	4.3	0.5
Computing	50.5	22.1	10.7	J.L .	1.5	1.0	0.0	0.0		0.5
Number	238	226	142	37	15	14	1	11	60	32
Percentage	30.6	29.1	18.2	4.7	1.9	1.8	0.1	1.4	7.7	4.1
Engineering	50.0	27.1	10.2	т.,	1.7	1.5	0.1	1.4	1.1	7.1
Number	3,607	3,665	2,191	525	230	94	6	101	674	47
Percentage	32.3	32.8	19.6	4.7	2.0	0.8	0.0	0.9	6.0	0.4
Ivan Allen	54.5	52.0	19.0	4.7	2.0	0.8	0.0	0.9	0.0	0.4
Number	1,653	1,440	618	126	63	76	5	59	218	28
Percentage	38.5	33.5	14.4	2.9	1.4	1.7	0.1	1.3	5.0	28 0.6
Sciences	56.5	55.5	14.4	2.9	1.4	1.7	0.1	1.5	5.0	0.0
Number	1 466	1,536	056	202	121	101	0	25	226	10
	1,466		956 10.4	303	131	121	9	35	336	19
Percentage	29.8	31.2	19.4	6.1	2.6	2.4	0.1	0.7	6.8	0.3
Architecture				G	raduate					
	251	250	24	2	2	110	•	•		
Number	351	358	34	3	3	118	0	9	35	3
Percentage	38.4	39.1	3.7	0.3	0.3	12.9	0.0	0.9	3.8	0.3
Computing						1.00	-		• •	
Number	313	123	12	2	1	163	2	12	28	33
Percentage	45.4	17.8	1.7	0.2	0.1	23.6	0.2	1.7	4.0	4.7
Engineering										
Number	1,835	1,088	168	21	13	1,455	12	345	244	767
Percentage	30.8	18.2	2.8	0.3	0.2	24.4	0.2	5.8	4.1	12.8
van Allen	/	<u> </u>		_						_
Number	677	375	49	0	10	180	1	22	56	86
Percentage	46.4	25.7	3.3	0.0	0.6	12.3	0.0	1.5	3.8	5.9
Sciences										
Number	431	246	75	13	6	619	12	30	62	317
Percentage	23.7	13.5	4.1	0.7	0.3	34.1	0.6	1.6	3.4	17.5

Table 2.21 Student Grades by College, Fall Quarter 1994

[]

[]

 \Box

[]

[]

[]

[]

[]

 \Box

[]

 \Box

 \Box

[]

 \Box

 \Box

*S=Satisfactory Completion of Pass/Fail *U=Unsatisfactory Completion of Pass/Fail *W=Withdrawn

*I=Incomplete

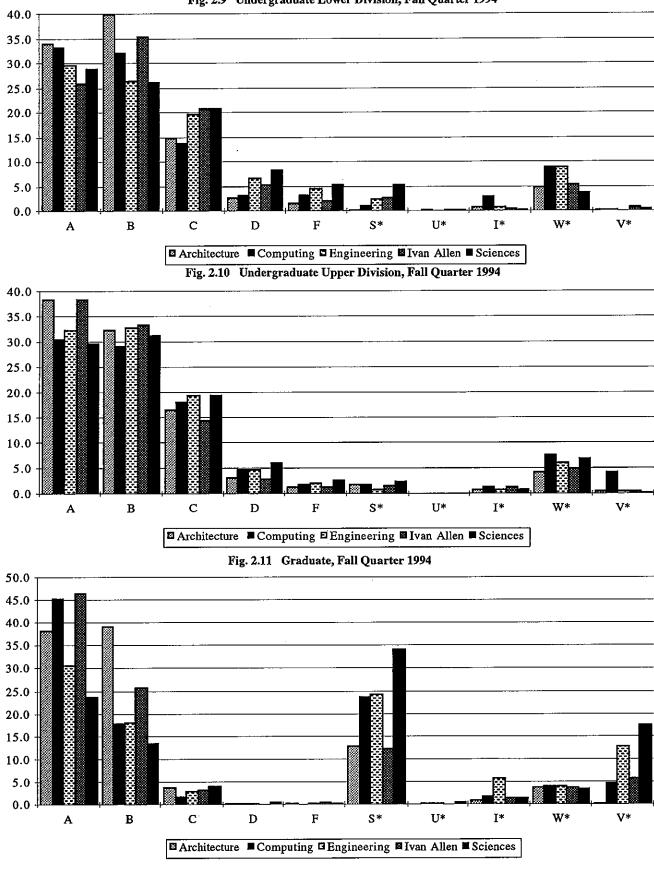
*V=Audit or Thesis

Source: Office of the Registrar

Gr

DISTRIBUTION OF GRADES





Gr

STUDENT PROFILES

CREDIT HOURS

Fiscal Year	Lower Division	Upper Division	Graduate Division	Total	Grad I Division**	Grad II Division**
1041	DIV15104	101 (15)011	Division	10001	DIVIDION	DIVIDION
1993-94	219,894	244,671	161,530	626,095	63,871	97,659
1992-93	228,650	244,288	156,515	629,454	59,958	96,557
1991-92	231,543	236,051	140,855	608,480	53,855	87,030
1990-91	236,652	240,453	129,481	606,586	98,347	31,134
1989-90	239,133	234,613	123,606	597,352	0	0
1988-89	238,317	226,977	123,011	588,305	0	0
1987-88	245,634	223,006	112,553	581,193	0	0
1986-87	235,884	218,091	100,740	554,715	0	0
1985-86	227,939	223,839	72,082	523,860	0	0
1984-85	231,300	226,606	68,948	526.854	0	0

Table 2.22 Student Credit Hours by Division, Fiscal Years 1984-85 to 1993-94

 \Box

 \square

[]

[]

 \Box

 \square

 \Box

 \square

[]

[]

[]

 \Box

 \Box

 \Box

** Reporting of graduate level student credit hours subdivided by IPEDS definitions (Grad I = Program designed for completion with at least 30 credit hours; Grad II =Program designed for completion with at least 60 credit hours) roughly equivalent to Master's and Doctoral levels.

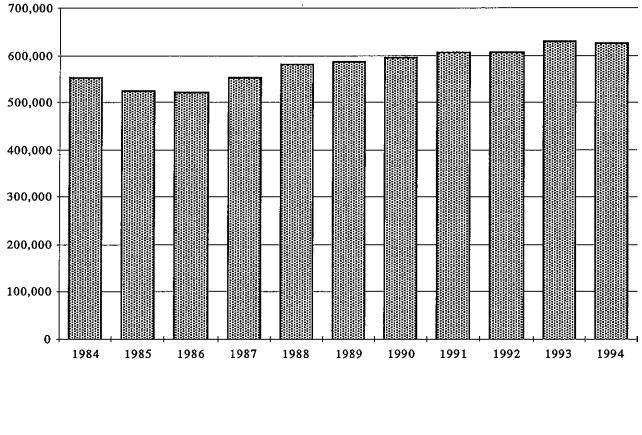
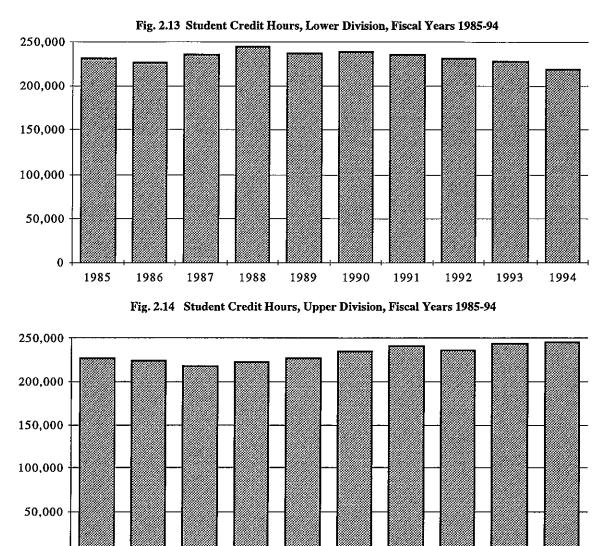
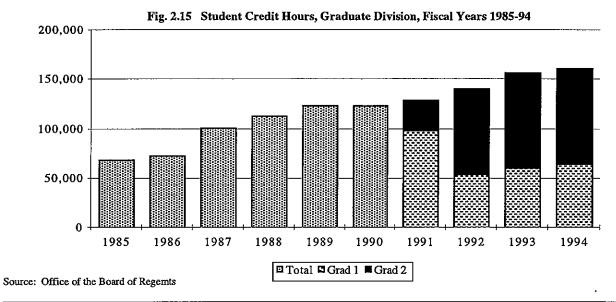


Fig. 2.12 Total Student Credit Hours, Fiscal Years 1985-94

Gr

CREDIT HOURS





1989

1990

1991

1992

1993

1994

Gr

0

1985

1986

1987

1988

STUDENT PROFILES

Since 1912, Georgia Tech has offered a five-year cooperative program to those students who wish to combine career-related experience with classroom studies. The program is the fourth oldest of its kind in the world and the largest optional co-op program in the country. Students who enroll in this program alternate between industrial assignments and classroom studies on a quarterly basis, completing the same course work on the campus that is completed by regular four-year students. Graduates of the program are awarded a degree in their field with the designation "Cooperative Plan."

Professional work experience gives cooperative students an opportunity to develop their career interests, become more confident in their career choices, and gives them an opportunity to develop human relations skills through their work experiences. They are paid for their work in industry and are able to save a portion of their salaries, which can be applied toward educational expenses. More than 500 companies, throughout the U.S. and internationally, participate in the program.

Major	1985	1986	1987	1988	1989	1990	1991	1992	1993	1994
Aerospace Engineering	160	1 77	180	152	123	116	111	128	123	113
Biology	0	5	13	16	19	15	24	32	35	32
Ceramic Engineering	11	13	14	20	17	11	4	5	7	7
Chemical Engineering	183	178	197	203	202	205	232	295	354	343
Chemistry	11	13	11	15	18	18	24	21	28	31
Civil Engineering	80	99	115	146	146	172	208	203	238	280
Computer Engineering	0	0	0	1	35	75	97	101	133	164
Computer Science	195	205	193	187	170	148	149	151	180	204
Earth and Atmospheric Sciences	0	0	0	0	0	0	0	0	2	8
Economics	2	2	3	5	6	5	5	6	6	. 8
Electrical Engineering	753	807	805	776	739	699	672	625	609	609
Engineering Science and Mechanics	s 29	32	25	18	20	16	15	10	14	4
Health Physics	0	5	4	3	1	0	0	0	0	0
Industrial Design	0	0	0	0	0	2	17	29	30	36
Industrial Engineering	220	263	310	323	322	321	338	320	309	323
International Affairs	0	0	0	0	0	0	0	15	22	27
Management	110	138	155	157	165	169	183	166	143	118
Management Science	14	10	10	10	. 11	14	9	11	13	10
Materials Engineering	0	0	0	6	13	18	32	29	27	23
Mathematics	11	13	11	14	14	13	12	10	10	11
Mechanical Engineering	376	397	426	456	506	536	610	617	511	571
Nuclear Engineering	32	36	38	32	32	20	22	21	17	12
Physics	27	27	36	45	40	33	32	33	30	21
Textiles	3	2	3	3	6	7	7	5	6	8
Textile Chemistry	2	5	2	3	5	7	9	8	16	16
Textile Engineering	18	16	12	24	31	35	41	56	61	62
Undecided Engineering College	9	28	12	78	85	94	75	96	189	124
Undecided Ivan Allen College	0	4	1	7	15	13	10	15	8	5
Undecided Sciences College	0	0	0	0	0	0	0	0	11	17
Undeclared	0	0	0	0	0	0	0	0	0	0
Total	2,246	2,475	2,576	2,701	2,747	2,769	2,944	3,015	3,132	3,187

Table 2.23	Undergraduate Coor	perativye Program	Enrollment by Majo	r, Fiscal Years 1985-1994
10010 1000	ower Suncente over	ber mer to a robe mile		,

Prior to 1990, Undecided Ivan Allen = Undecided Management Prior to 1990, Undecided Sciences = Undecided COSALS (College of Sciences and Liberal Studies)

Prior to 1987, Management = Industrial Management

Table 2.24 Undergraduate Co	operative i	rrogram	<u>summary</u> ,	, Fiscal Yea	ars 1965-9	4				
	1985	1986	1987	1988	1989	1990	1991	1992	1993	1994
Cumulative Enrollment Student Graduates	2,598 357	2,786 305	2,974 367	3,093 373	3,150 305	3,246 325	3,568 360	3,571 416	3,648 468	3,683 409

Source: Office of the Director, Cooperative Division

Gr

GRADUATE COOPERATIVE PROGRAM

The Graduate Cooperative Program was established in December 1983 and is currently the largest such program in the U.S. for science and engineering. Five-hundred ten (510) students (85 in 1993-94) have received their graduate degrees with Graduate Co-op Program certificates. Enrollment in the program was 474 during 1993-94, including 119 doctoral students. Summary statistics for the program are provided in the table.

Major	1986	1987	1988	<u>1989</u>	1990	1991	1992	1993	1994
Aerospace Engineering	3	6	11	13	20	27	24	25	18
Architecture	0	0	3	2	2	4	12	13	24
Biology	0	1	3	1	0	· 1	2	3	4
Chemical Engineering	8	8	6	4	4	3	1	5	4
Chemistry	0	2	3	2	2	2	1	5	6
Civil Engineering	6	6	11	13	25	41	49	31	21
City Planning	_			_	3	4	7	19	4
Earth and Atmospheric Sciences	1	1	2	6	8	10	10	5	2
Electrical Engineering	25	37	99	102	126	126	147	155	148
Engineering Science and Mechanics	3	5	4	11	12	10	13	10	1
Environmental Engineering	0	0	0	0	0	0	0	0	11
Health Physics	0	0	0	0	0	0	0	0	2
Information and Computer Sciences	0	3	20	23	36	51	42	55	50
Industrial and Systems Engineering	11	13	27	31	44	75	84	68	43
Mechanical Engineering	30	36	59	51	46	47	66	79	65
Nuclear Engineering	2	1	· 1	2	3	2	4	4	2
Materials Engineering	0	0	4	2	3	3	3	8	4
Mathematics	5	5	6	8	5	5	3	5	8
Metallurgical Engineering	1	1	0	0	0	0	0	0	2
Management	6	13	26	33	39	38	33	28	27
Physics	5	8	11	9	13	12	15	16	9
Psychology	0	0	2	1	5	12	15	19	14
Technology and Science Policy	0	0	4	5	3	5	3	4	7
Textiles	2	2	4	1	5	8	6	8	3
Total	108	148	306	320	404	486	540	565	474

Table 2.25	Graduate Cooperative Program	Encollment by Major	Fiscal Vears 1986-94
1 adie 4.45	Graduate Cooperative rrogram	I Daronnent by Majo	, riscar 1 cars 1200-24

Table 2.26 Graduate Cooperative Program Summary, Fiscal Years 1986-94

_		•••							
	1986	1987	1988	1989	1990	1991	1992	1993	1994
Applicants	1 21	142	180	126	245	265	375	391	344
Admissions	92	138	149	121	234	249	360	380	332
Placements	54	59	90	179	216	253	242	317	256
Companies for above placements	46	32	49	78	85	141	135	148	150

Source: Office of the Associate Vice President for Graduate Studies and Research

Gr

College	1985	1986	1987	1988	1989	1990	1991	1992	1993	1994
Architecture	[.] 77	82	69	78	98	104	103	84	164	123
Building Construction	0	22	12	22	30	22	25	23	28	31
Industrial Design	0	5	17	10	13	20	12	12	11	23
Architecture	0	55	40	46	55	62	66	49	125	69
Computing	**	**	**	**	**	**	92	97	87	70
Information and Computer Science	**	**	**	**	**	**	92	97	87	70
Engineering	1,243	1,193	1,083	1,062	1,031	1,144	1,145	1,207	1,234	1,226
Aerospace	89	106	83	97	87	94	72	64	63	52
Ceramic	8	13	8	9	8	6	7	1	1	4
Chemical	165	102	91	67	67	55	58	72	84	80
Civil	92	95	95	88	97	123	98	116	125	145
Computer	0	0	0	1	8	10	16	14	19	39
Electrical	362	357	353	336	293	343	297	302	333	304
Engineering Science and Mechanic	s 13	18	11	9	6	9	11	7	12	10
Health Systems	11	3	0	0	1	0	0	0	0	0
Industrial and Systems	190	192	189	203	227	218	280	254	256	215
Materials	0	0	1	0	0	3	10	12	16	25
Mechanical	274	250	210	215	208	244	259	331	282	309
Nuclear and Health Physics	21	41	19	24	15	21	14	7	7	12
Textiles	18	6	10	3	4	8	7	8	11	10
Textile Chemistry	0	2	3	1	5	2	3	5	6	5
Textile Engineering	0	8	10	9	5	8	13	14	19	16
Ivan Allen	275	322	349	338	382	406	355	369	362	347
Economics	0	5	4	7	12	15	13	16	7	6
History, Technology, and Society	0	0	0	0	0	0	1	1	2	11
Industrial Management	0	202	204	0	0	0	0	0	0	0
International Affairs	0	0	0	0	0	0	0	7	37	37
Management	0	62	100	306	355	376	330	336	300	285
Management Science	0	53	41	25	15	15	11	8	13	5
Science, Technology, and Culture	0	0	0	0	0	0	0	1	3	3
Sciences	194	190	208	227	200	193	134	127	127	119
Applied Biology	11	16	22	24	16	24	31	45	46	33
Applied Physics	_	21	22	26	23	13	17	14	8	13
Chemistry	15	12	15	14	20	17	29	22	29	24
Earth and Atmospheric Sciences	0	0	0	0	0	0	0	0	0	1
Information and Computer Science	121	99	106	103	94	88	0	0	0	0
Mathematics	7	17	13	24	15	11	17	18	13	13
Physics	31	15	13	23	25	26	28	17	24	27
Psychology	9	10	17	13	7	14	12	11	7	8

** Effective FY 1990 Information and Computer Science in the College of Sciences and Liberal Studies (COSALS) became Computer Science in the College of Computing.

Except for the College of Engineering, data are not directly comparable to previous years due to a major academic restructuring beginning in Fiscal Year 1990.

G

College	1985	1986	1987	1988	1989	1990	1991	1992	1993	1994
Architecture	68	71	68	66	76	64	68	51	72	81
Architecture	_	53	50	40	53	42	46	30	47	37
City Planning	<u> </u>	18	`18	26	23	22	22	21	25	39
Undeclared Architecture	—	—	—	—			—		—	5
Computing	**	**	**	**	**	**	57	53	69	65
Information and Computer Science	ence **	**	**	**	**	**	57	53	69	65
Engineering	442	451	487	509	512	519	562	579	723	721
Aerospace	25	23	32	29	46	51	57	49	57	70
Ceramic	5	4	2	2	4	1	4	3	7	6
Chemical	27	24	21	13	10	4	7	8	9	13
Civil	64	50	40	52	57	61	68	53	101	90
Electrical	160	147	202	228	179	209	231	203	224	252
Engineering Science and Mech		7	3	7	3	5	5	4	5	6
Environmental		3	4	1	6	10	6	14	25	34
Industrial		18	26	22	24	21	36	48	64	44
Industrial and Systems	49	5	9	16	23	20	15	30	24	22
Health Systems	6	5	8	6	8	4	7	10	19	11
Materials	_	3			_	_		_		1
Mechanical	72	92 .	92	81	69	68	66	86	105	85
Metallurgical		10	6	3	8	3	5	3	7	8
Nuclear	—	16	8	4	6	14	8	8	4	3
Nuclear and Health Physics	18		_				_	_		_
Operations Research		16	17	18	26	23	22	23	24	25
Polymers	_	1	2	1	7	3	2	2	1	4
Health Physics	_	21	11	15	29	13	14	14	25	27
Statistics		5	1	13	4	2	2	6	6	5
Textiles	6		1	2		1	1	5	7	3
Textile Engineering	_	1	2	8	3	6	6	3	, 9	8
Textile Chemistry	—	T	L	0	5	U	U	J	3	4
Textule Chemistry	—	—	_	_	_		-		—	4
Ivan Allen	55	61	59	78	69	84	72	92	119	102
Economics	<u> </u>	—	—	—	—	—	1	1	6	4
History of Technology	—	—	—	—	—			—		1
Management	<u> </u>	61	59	78	69	84	69	81	100	91
Public Policy	—	—	—	—	—	—	2	10	13	6
Sciences	113	127	121	147	140	124	63	56	65	92
Applied Biology	4	1	1	2	5	4	3	6	0	9
Applied Physics	_	4	2	13	7	6	4	4	4	6
Chemistry	4	4	2	6	10	9	7	9	13	12
Earth and Atmospheric Science	es 16	8	6	12	10	12	8	9	9	17
Information And Computer Sci		78	75	79	72	40	**	**	**	**
Mathematics	5	13	10	9	11	15	13	5	12	12
Physics	13	11	15	12	8	15	10	15	18	15
Psychology	3	4	6	7	7	8	13	8	7	15
							***	***	***	***
Social Sciences	2	4		0	/	11	ጥጥጥ	4-4-4-	4.4.4.	
Social Sciences Statistics	2	4	3 1	6 1	7 3	11 4	1		2	6

Table 2.28 Master's Degrees Conferred by College, Fiscal Years 1985-94

** Effective FY 1990 Information and Computer Science in the College of Sciences and Liberal Studies (COSALS) became Computer Science in the College of Computing.

Except for the College of Engineering, data are not directly comparable to previous years due to a major academic restructuring beginning in Fiscal Year 1990.

Source: Office of the Registrar



ſ

[

[

[

Γ

[

[

Ľ

[

Ľ

[

[

Ľ

Ľ

Γ

Ľ

Γ

Γ

Γ

Ľ

Ľ

Ľ

[

Ľ

Ľ

Γ

Ľ

Ľ

Γ

Table 2.29	Doctoral Degrees	Conferred by	College, Fisc	al Years 1985-94
------------	-------------------------	--------------	---------------	------------------

College	1985	1986	1987	1988	1989	1990	1991	1992	1993	1994
Architecture	_		_	1	3	2	2	1	7	6
Architecture		—	_	1	3	2	2	1	7	6
Computing	**	**	**	**	**	**	12	8	15	9
Information and Computer Science	**	**	**	**	**	**	12	8	15	9
Ingineering	35	54	45	63	81	81	104	129	124	140
Aerospace	7	7	11	8	19	15	15	20	15	17
Ceramic	1	1	2	1	1	1	3	1	1	2
Chemical	4	12	5	17	8	8	9	8	12	8
Civil	4	6	2	4	6	2	8	3	11	12
Electrical	7	11	3	7	12	28	33	48	31	46
Engineering Science and Mechanic	s —	2	2	1	3	0	1	2	3	1
Environmental			_	2	2	0	_		_	1
Industrial		8	7	9	7	9	7	16	20	12
Industrial and Systems	7	_	_	_	_	_	_		_	
Metallurgical		1	2	1	3	4	4	3	3	5
Mechanical	2	6	7	10	17	11	16	23	24	29
Nuclear	_		4	1	3	2	7	3	3	6
Nuclear and Health Physics	2	_	_	_	_	_		_	_	_
Textiles	1	—	—		<u> </u>	_	_	_	—	
Textile Engineering			—	2	—	1	1	2	1	1
van Allen	1	1	1	2	2	1	2	3	4	5
Industrial Management	<u> </u>	1	—			_	_	_	—	
Management		—	1	2	2	1	2	3	4	5
ciences	29	28	42	31	39	30	36	47	46	42
Biology			2	2	3	0	6	3	4	7
Chemistry	13	14	11	16	13	6	8	14	17	13
Earth and Atmosphere			—		—	<u> </u>	_	_		1
Geophysical Sciences	2	5	5	1	5	7	6	7	5	4
Mathematics	2	1	4	1	4	4	1	7	5	6
Information and Computer Science	2	2	7	6	9	6	**	**	**	**
Physics	5	2	8	2	2	4	9	12	9	5
Psychology	5	4	5	3	3	3	6	4	6	6

Table 2.30 Total Degrees Granted through Spring Quarter1994

· · · · · · · · · · · · · · · · · · ·	Degree	Number Granted	
	Bachelor's	72,415	
	Master's	19,998	
	Doctoral	2,699	
	Overall	95,112	•

** Effective FY 1990 Information and Computer Science in the College of Sciences and Liberal Studies (COSALS) became Computer Science in the College of Computing.

Except for the College of Engineering, data are not directly comparable to previous years due to a major academic restructuring beginning in Fiscal Year 1990.

Gr

College	1985	1986	1987	1988	1989	1990	1991	1992	1993	1994
Architecture	145	153	137	156	177	170	173	136	243	210
Bachelor's	77	82	69	78	98	104	103	84	164	123
Master's	68	71	68	77	76	64	68	51	72	81
Doctoral	0	0	0	1	3	2	2	1	7	6
Computing	0	0	0	0	0	0	161	158	171	144
Bachelor's	0	0	0	0	0	0	92	97	87	70
Master's	0	0	0	0	0	0	57	53	69	65
Doctoral	0	0	0	0	0	0	12	8	15	9
Engineering	1,720	1,698	1,615	1,634	1,624	1,744	1,811	1,915	2,082	2,087
Bachelor's	1,243	1,193	1,083	1,062	1,031	1,144	1,145	1,207	1,235	1,226
Master's	442	451	487	509	512	519	562	579	723	721
Doctoral	35	54	45	63	81	81	104	129	124	140
Ivan Allen	331	384	409	418	453	491	429	464	485	454
Bachelor's	275	322	349	338	382	406	355	369	362	347
Master's	55	61	59	78	69	84	72	92	119	102
Doctoral	1	1	1	2	. 2	1	2	3	4	5
Science	336	345	371	405	379	347	233	230	232	253
Bachelor's	194	190	208	227	200	193	134	127	121	119
Master's	113	127	121	147	140	124	63	56	65	92
Doctoral	29	28	42	31	39	30	36	47	46	42
Institute Total	2,532	2,580	2,532	2,613	2,633	2,752	2,807	2,903	3,213	3,148
Bachelor's	1,789	1,787	1,709	1,705	1,711	1,847	1,829	1,884	1,969	1,885
Master's	678	710	735	811	797	791	822	831	1048	1,061
Doctoral	65	83	88	97	125	114	156	188	196	202

Table 2.31	Summary of Degrees	Conferred, by College	e and Degree, Fiscal Years 1985-94
------------	--------------------	-----------------------	------------------------------------

Except for the College of Engineering, data are not directly comparable to previous years due to a major academic restructuring beginning in Fiscal Year 1990.

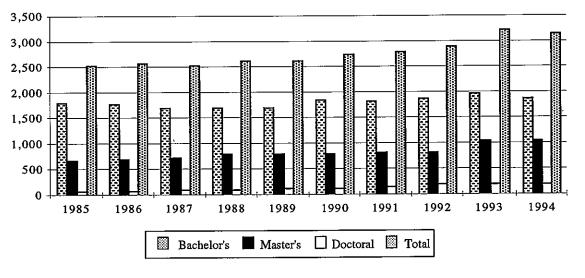


Fig. 2.16 Total Degrees Conferred, Fiscal Years 1985-94

Source: Office of the Registrar

Gr

L

	Nonr	esident	B	lack	Na	tive						
	Al	iens	Non-H	Iispanic	Ame	rican	As	ian	His	panic	W	hite
College	Μ	F	Μ	F	Μ	F	М	F	М	F	M	F
					Ba	chelor's						
Architecture	1	1	4	3	0	0	6	2	0	2	76	28
Computing	1	1	2	2	0	0	3	0	2	1	48	10
Ingineering	36	4	47	50	1	0	92	16	26	5	776	173
van Allen	1	0	13	10	0	0	1	8	4	3	190	117
ciences	2	2	2	1	0	0	4	5	0	2	56	45
'otal	41	8	68	66	1	0	106	31	32	13	1,146	373
					М	aster's						
rchitecture	8	1	2	1	0	0	0	3	2	2	45	17
omputing	24	8	2	2	0	0	3	0	• 0	0	22	4
ngineering	119	18	35	15	0	0	58	11	23	4	376	62
van Allen	8	4	2	2	0	0	2	0	0	0	58	26
ciences	12	5	2	3	0	0	1	2	1	1	· 40	25
otal	171	36	43	23	0	0	64	16	26	7	541	134
					D	octoral						
rchitecture	2	0	0	0	0	1	2	0	0	0	1	0
omputing	6	0	0	1	0	0	0	0	1	0	1	0
ngineering	63	4	5	0	0	0	4	2	1	0	50	11
van Allen	1	0	0	0	0	0	0	0	0	1	3	0
ciences	9	5	4	0	0	0	0	0	0	0	13	11
otal	81	9	9	1	0	1	6	2	2	1	68	22
					Ins	stitute						
otal Institute	293	53	120	90	1	1	176	49	60	21	1,755	529

.

	(2) 0 0 1 0 0 0 0 0 0	(3) 0 0 0 0 0
Atkinson 0 0 0 Fannin 0 0 Paulding 4 Bacon 1 0 0 Fayette 15 0 1 Peach 5 Baker 0 1 0 Floyd 10 2 0 Pickens 1 Baldwin 7 2 1 Forsyth 5 1 1 Pierce 0 Banks 1 0 0 Franklin 1 0 0 Pike 2	0 0 1 0 0 0	0 0 0 0
Atkinson 0 0 0 Fannin 0 0 Paulding 4 Bacon 1 0 0 Fayette 15 0 1 Peach 5 Baker 0 1 0 Floyd 10 2 0 Pickens 1 Baldwin 7 2 1 Forsyth 5 1 1 Pierce 0 Banks 1 0 0 Franklin 1 0 0 Pike 2	0 1 0 0 0	0 0 0
Baker 0 1 0 Floyd 10 2 0 Pickens 1 Baldwin 7 2 1 Forsyth 5 1 1 Pierce 0 Banks 1 0 0 Franklin 1 0 0 Pike 2	1 0 0 0	0 0
Baldwin721Forsyth511Pierce0Banks100Franklin100Pike2	0 0 0	0
Baldwin721Forsyth511Pierce0Banks100Franklin100Pike2	0 0	
	0	~
	-	0
Barrow 1 1 0 Fulton 204 104 18 Polk 2	0	0
Bartow 8 4 0 Gilmer 1 0 0 Pulaski 2		0
Ben Hill 2 0 0 Glascock 0 0 0 Putnam 1	0	0
Berrien 2 0 0 Glynn 4 1 0 Quitman 0	0	0
Bibb 19 3 0 Gordon 8 1 0 Rabun 4	0	0
Bleckley 2 0 0 Grady 2 1 0 Randolph 0	0	1
Brantley 1 0 0 Greene 1 0 0 Richmond 21	6	1
Brooks 1 0 0 Gwinnett 148 51 6 Rockdale 23	1	0
Bryan 1 3 0 Habersham 2 1 0 Schley 0	0	0
Bulloch 2 1 1 Hall 22 1 0 Screven 3	0	0
Burke 0 0 0 Hancock 0 0 0 Seminole 2	0	0
Butts 1 1 0 Haralson 0 2 0 Spalding 2	0	0
Calhoun 2 0 0 Harris 0 2 0 Stephens 2	1	0
Camden 2 0 0 Hart 2 0 0 Stewart 0	1	0
Candler 0 0 0 Heard 0 0 Sumter 2	1	0
Carroll 13 1 0 Henry 10 0 Talbot 0	0	0
Catoosa 8 1 0 Houston 7 4 0 Taliaferro 0	0	0
Charlton 1 0 0 Jackson 3 0 0 Tattnall 5	0	0
Chatham 24 2 2 Jasper 0 0 0 Taylor 0	0	0
Chattahoochee 0 0 0 Jeff Davis 1 0 0 Telfair 1	0	0
Chattooga 1 0 0 Jefferson 2 0 0 Terrell 0	0	0
Cherokee 15 8 2 Jenkins 1 0 0 Thomas 3	0	0
Clarke 4 3 1 Johnson 0 0 0 Tift 7	0	0
Clay 1 0 0 Jones 3 1 0 Toombs 6	0	0
Clayton 35 5 0 Lamar 1 0 0 Towns 2	0	0
Clinch 1 0 0 Lanier 0 0 0 Treutlen 1	0	0
Cobb 213 50 8 Laurens 4 0 0 Troup 8	1	0
Coffee 3 1 0 Lee 0 0 Turner 0	0	0
Colquitt 2 0 0 Liberty 1 0 0 Twiggs 0	0	0
Columbia 20 6 0 Lincoln 1 1 0 Union 0	1	0
Cook 1 1 0 Long 1 0 0 Upson 7	0	0
Coweta 13 3 0 Lowndes 10 1 1 Walker 3	1	0
Crawford 1 0 0 Lumpkin 3 0 0 Walton 3	0	0
Crisp 0 0 0 Madison 1 0 0 Ware 5	1	0
Dade 0 0 0 Marion 1 0 0 Warren 1	0	0
Dawson 1 0 0 McDuffie 3 0 0 Washington 2	0	0
Decatur 3 1 0 McIntosh 2 0 0 Wayne 1	0	0
DeKalb 194 95 8 Meriwether 0 0 0 Webster 0	0	0
Dodge 2 0 0 Miller 0 0 0 Wheeler 1	0	0
Dooly 0 0 0 Mitchell 0 0 0 White 0	0	0
Dougherty 15 0 1 Monroe 0 0 0 Whitfield 10	0	0
Douglas 10 3 0 Montgomery 0 0 0 Wilcox 1	0	0
Early 0 0 0 Morgan 1 1 0 Wilkes 2	0	0
Echols 0 0 0 Murray 0 1 0 Wilkinson 1	0	0
Effingham 3 1 1 Muscogee 16 5 1 Worth 1	0	0
Elbert 0 1 0 Newton 5 1 0		
Emanuel 3 0 0 Oconee 2 0 0 Total 1,290	371	52

Table 2.33 Degrees Conferred by Georgia County of Residence, Summer Quarter 1993- Spring Quarter 1994

Note: Column headings are as follows: (1) Bachelor's; (2) Máster's; and (3) Doctoral.

Source: Office of the Registrar



Ľ

Γ

Γ

Ľ

[

[

Ľ

Ľ

Γ

Γ

Γ

Γ

Γ

Γ

Γ

Γ

Γ

Ľ

Ľ

Ľ

Γ

[

5

Γ

Ľ

Γ

Ē

Γ

Γ

Γ

State	(1)	(2)	(3)	State	(1)	(2)	(3)
Alabama	34	28	3	Nevada	1	0	0
Alaska	3	0	0	New Hampshire	1	1	0
Arizona	0	4	0	New Jersey	18	32	1
Arkansas	3	1	0	New Mexico	5	3	2
California	6	17	2	New York	28	19	1
Colorado	2	4	0	North Carolina	38	25	2
Connecticut	4	8	0	North Dakota	0	0	1
Delaware	4	4	0	Ohio	14	11	2
District of Columbia	0	1	2	Oklahoma	2	3	0
Florida	127	68	7	Oregon	1	3	0
Georgia	1,290	371	52	Pennsylvania	19	18	3
Hawaii	2	1	0	Rhode Island	1	2	1
Idaho	0	1	0	South Carolina	48	23	2
Illinois	4	19	1	South Dakota	0	0	0
Indiana	4	4	4	Tennessee	53	38	3
lowa	0	1	1	Texas	13	9	4
Kansas	1	0	0	Utah	0	2	0
Kentucky	13	18	0	Vermont	0	2	0
Louisiana	11	3	3	Virginia	21	22	2
Maine	1	1	0	Washington	2	4	ō
Maryland	16	15	0	West Virginia	6	2	Ō
Massachusetts	8	13	1	Wisconsin	0	1	0
Michigan	7	11	1	Wyoming	0	Ō	Ō
Minnesota	2	5	0	Other U.S. Territories & Pe	ossessions	-	_
Mississippi	3	13	1	Puerto Rico	10	13	2
Missouri	7	10	2	Virgin Islands	1	0	ō
Viontana	1	0	0	O	-	-	2
Nebraska	1	1	1	Total	1,835	855	107

Table 2.34 Degrees Conferred by State of Residence, Summer Quarter 1993 - Spring Quarter 1994

Note: Column headings are as follows: (1) Bachelor's; (2) Master's; and (3) Doctoral.

G

E

[

Ľ

[

Ľ

[

Ľ

Ľ

[

Ľ

Ľ

Γ

Ľ

Ľ

[

Ľ

Ľ

Ľ

Г

Γ

[

[

Γ

Ľ

Ľ

[

[

Ľ

[

Ľ

Ľ

Ľ

Gr

Country	(1)	(2)	(3)	Country	(1)	(2)	(3)
Anneting	0	1	0	Italy	0	1	0
Argentina Austria	Ö	0	ŏ	Jamaica	0	1	0
	1	Ő	1	Japan	4	11	2
Bangladesh	0	Ő	1	Kenya	0	0	0
Belgium Belize	1	ŏ	ô	Republic of Korea	3	6	11
Brazil	0	1	2	Kuwait	0	2	1
	õ	1	1	Lebanon	9	5	2
Burma Cameroon	1	0	0	Malaysia	1	1	1
	0	2	1	Mexico	0	4	1
Canada Chile	1	0	Ô	Netherlands W. Indies	1	0	0
	1	36	16	Nicaragua	1	0	0
China Triang Depublic of China	1	13	7	Nigeria	0	1	1
Taiwan Republic of China	0	6	1	Norway	1	1	0
Colombia	1	0	0	Pakistan	3	10	4
Costa Rica	0,	1	0	Panama	2	0	0
Czechoslovakia	Ő	2	0	Peru	1	0	1
Dominican Republic	1	0	0	Philippines	1	1	0
Ecuador -	1	1	0	Qatar	ō	1	0
England	0	0	1	Romania	0	1	0
Ethiopia	1	19	3	Saudi Arabia	0	1	1
France	0	19	1	Singapore	0	2	1
Federal Republic of Germany	-	0	1	South Africa	Ō	0	1
Ghana	0	1	0	Spain	3	4	1
Great Britain	1	1	2	Sri Lanka	1	1	1
Greece	0	0	0	Syrian Arab Republic	ō	1	0
Guatemala	1		0	Thailand	0	5	1
Guyana	0	1		Tunisia	Õ	0	3
Hong Kong	0	4 31	1	Turkey	1	1	1
India	1		9	USSR	0	3	Ō
Indonesia	Ţ	5	1	Venezuela	0	4	ŏ
Islamic Republic of Iran	L	0	5	Zimbabwe	2	ò	ŏ
Israel	0	0	2	Zimbabwe	4	v	
				Total	50	206	91

Table 2.35 Degrees Conferred by Country of Residence, Summer Quarter 1993 - Spring Quarter 1994

Note: Column headings are as follows: (1) Bachelor's; (2) Master's; and (3) Doctoral.

Source: Office of the Registrar

STUDENT PROFILES

.

CAREER SERVICES

The Office of Career Services (formerly Student Placement) is located in the Bill Moore Student Success Center. The Office serves the Georgia Tech community with a variety of placement services, including opportunities for full-time, as well as part-time, temporary, and summer employment. One of the primary objectives of the Office is to assist students in determining their career objectives and in attaining career and employment goals. The center conducts workshops and seminars on a variety of career related subjects-interviewing skills, resume preparation, networking, etc. A library that includes information on specific employers, governmental services, and employment-related publications is maintained at the Career Services Center. Also, the Office keeps local and national salary data, employment patterns of Georgia Tech graduates (employers, types of positions, and work locations), and graduate and professional school information. In addition, the Office issues a resume book and maintains an open resume file for employer review.

Assistance is available to employers in the planning, implementation, and administration of programs that encourage effective corporatecampus relations at Georgia Tech.

Over 400 employers recruited on-campus with the Career Services Center. These employers represent a substantial number of the Fortune 500 corporations, as well as many state and regional organizations. Last year over 11,000 interviews were conducted by over 1,200 recruiters from these employers. These are the lowest numbers in recent years reflecting the general downturn in the economy.

Table 2.36	Top Interviewing Companies, Fiscal Years 1991-94
-------------------	--

Company	Company	Company
<u>1991-92</u>	1992-93	1993-94
Motorola, Inc.	Motorola, Inc.	Motorola, Inc.
Procter and Gamble	Procter and Gamble	Milliken and Co.
General Electric Co.	General Electric Co.	Schlumberger
Schlumberger	International Paper	International Paper
E-Systems	Schlumberger	NCR Corporation
United Technologies	Milliken and Co.	General Electric Co.
Milliken and Co.	Andersen Consulting	Texas Instruments
Florida Power and Light	Michelin Tire Company	Procter & Gamble
Michelin Tire Company	NCR Corporation	Ford Motor Company
Westinghouse	Texas Instruments	Michelin Tire Company

 \Box

G

CAREER SERVICES

Table 2.37 Dollar a	and Percent Change of Repor	rted Starting Monthly Sala	ries, Fiscal Years 1992-94	
Degree	1992-93	1993-94	Percent Change	
Overall	\$3,054	\$2,994	-	
Bachelor's	\$2,857	\$2,734	-	
Master's	\$3,283	\$3,437	+	
Doctoral	\$4,325	\$4,145	-	

Table 2.38 Average Reported Starting Monthly Salaries by College and Degree, Fiscal Year 1993-94

	<u> </u>		<i>o</i> ,	
College	Overall	Bachelor's	Master's	Doctoral
Architecture	\$2,308	\$2,288	\$2,667	N/A
Computing	\$3,278	\$2,813	\$3,962	\$3,956
Engineering	\$3,057	\$2,825	\$3,427	\$4,492
Ivan Allen	\$2,680	\$2,318	\$3,389	N/A
Sciences	\$2,768	\$2,546	\$2,734	\$3,240

Table 2.39 Reported Starting Monthly Salaries by Major and Degree, Fiscal Year 1993-94

Major	Degree	No. Offers	High	Low	Average
Aerospace Engineering					
1 0 0	Bachelor's	6	\$3,167	\$2,167	\$2,833
	Master's	7	\$5,317	\$1,833	\$3,179
Architecture					
	Bachelor's	6	\$3,326	\$1,600	\$2,460
Biology					
	Bachelor's	4	\$2,167	\$1,600	\$1,962
Building Construction			·	-	
-	Bachelor's	3	\$2,750	\$1,833	\$2,222
Chemical Engineering				·	·
	Bachelor's	23	\$3,625	\$2,167	\$3,286
Chemistry					
·	Bachelor's	6	\$3,625	\$1,500	\$2,800
	Doctoral	4	\$4,667	\$1,667	\$3,608
Civil Engineering					
	Bachelor's	34	\$3,358	\$1,300	\$2,485
	Master's	9	\$4,500	\$2,250	\$2,787
Computer Engineering					
	Bachelor's	6	\$3,750	\$1,900	\$3,011
Computer Science					
-	Bachelor's	25	\$3,334	\$2,000	\$2,813
	Master's	14	\$5,760	\$2,668	\$3,962
	Doctoral	3	\$5,000	\$2,700	\$3,956
Electrical Engineering					
	Bachelor's	60	\$5,232	\$1,560	\$2,924
	Master's	57	\$5,617	\$1,500	\$3,396
	Doctoral	7	\$6,667	\$3,000	\$4,631

Source: Office of the Director, Career Services

STUDENT PROFILES

G

[

[

[

[

Ĺ

CAREER SERVICES

Table 2.39 Reported Starting Monthly Salaries by Major and Degree, Fiscal Year 1993-94 - Continued

Major	Degree	No. Offers	High	Low	Average
Environmental Engineering					
• •	Master's	4	\$3,083	\$3,000	\$3,041
Health Physics					40,012
•	Master's	5	\$3,100	\$2,500	\$2,800
Industrial and Systems Engineering				+_,	42,000
· · · · ·	Bachelor's	67	\$3,750	\$2,000	\$2,790
	Master's	10	\$3,916	\$2,833	\$3,315
	Doctoral	5	\$5,000	\$4,800	\$4,925
Management		-		4.1000	4.1720
U U	Bachelor's	50	\$3,960	\$1,120	\$2,170
	Master's	21	\$5,200	\$2,500	\$3,370
Materials Engineering					40,010
5	Bachelor's	4	\$3,750	\$2,927	\$3,146
Mechanical Engineering		-	40,000	44,541	40,110
0	Bachelor's	94	\$4,500	\$1,560	\$2,960
	Master's	18	\$3,865	\$2,916	\$3,340
	Doctoral	3	\$4,750	\$3,750	\$4,250
Operations Research	• • • • •	-	+ -,	42,700	Ф (<u>,</u> 250
•	Master's	3	\$4,167	\$2,900	\$3,622
Fextiles		5	4 19201	42,200	ψ5,022
	Bachelor's	4	\$3,000	\$2,210	\$2,518

 \Box

[]

<u>الرا</u>

[]


[]

[]

 \Box

 \Box

 \Box



Γ

[

[

Ľ

[

[

Ľ

Ľ

Ľ

[

Ľ

Ĺ

Ľ

Γ

[

Γ

Γ

Ľ

Ľ

Γ

Ľ

[

Γ

Γ

Γ

Γ

Γ

Γ

Faculty/Staff Profiles



QUICK FACTS

Faculty		
Faculty Profile:		
	(20)	
Full-time Teaching Faculty	630	
General Administration	14 56	
Academic Administrators	••	
Librarians	5 23	
On-leave	23 4	
Part-time Faculty	732	
Total	132	
Faculty Profile by Gender:		
	<i>C</i> 4 4	
Male	644	
Female	88 732	
Total	132	
Faculty by Highest Degree:		
Doctoral	666	
Master's	56	
Bachelor's/Other	10	
Total	732	
• Percent Tenured:		
Architecture	69.7%	
Computing	36.1%	
Engineering	59.3%	
Ivan Allen	51.1%	
Sciences	65.0%	
Institute Total	58.1%	
mstrute Total	50.170	
Staff		
Total Employee Profile:		
Executive, Administrative, Managerial	371	
Faculty/Academic	714	
Research Faculty and Other Professionals	1,476	
Clerical and Secretarial	445	
Technical and Paraprofessional	183	
Skilled Crafts	197	
Service and Maintenance	303	
Total	3,689	
	·	

G

[

CHAIRS AND PROFESSORSHIPS

Name of Chair or Professorship	Chair Holder	Department, School or College
College of Comp	outing	
Advanced Telecommunications Chair John P. Imlay Jr. Chair in Computing	John O. Limb Unfilled	College of Computing College of Computing
Ivan Allen College of Management, Pol	icy, and International A	ffairs
Fuller E. Callaway Chair in College of Management	Eugene C. Comiskey	
Hal and John Smith Chair of Small Business Entrepreneurship Melvin Kranzberg Chair in History of Science and Technology	Jeffrey G. Covin	Ivan Allen College Ivan Allen College
(Formerly Fuller E. Callaway Chair)	Bruce Sinclair	History, Technology and Society
Southern Bell Professorship in Communications Policy	William Read	Public Policy
Thomas R. Williams Chair in Business and Management (Formerly First National Bank Endowed Chair)	Cheol S. Eun	Ivan Allen College
College of Scier		
Air Quality Chair	Unfilled	Earth and Atmospheric Sciences
Julius Brown Chair in School of Chemistry	Mostafa A. El-Sayed	Chemistry
Vasser Woolley Chair in the School of Chemistry	Unfilled	Chemistry
College of Engine	ering	
A. Russell Chandler II Chair for Distinguished Faculty in the		
School of Industrial and Systems Engineering	George L. Nemhauser	Industrial and Systems Engineering
3. Mifflin Hood Professorship in Ceramic Engineering	Unfilled	Materials Engineering
Byers Eminent Scholars in Microelectronics	Carl Verber	Electrical Engineering
Coca-Cola Chair in Material Handling and Distribution in the		
School of Industrial and Systems Engineering	Ellis L. Johnson	Industrial and Systems Engineering
	Ben Zinn	Aerospace Engineering
Eugene C. Gwaltney, Jr. Chair in Manufacturing Systems	John A. White	Industrial and Systems Engineering
rank H. Neely Professorship in Nuclear Engineering and Health Physics		Mechanical Engineering
Fuller E. Callaway Chair in Nuclear Engineering and Health Physics	Weston M. Stacey, Jr.	Mechanical Engineering
	Unfilled	Textile Engineering
	Unfilled	Mechanical Engineering
George W. Woodruff Chair in Mechanical Systems	Jerry Ginsberg	Mechanical Engineering
	Roger P. Webb	Electrical Engineering
	William Z. Black	Mechanical Engineering
	S.I. Abdel-Khalik	Mechanical Engineering
	Ajeet Rohatgi	Electrical Engineering
	Charles Eckert	Chemical Engineering
ohn O. McCarty/Audichron Professorship in the School of	John Copeland	Electrical Engineering
Electrical Engineering	Ronald W. Schafer	Electrical Engineering
oseph M. Petit Chair in Electrical Engineering	James Meindl	Electrical Engineering
oseph M. Petit Chair in Materials	Rao Tummala	Electrical Engineering
	Edward Kamen	College of Engineering
ilius Brown Chair in the School of Electrical Engineering	Thomas K. Gaylord	Electrical Engineering
Iorris M. Bryan, Jr. Chair in Mechanical Engineering for		· -
	Steven Danyluk	Mechanical Engineering
· · · · · · · · · · · · · · · · · · ·	Robert M. Nerem	Mechanical Engineering
chumberger Professorship in Microelectronics	Philip E. Allen	Electrical Engineering
ater Quality Chair	Unfilled	Civil Engineering

Source: Office of the Vice Provost, Academic Affairs

FACULTY DEGREES

Number per Institution	Institution
62	Georgia Institute of Technology
43	Massachusetts Institute of Technology
35	University of Illinois, Urbana-Champaign
24	University of California, Berkeley
23	University of Michigan
22	Stanford University; Cornell University
17	University of Pennsylvania
16	Columbia University; Ohio State University
15	University of Wisconsin, Madison
14	Purdue University
12	Emory University
11	Carnegie Mellon University; Harvard University; University of Texas, Austin
10	University of Maryland
9	Princeton University; University of North Carolina, Chapel Hill; University of Florida
8	Brown University; Johns Hopkins University; Northwestern University; University of California, Los Angeles
7	Rice University; Tulane University; University of Southern California
6	California Institute of Technology; Florida State University; Georgia State University; University of Colorado; University of Washington; Washington University
5	Case Western Reserve Institute; North Carolina State University; University of Chicago; University of Georgia; University of Iowa; University of Massachusetts, Amherst; University of Minnesota; University of Rochester
4	Illinois Institute of Technology; Michigan State University; Rutgers University; State University of New York; University of Houston; University of Kansas; University of London, U.K.; University of Pittsburgh; University of Tennessee; University of Virginia
3 and under	100 different institutions

Table 3.2 Institutions Awarding Highest Degrees, as of June 1994

Source: Office of the Vice Provost, Academic Affairs

ſ

ſ

[

[

ſ

ľ

ſ

[

[

ſ

[

Ľ

[

[

[

[

Ĺ

[

[

Ľ

[

[

Ĺ

[

C

Γ

Ľ

Ľ

C

Ľ

[

FACULTY PROFILE

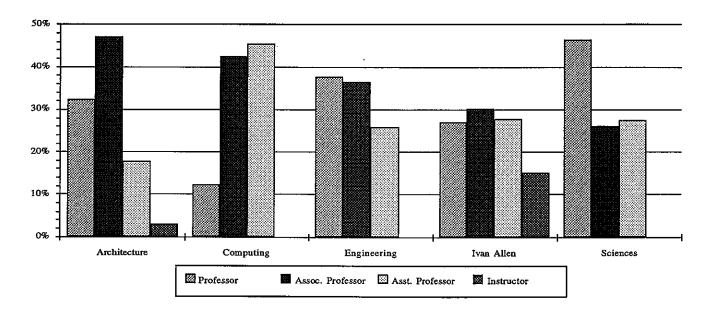
Table 3.3	Academic Facult	y Distribution by	College, as of June	1994

				_ <u>_</u> E	<u> By Rank</u>						
			Ass	sociate	As	sistant					
	Prof	essor	Pro	ofessor	Pro	ofessor	\mathbf{L}	structor	Lee	cturer	Total
College	#	%	#	%	#	%	#	%	#	%	#
Architecture	13	39.4	14	42.4	6	18.2	0	0.0	0	0.0	33
Computing	4	11.1	17	47.2	14	38.9	1	2.8	0	0.0	36
Engineering	109	38.2	97	34.0	78	27.4	0	0.0	1	0.4	285
Ivan Allen	35	26.3	43	32.3	34	25.6	21	15.8	0	0.0	133
Sciences	68	47.6	38	26.6	37	25.9	0	0.0	0	0.0	143
Total	229	36.3	209	33.2	169	26.8	22	3.5	1	0.2	630

			<u></u> B	y Highest De	gree			
	Doc	ctoral	Ma	asters	Bachelo	ors/Other	Total	
College	#	%	#	%	#	%	#	
Architecture	15	45.5	16	48.5	2	6.1	33	
Computing	35	97.2	1	2.8	0	0.0	36	
Engineering	281	98.6	2	0.7	2	0.7	285	
Ivan Allen	108	81.2	24	18.0	1	0.8	133	
Sciences	139	97.2	4	2.8	0	0.0	143	
Total	578	91.7	47	7.5	5	0.8	630	

	By Race and Sex												
College	Black Male	White Male	Other Male	Black Female	White Female	Other Female	Total #						
Architecture	1	29	0	0	3	0	33						
Computing	0	23	10	0	3	0	36						
Engineering	10	207	50	1	16	1	285						
Ivan Allen	2	80	16	1	32	2	133						
Sciences	1	114	13	0	13	2	143						
Total	14	453	89	2	67	5	630						

Fig. 3.1 Percentage Faculty Distribution by Rank, as of June 1994



Source: Office of the Vice Provost, Academic Affairs

G

FACULTY PROFILE

Totals	То	tal	Prof	essor	Asso Profe		Assis Profe		Instru	ictor I	Lecturer	*	**
College	М	F	М	F	М	F	М	F	М	F	М	(1)	(2)
													•
Architecture	30	3	12	1	12	2	6			_	_	69.7	45.5
Computing	33	3	3	1	17		12	2	1	_	_	36.1	97.2
Engineering	267	18	[.] 109		93	4	64	14	_	_	1	59.3	98.6
Aerospace Engineering	26	—	12		8		5	<u> </u>	—	—	1	50.0	96.2
Chemical Engineering	24	2	13		7		4	2		—		73.1	100.0
Civil Engineering	35	2	13		15		7	2	—	—	—	64.9	100.0
Electrical Engineering	73	5	32		18	1	23	4			—	56.4	97.4
Industrial and Systems Eng.	37	5	11	—	17	2	9	3			—	61.9	97.6
Materials Engineering	12	2	5		4	1	3	1	—	—	—	42.9	100.0
Mechanical Engineering	49	1	21	—	18		10	1	—	—	—	64.0	100.0
Textile and Fiber Engineerin	g 11	1	2	—	6	_	3	1	_	—		41.7	100.0
Ivan Allen	98	35	30	5	28	15	26	8	14	7	_	51.1	80.5
Economics	8	—	2	—	3		3			_		37.5	100.0
Management	29	6	8	2	10	2	11	1	<u> </u>	1	—	51.4	97.1
Public Policy	8	2	4	—	3	1	1	1	—	_	—	70.0	90.0
Hist., Technol., and Society	9	4	4	—	3	3	2	1	<u> </u>	—	—	69.2	100.0
International Affairs	10	0	6	0	1	—	2	<u> </u>	—	—	—	60.0	90.0
Lit., Comm., and Culture	27	16	5	2	6	6	6	2	10	6	—	44.2	55.8
Modern Languages	7	7	1	1	2	3	1	3	3		—	42.9	71.4
Sciences	128	15	68	_	32	6	28	9	_			65.0	97.2
Biology	11	2	3		7	1	<u> </u>	1		_		76.9	100.0
Chemistry and Biochemistry	24		14		5		5	—	—	—	_	70.8	100.0
Earth and Atmospheric Sci.	11	3	7		3	_	1	3	—	—	—	64.3	100.0
Mathematics	41	4	19		10		12	4	_	<u> </u>	—	60.0	95.6
Physics	25	1	17	_	4	1	4	_	_			73.1	100.0
Psychology	12	4	6	_	2	3	4	1		_		43.8	100.0
Health and Performance Sci.	4	1	2	—	1	1	1		—	—		80.0	60.0
Institute													
Total	556	74	222	7	182	27	136	33	15	7	1	58.1	91.6
Percentage of Total	88.3	11.7	35.2	1.1	28.9	4.3	21.6	5.2	2.4	1.1	0.2		

Table 3.4 Academic Faculty Distribution by Sex, Percent Tenured and Doctorates, as of June 1994

Note: Includes only those persons with academic rank; does not include academic administrators, or those on leave of absence. Column headings are as follows: * (1) Percent Tenured; and ** (2) Percent Doctorates.

Source: Office of the Vice Provost, Academic Affairs

Gr

Table 3.5 Academic Faculty Distribution by Position Classification, as of June 1994

By Rank							
	Professor	Associate Professor	Assistant Professor	Instructor	Lecturer	Total	
Full-time Teaching Faculty	229	209	169	22	1	630	
General Administrators	12	2		_	_	14	
Academic Administrators	44	11	1	_	<u> </u>	56	
Librarians	1	2	2		_	5	
On-leave	11	5	7		_	23	
Part-time Faculty*	2	1	1		_	4	
Total	299	230	180	22	1	732	

By Highest Degree							
	Doctoral	Master's	Bachelor's/Other	Total			
Full-time Teaching Faculty	578	47	5	630			
General Administrators	12	2	_	14			
Academic Administrators	51		5	56			
Librarians	_	5	_	5			
On-leave	23	—	_	23			
Part-time Faculty*	2	2	_	4			
Total	666	56	10	732			

By Race and Sex							
	Black Male	White Male	Other Male	Black Female	White Female	Other Female	Total
Full-time Teaching Faculty	14	453	89	2	67	5	630
General Administrators	_	11	_	1	2		14
Academic Administrators	. —	48	3	1	4		56
Librarians	_	2	_	1	2	_	5
On-leave	_	17	3	1	2	_	23
Part-time Faculty*		4	_	_		—	· 4
Total	14	535	95	6	77	5	732

* Includes only those part-time faculty (less than .75 EFT) who are on contract; does not include part-time faculty who are hired on a per course, per quarter basis as needed.

STAFF PROFILE

EEO		W	hite	Black		Othera		Total	
Coc		М	F	М	F	М	F	М	F
1	Executive, Administrative, Managerial	213	120	14	16	4	4	231	140
2	Faculty/Academic ^b	489	98	21	6	95	5	605	109
3	Research Faculty and Other Professionals	820	431	46	138	30	11	896	580
4	Clerical and Secretarial	25	205	26	183	2	4	53	392
5	Technical and Para Professional	106	29	35	13	0	0	141	42
6	Skilled Crafts	123	4	63	6	1	0	187	10
7	Service and Maintenance	26	10	169	97	0	1	195	108
	Total	1,802	897	374	459	132	25	2,308	1,381

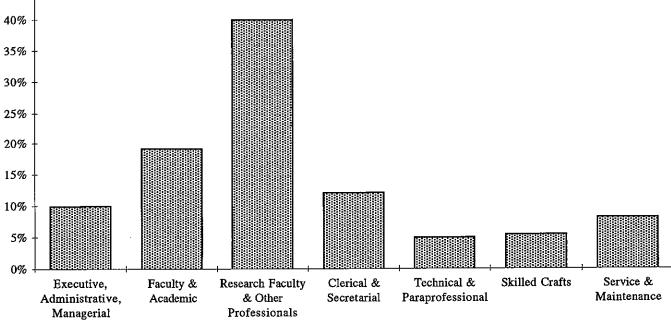
Table 3.6 Total Employee Profile by EEO Category

EEO = Equal Employment Opportunity

^aIncludes Hispanic, Asian, and Native Americans. ^bIncludes librarians.



Fig. 3.2 Employee Profile by EEO Category



Source: Office of Human Resources

45%

Γ Γ Ľ Γ [Ľ [[[Γ [Γ Γ [Γ

Gr

Γ

[

[

[

Γ

[

Ľ

[

[

Ľ

[

Ľ

Γ

Γ

Γ

Ľ

STAFF PROFILE

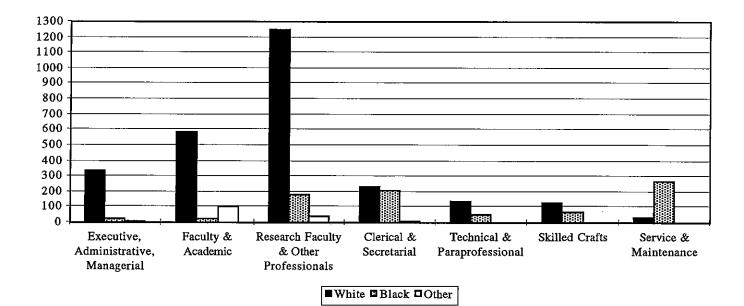


Fig. 3.3 Employee Profile by EEO Category and Ethnicity

 \Box

.

.

STAFF PROFILE

ſ

ľ

Г Ĺ

ľ

Ľ

[

[

Ľ

Ľ

Ľ

Ľ

Γ

Ľ

[

Ľ

Ę

[

Ľ

[

Γ

Ľ

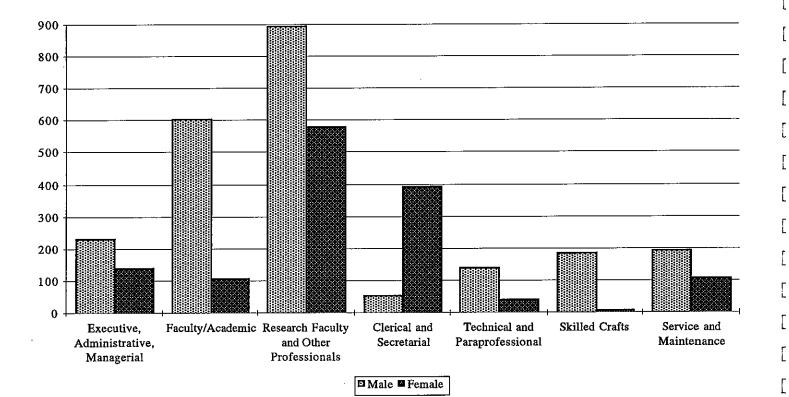
[

Ľ

Ľ

Gr





FACULTY/STAFF PROFILES

General Information



QUICK FACTS

ſ

ŗ

ſ

ſ

L

Γ

Γ

1

Γ

Γ

[

Ľ

Γ

Ľ

Ĺ

Γ

r

Gr

Students • Matriculation and Nonresident Tuition Fees, Fall Quarter 1994: **Total Nonresident Fee** Nonresident Tuition Fee Matriculation Fee \$2,163.00 \$633.00 \$1,530.00 • Estimated Academic Year Cost (Fall, Winter, and Spring Quarters): Matriculation (Full-time Student) \$1,899.00 Other Mandatory Fees Student Activities 123.00 Student Athletic 99.00 165.00 Student Health 57.00 Transportation **Estimated Elective Charges:** 2,169.00 Dormitory Room Rent 2,700.00 Board Miscellaneous (books, supplies, personal) 2,064.00 Total \$9,276.00 Space • Square Footage by Functional Area, Fall 1994: 1,005,105 Instruction Organized Research 795,771 38,850 **Public Service** 196,239 Academic Support 1,403,360 Student Services 255,750 Institutional Support 105,399 Independent Operation Unassigned 29,639 2,153,176 **Building Services** Total \$5,983,289 · Georgia Tech has 129 buildings with 3,542 rooms Total Student Housing capacity is 5,719 Library • The Georgia Tech Library Collections for 1994 include: Catalogued Items 2,929,507 Government Documents 623,338 2,375,049 **Technical Reports** 173,678 Maps 5.130.334 Patents Other 500 Continuing Education classes are offered

• There are 30 fraternities and 8 sororities existing on campus

• Georgia Tech's athletic tradition begin in 1892 with the first football team

• Georgia Tech's athletes have won four national football championships, played in 23 bowl games, and received 45 All-American citations

· Georgia Tech has 9 men's athletic teams with 255 participants and 7 women's athletic teams with 127 participants

• The Georgia Tech Foundation, chartered in 1932, has a current market value in excess of \$272 million

• The Georgia Tech Alumni Association was chartered in June 1908

TUITION AND FEES

Table 4.1	Matriculation and Nonresident Tuit	ion Fees, Fall Quarters 1985-9	
Year	Matriculation Fee (Resident and Nonresident)	Nonresident Tuition Fee	Total Nonresident Fee (Matriculation and Tuition)
	(Resident and Homesident)		
1985	424	1,035	1,459
1986	460	1,123	1,583
1987	487	1,187	1,674
1988	506	1,234	1,740
1989	528	1,283	1,811
1990	552	1,334	1,886
1991	574	1,387	1,961
1992	597	1,442	2,039
1993	615	1,485	2,100
1994	633	1,530	2,163

Fig. 4.1 Matriculation and Nonresident Tuition Fees, Fall Quarters 1985-94

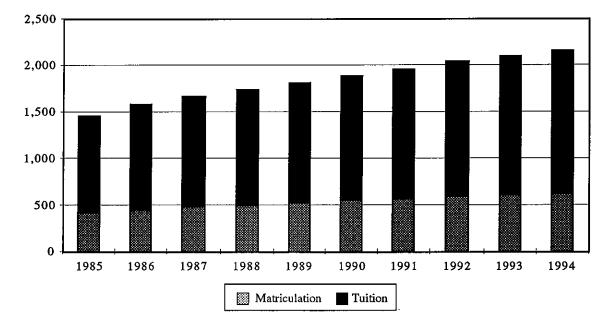


Table 4.2Estimated Academic Year Cost, 1990-91 to 1994-95

	1990-91	1991-92	1992-93	1993-94	1994-95
Matriculation (Full-time Student)	\$1,656	\$1,722	\$1,791	\$1,845	\$1,899
Other Mandatory Fees:					
Student Activity	114	114	114	114	123
Student Athletic	87	87	99	99	99
Student Health	165	165	165	165	165
Transportation	30	30	36	54	57
Estimated Elective Charges:					
Dormitory Room Rent	1,680	1,770	1,869	1,974	2,169
Board (Estimate)	2,029	2,127	2,430	2,430	2,700
Miscellaneous (books, supplies, personal)	1,848	1,959	1,959	1,959	2,064
Total Estimated Cost	\$7,609	\$7,974	\$8,463	\$8,640	\$9,276

GENERAL INFORMATION

Source: Office of the Associate Vice President, Planning, Budget, and Finance

Gr

FACILITIES

Function	Square Footage	Function	Square Footag
Instruction		Institutional S	upport
General Academic	1,005,105	Executive Management	42,178
	, ,	Fiscal Operations	32,101
Organized Research		General Administration Services	20,670
	• .	Logistical Services	43,219
Research Center (GTRI)	537,132	Physical Plant Operations	86,177
Individual or Project Research	258,639	Faculty and Staff Services	12,293
Total	795,771	Community Relations	19,112
200m		Total	255,750
Public Service			
		Independent Op	perations
Community Education	38,850	······	
		Outside Agencies	89,362
Academic Support		Other	16,037
	-	Total	105,399
Libraries	151,281		
Audio/Visual	4,090	Unassign	ed
Computing Support	26,583		
Academic Administration and Personnel D	evelopment 14,285	Scheduled for Renovation	29,639
Total	196,239		
		Building Ser	vices
Student Services	l		
	-	Circulation, Mechanical, Construction	n, Custodial 2,153,176
Social and Cultural Development	413,102		
Counseling and Career Guidance	9,988	Total Instit	tute
Student Support	980,270		
Total	1,403,360	Grand Total	5,983,289

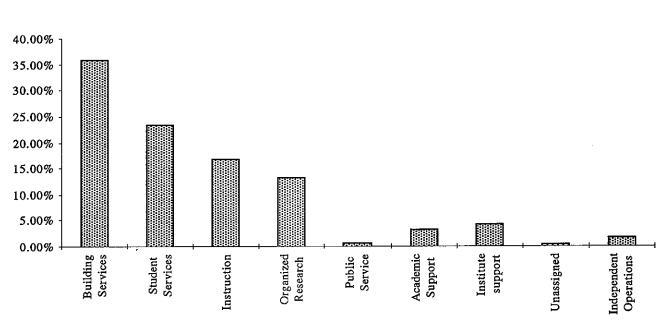


Fig. 4.2 Square Footage by Functional Area, Fall Quarter 1994

Source: Office of Facilities

Gr

FACILITIES

Table 4.4 Institute Buildings by Use, Fall Quarter 1994

Principal Use of Buildings	Number of Buildings	Gross Area Square Feet
	Buildings	Square reel
Administration	4	90,100
Academic	42	2,452,753
Research	6	587,849
Intercollegiate Athletics	6	233,742
Campus Support Services	11	191,557
Student Support Services	11	475,141
General	10	321,392
Residence Halls	25	944,063
Married Housing	3	261,600
Other Residences	8	27,937
Parking Decks	3	397,155
Institute Total	129	5,983,289

Table 4.5	Number of Rooms by Room Type, Fall Quarter 1994
-----------	---

Room Type	Number	
Classrooms	154	
Teaching Laboratories	154	
Research Laboratories	559	
Offices	2,675	

The data listed represents the most current data available at the time the 1994 Fact Book went to press.

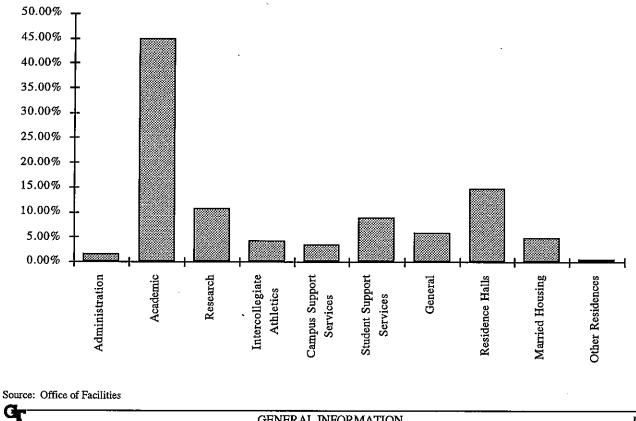


Fig. 4.3 Square Footage by Building Use, Fall Quarter 1994

FACILITIES

	19	990	1991		1	1992		1993		94
	M	F	Μ	F	<u> </u>	F	M	F	M	F
Single Student Housing										
Capacity	3,062	1,131	3,062	1,131	3,062	1,131	3,106	1,353	3,244	1,165
Occupancy	3,033	1,127	3,060	1,125	3,001	1,122	3,106	1,353	3,244	1,122
Fraternity Housing										
Capacity	1,017	N/A	956	N/A	956	N/A	978	N/A	908	N/A
Occupancy	977	N/A	956	N/A	956	N/A	978	N/A	908	N/A
Sorority Housing										
Capacity	N/A	81	N/A	83	N/A	83	N/A	102	N/A	102
Occupancy	N/A	81	N/A	83	N/A	83	N/A	102	N/A	102
Total Single Student Housing										
Capacity	4,079	1,212	4,018	1,214	4,018	1,214	4,084	1,455	4,152	1,267
Occupancy	4,010	1,208	4,016	1,208	3,957	1,205	4,084	1,455	4,152	1,224
Married Student Housing										
Capacity	3	300	3	300		300		300	200	100
Occupancy	3	300	3	300		300		300	200	100
Total Institute Student Housing	ſ									
Capacity		591	5,5	532		,532	5,	839	4,352	1,367
Occupancy	55	518	5,5	524	5,	,462	5,	839	4,352	1,324
Percentage Occupancy	98	.7%	99	.9%	98	3.7%	100).0%	100.0%	96.89

 Table 4.6 Capacity and Occupancy, Fall Quarters 1990-94

The data listed represents the most current data available at the time the 1994 Fact Book went to press.

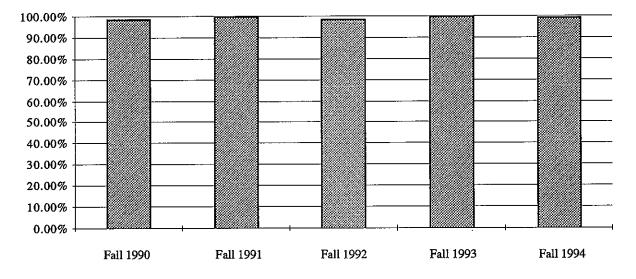


Fig. 4.4 Student Housing Occupancy, Fall Quarters 1990-94

Source: Student Housing Office

Gr

ľ

[

[

[

[

[

[

[

[

Ĺ

[

Ľ

Ĺ

Ľ

[

Ľ

Ľ

Ľ

[

Ľ

[

[

[

r L

Ľ

C

Ĺ

Ľ

Γ

Γ

Ľ

Ľ

LIBRARY

The Library and Information Center houses collections of scientific and technical information. It includes over 2.8 million volumes, and 2.3 million technical reports, 600,000 government documents, and 173,678 maps. It is an official depository of the U.S. Government Printing Office and the U.S. Patent and Trademark Office. The Library's goals include increasing the amount and quality of information available on campus, increasing productivity, and creation of a rich learning environment for students.

The catalog record of the Library's collections is part of the Georgia Tech Electronic Library (GTEL®) and is used by faculty, staff, and students through the campus network. GTEL® also contains abstracts and indexes to contents of journals and conference proceedings in general areas, as well as engineering, science, computing, business, and management. GTEL® is complemented by a campus-wide delivery service of library materials to faculty and staff.

The Library has access to over 500 databases of citations, full text, and numeric data through outside vendors. The Library's Georgia Tech Information Service offers fee-based services to teaching and research faculty on campus and to individuals and businesses outside Georgia Tech. These services include research services, database searching, and reports on specific subjects tailored to meet client needs.

The Institute's membership in the University Center in Georgia allows access to and delivery of materials from 13 other libraries in the area. Georgia Tech and Georgia State University participate in a reciprocal borrowing program to enhance access to information resources for the students and faculty of both schools. Tech students and faculty also may use the libraries of all other institutions in the University System.

The Library is a member of the Association of Research Libraries, Online Computer Library Center (OCLC), Solinet, and the Georgia Library Information Network.

According to the University's Financial Reports, the Library has received the following funding for the 1986 through 1994 fiscal years:

		Percentage of Educational	
Fiscal Year	Expenditures	and General Expenditures	
1986	\$4,308,387	3.2%	
1987	4,154,159	3.1%	
1988	4,473,279	3.0%	
1989	4,633,788	3.0%	
1990	4,970,854	2.9%	
1991	5,405,684	3.0%	
1992	5,741,942	3.0%	
1993	5,294,917	1.7%	
1994	6,453,777	1.8%	

Table 4.7 Library Expenditures, Fiscal Years 1986-94

Table 4.8 Library Collections, Fiscal Years 1993-94

<u></u>	1992-93	1993-94	Number Change	Percent Change	
Catalogued Items	2,847,336	2,929,507	82,171	+2.9%	
Government Documents	613,739	623,338	9,599	+1.6%	
Technical Reports	2,299,081	2,375,049	75,968	+3.3%	
Maps	171,055	173,678	2,623	+1.5%	
Patents	5,022,027	5,130,334	108,307	+2.2%	

Gr

The Division of Student Services at Georgia Tech seeks to provide services and activities to encourage and assist students in their physical development and to cultivate their capabilities both as professionals and as human beings. Specific programs include:

Student Housing Twenty-five on-campus residence halls house 3,102 males and 1,098 females, and apartments are provided for 298 married students. The Residence Hall Association (RHA) provides numerous social, academic, and recreational activities. Fraternities provide on-campus housing for 1,000 students.

The Student Health Center is a modern Ambulatory Care Center with facilities for out-patient treatment, X-ray examinations, physical therapy, a medical laboratory, and beds for 30 patients. The staff consists of five full-time physicians, visiting consultants in psychiatry and radiology, registered nurses, physician assistants, and medical technicians. Physicians and dentists on the consulting staff represent all medi dental specialties; their services are available on a fee-for-service basis. Student Health fees cover regular on-campus services during school terms. A supplemental insurance plan, which covers consultations, referrals to other physicians or hospitals, and medical problems that occur off-campus, is available to all students.

Food Services at Georgia Tech offers a dining program carefully designed to provide variety and flexibility on a budget that is right for students. The Tech Express offers services that suit the students' schedules as well as their lifestyles. Several options are available on a quarterly basis. The dining program also offers the convenient Tech Express Card, a meal "debit card" honored at all six dining facilities on campus.

The Georgia Tech Campus Police support the educational and research activities of the Institute by providing for the law enforcement, security, and safety needs of the community. The Campus Police are available to provide services to the community 24 hours a day, seven days a week. All officers of the department are certified by the Georgia Peace Officer Standards and Training Council and receive professional training on a continual basis. The Campus Police can be reached by telephone at (404) 894-2500.

Counseling Services with professional counselors are available to help students who have personal problems; motivational problems; study problems; or concerns about choosing a career, a major, or another college. The career information service includes a computerized interactive guidance and information system; study skills instruction; resume and job search workshops; and a library of film strips, videotapes, and cassettes containing information about careers.

Recreation is available at the Callaway Student Athletic Complex which features two multi-purpose gymnasiums for basketball, volleyball, and badminton. Other areas include weight training for men and women, racquetball/handball/squash courts, a 50-meter outdoor swimming pool, and a 25-meter indoor swimming pool with connecting diving well. The building houses the Health and Performance Sciences Department and the Intramural Department.

The Student Center contains facilities and services for all types of out-of-classroom special interest and social programs. A professional program and numerous student committees provide a complete range of social, artistic, cultural, and recreational programs for the Tech community. The Student Center also offers a full-service post office, automatic teller machines, craft center, recreation area, music listening room, box office, computer cluster, and more.

The Georgia Tech Bookstore is an institutionally owned and operated facility with a staff of 35 full-time employees dedicated to fulfilling the needs of students, faculty, and staff. The store is located adjacent to the Student Center and covers approximately 48,000 square feet. In addition to textbooks, the bookstore also features calculators, school spirit items, clothing, and much more. Tenants in the mall include a travel agency, card and gift shop, hair styling center, computer store, computer repair facility, and grocery store.

Fraternities and Sororities are located on the campus. There are 30 national social fraternities with a total membership of 2,080 and eight national social social

Student Organizations abound at Georgia Tech. Opportunities are provided for student participation in a variety of officially recognized groups. The Student Government Association provides 13 committees for student involvement. Besides the traditional student newspaper, yearbook, and radio station, there are approximately 23 sports/recreation organizations, 35 special interest groups, 21 religious organizations, 54 departmental, professional, and honor societies, 13 social service organizations, 12 cultural organizations, and 11 national honor societies. Over 5,000 students are involved in one or more student organizations.

Services for Students with Disabilities, provided through the Division of Student Services, offers many services including assistance with registration, accessibility, parking, transportation, housing, counseling, tutoring, and other individualized needs.

The Georgia Tech Theatre for the Arts plays host to nearly 300 events each year, ranging from student organized functions to an annual fine arts series, which brings world-class performers to the Tech campus. The Richards and the Westbrook galleries, located in the theatre foyer, host visual art exhibitions highlighting technology and the arts. This 1,200 seat performing and visual arts facility serves as much needed space for campus groups and local area arts organizations to present their events. For more information about the Theatre for the Arts, call the theatre administration office at (404) 894-2787.

Source: Division of Student Services



Г Ĺ

ſ

[

[

Ľ

[

Ĺ

[

Ľ

Ľ

Ľ

Ľ

[

Ľ

[

Γ

[

Ľ

Ľ

Ĺ

Ľ

Γ

[

Ľ

Γ

C

Γ

Ľ

Ľ

Ε

Ľ

E

 \Box

 \Box

Social Organization	Date Established on Campus
Fraternitie	S
Alpha Tau Omega	1888
Kappa Sigma	1895
Sigma Nu	1896
Kappa Alpha Order	1899
Phi Delta Theta	1902
Chi Phi	1904
Phi Kappa Sigma	1904
Pi Kappa Alpha	1904
Sigma Phi Epsilon	1907
Pi Kappa Phi	1913
Phi Epsilon Pi*	1916
Zeta Beta Tau*	1970
Beta Theta Pi	1917
Delta Sigma Phi	1920
Delta Tau Delta	1921
Sigma Chi	1922
Phi Sigma Kappa	1923
Chi Psi	1923
Theta Chi	1923
Phi Gamma Delta	1926
Phi Kappa Tau	1929
Lambda Chi Alpha**	1942
Alpha Epsilon Pi	1946
Tau Kappa Epsilon	1948
Theta Xi	1951
Delta Upsilon	1957
Phi Kappa Theta	1966
Psi Upsilon	1970
Omega Psi Phi	1976
Alpha Phi Alpha	1981
Delta Chi	1991

STUDENT

Sororities

Alpha Xi Delta
Alpha Gamma Delta
Alpha Chi Omega
Alpha Delta Pi
Alpha Kappa Alpha
Delta Sigma Theta
Zeta Tau Alpha
Phi Mu
Delta Sigma Theta Zeta Tau Alpha

*In 1970, Phi Epsilon Pi merged into Zeta Beta Tau. **In 1942, Beta Kappa became Lambda Chi Alpha.

÷

1954 1970

1974 1977

1979 1982 1984

I

[

[

Ľ

[

[

Ľ

[

[

Ľ

[

[

Γ

ľ

[

[

[

[

Ľ

[

[

Ľ

[

Ľ

Ľ

Ľ

[

Ľ

Ľ

Ľ

Ľ

[

. . 4 4 0 ~ -

Table 4.10 Student Organizations	Dumana
Organization	Purpose Student Governing Organizations
	Suden Governing Organizations
Board of Student Publications	Governs and coordinates the efforts of the major student publications
Graduate Student Senate	Represents graduate students
Interfraternity Council	Governing body of the fraternity system
Panhellenic Association	Governing body of the sorority system
Radio Communications Board	Governs the student radio station (WREK)
Residence Hall Association	Represents residents of the residence halls and organizes residence halls
Sports Club Council	Supervises and evaluates the sports club program
Student Athletic Center	Administers programs serving recreational and athletic interests of the
Advisory Council	Tech community
Student Center Governing Board	Determines policies and procedures of the Student Center
Student Center Programming Board	Coordinates activities and programs
Student Government Association	Provides for the involvement of the student body in the operation of the Institute
	Production Organizations
Blueprint	Georgia Tech's annual
Chamber Orchestra	Studies and performs classical chamber music
Musicians Network	Brings campus musicians together for playing and recording
Chorale	Performs sacred works and popular contemporary music
DramaTech	Theatrical performances
Erato	A student publication of art, poetry, prose, and photography
Georgia Tech Yellow Jacket Band	Performs at football games
Pep Band	Performs at basketball games
Concert Band	Light concert performances during winter and spring
azz Ensemble	Performance-oriented jazz group
The Technique	Student-run newspaper
North Avenue Review	Specialty student paper
WREK Radio	Georgia Tech's 24-hour a day, student-run radio station
	Honor Societies
ANAK	Honor
Briarean Society I	Promotes high scholarship among co-op students
Briarean Society II	Recognizes academic achievement of co-op students
Gamma Beta Phi Society	Encourages scholastic effort and rewards academic merit
Golden Key Nat'l Honor Society	Recognizes scholastic achievement and excellence in all undergraduate fields
Lambda Sigma	Alpha Kappa Chapter, promotes leadership, scholarship, and fellowship among sophomore
Omicron Delta Kappa	Alpha Eta Circle, promotes leadership
Order of Omega	Promotes leadership of fraternity and sorority members
Phi Eta Sigma	Freshman Honorary Society
Phi Kappa Phi	Recognizes superior scholarship in all fields of study
Tau Beta Pi Association	Georgia Alpha Chapter, honors academic achievements and exemplary character
	Department Honoraries
Alpha Chi Sigma	Chemistry
Alpha Pi Mu	Industrial engineering
Beta Beta Beta	Biology
Beta Gamma Sigma	Business and management
Chi Epsilon	Civil engineering
Omega Chi Epsilon	Chemical engineering
Eta Kappa Nu	Beta Mu Chapter, electrical engineering
Kappa Kappa Psi	Promotes the existence and welfare of the band
Keramos	Ceramic industries
Pi Mu Epsilon	Mathematics
Pi Tau Sigma	National honorary mechanical engineering fraternity
Sigma Gamma Tau	Aeronautical engineering
Sigma Pi Sigma	Physics
Tau Beta Sigma	Promotes and serves the Georgia Tech band
Source: Division of Student Services	-
Page 86	GENERAL INFORMATION

Table 4.10	Student Organizations-Continued

Organization	Purpose
	Departmental and Professional Societies
AIESEC	Promotes international understanding and cooperation
Alpha Kappa Psi	Professional business fraternity for IM's and IE's
American Assoc. of Textile Chemists and Colorists	New processes in textile manufacturing
American Ceramic Society	Furthers ceramic science, technology, and developments
American Chemical Society	Provides professional and personal services to chemical and chemical engineering major
American Institute of Aeronautics	Promotes student/industry relations in aerospace engineering and astronautics
American Institute of Architects	Provides student link to the practice of architecture and those professionals involved
American Institute of Chemical Engineers	Strives to build leadership and communication skills
American Institute of Industrial Engineers	Encourages industrial engineering awareness on campus and the professional developme of industrial engineers
American Marketing Association	Fosters research in the field of marketing
American Medical Student Association	Pre-medical society
American Nuclear Society	Provides a professional society dedicated to the discussion of policy and related issues
	affecting nuclear and radiation protection
American Society of Civil Engineers	Provides professional, social, and academic development activities
ASHRAE	Science and professions relating to heating, refrigeration engineering
American Society of Mechanical Engineers	Opportunities and responsibilities of mechanical engineering
Arnold Air Society	Develops leadership and dedication in AFROTC cadets
Assoc. for Computing Machinery	Promotes and increases knowledge of science, design, development, construction,
Assoc. for Environmental Engineers	languages and applications of modern computing machinery
Assoc. for Environmental Engineers	To provide a forum for communication between students, faculty, scientists and engineering professionals in the field of environmental engineering.
Assoc. for Industrial Design Students	Promotes the field of industrial design
Assoc. of Chemical Engineering	Promotes graduate student interaction with the Chemical Engineering Graduate Students
Graduate Students	School, faculty, staff and fellow graduate students
Georgia Tech Law Organization	Familiarizes students with the study and practice of law
Fraduate Students in Management	Serves as a focal point for graduate management activities
ndustrial Designers Society of America	Fosters better student understanding of the practice and profession of industrial design
nstitute of Electrical and Electronic Engineers	Provides means for student involvement in electrical engineering
lanning Association	Promotes Graduate City Planning Program
ociety for Advancement of Management	Conducts and promotes scientific study of the principles governing management- organized effort in industrial and economic life
ociety of Automotive Engineers	Advances the arts, sciences, standards, and engineering practices connected with the design and utilization of self-propelled mechanisms, prime movers, and related equipme
ociety of Black Engineers	Fosters the recruitment, retention, and career development of minorities in engineering
	Promotes scholarships and assists Hispanic students in acquiring scholarships
	Advances and diffuses knowledge of physics
ociety of Women Engineers	Professional service organization aimed toward informing women engineering students of opportunities open to them
tudent Construction Association	Promotes the building construction program
	Promotes city planning programs and student interest with faculty

[] [] [][] [][] [][] \square \Box [] \Box \Box

[]

[]

 \Box

 \Box

Ľ

[

[

[

[

[

ί

Ĺ

ſ

[

[

[

[

[

[

[

[

[

[

C

Ľ

[

[

Ľ

[

C

Ľ

Ľ

Ľ

Ľ

Ľ

[

Gr

Table 4.10 Student Organizations-Continued

Organization	Organization	Organization
<u></u>	ecreation, Leisure and Sports Organizations	
Barbell Club	Hockey Club	Scuba Jackets Club
Bowling Club	International Folk Dancers	Soccer Club
Cheerleaders	Lacrosse Club	Sport Parachute Club
Chess Club	Musicians Network	Table Tennis Club
College Bowl	Racquetball Club	Tae Kwon Do Club
Cycling	Ramblin' Reck Club	Volleyball Club
Disc Association	Rowing Club	Water Polo Club
Fencers Society, Yellow Jacket	Rugby Club	Water Ski Club
Hapkido Club	Sailing Club	Women's Soccer Club
	Religious and Spiritual Organizations	
Alpha Omega	Christian Campus Fellowship	Jewish Educational Alliance
Baha'i Club	Christian Science College Organization	Lutheran Campus Ministry
Baptist Student Union	Christian Student Organization	New Generation Campus Ministr
B'nai Brith Hillel	Church of Jesus Christ of Latter Day Saints	Newman Club - Catholic Center
Branches	Fellowship of Christian Students	Presbyterian Student Center
Campus Crusade for Christ	Forerunners for Christ	Tech Christian Fellowship
Canterbury Assoc. of All Saints Church	Hindu Students Council	Wesley Foundation
Chi Alpha Christian Fellowship	InterVarsity Christian Fellowship	Westminster Christian Fellowship
	Service and Educational Organizations	
Alpha Phi Omega	College Libertarians	Omega Phi Alpha
AmigaSIG	College Republicans	Radio Club
Amnesty International	Environmental Forum	Students for Life
Angel Flight	Flying Club, Yellow Jacket	Techmasters
Army ROTC Counterinsurgency Unit	Forum on Democracy	World Student Fund Committee
Assoc. for Metaphysical and	Freshman Council	Young Democrats
	Get a Buzz on Life Task Force	Young Men's Christian Assoc.
Parapsychological Research		Toung men 5 Christian Assoc.
Career Fair Committee Circle "K" Club	Habitat for Humanity Mariners	
	Cultural and Diversity Organizations	
African-American Student Union	Hellenic Society	Muslim Student Association
African Students Association	India Club	Pakistan Student Association
Caribbean Students Association	Indonesian Student Association	Puerto Rican Student Association
Chinese Friendship Association	Iranian Cultural Society	Spanish Speaking Organization
Chinese Student Club	Korean Students Association	Turkish Students Organization
French Club	Le Cercle Français	US/Japan Intercultural Society
	League of United Latin American Citizens	Vietnamese Students Organizatio
Gay and Lesbian Alliance The German Club	League of Onned Latin American Chizens Lebanon Club	Women's Student Union
	LEDATOR CIUD	······································

Source: Division of Student Services

ATHLETIC ASSOCIATION

The Georgia Tech athletic tradition is almost as old as the school itself and contributes an important part to the Tech heritage. The first football team was formed in 1892, and from that initial season until 1903 it was coached by an assortment of volunteers, most notably Lt. Leonard Wood (who later became famous as the colonel in command of Roosevelt's Rough Riders and the man who captured Geronimo). In 1904, Tech hired its first full-time football coach, John Heisman, for whom the Heisman Trophy is named.

Over the last 85 years, Tech has had only ten full-time head football coaches: John Heisman, Bill Alexander, Bobby Dodd, Bud Carson, Bill Fulcher, Pepper Rodgers, Bill Curry, Bobby Ross, Bill Lewis, and George O'Leary.

The Tech football history includes such notable events as four national championships (1917, 1928, 1952 and 1990), 23 bowl game appearances (15 wins, 8 losses), and 45 All-American citations. The Tech legend includes more than football, including the 1990 men's basketball Final Four appearance and women's basketballNWIT 1992 National Championship. Many great names have made sports history at Georgia Tech-Bobby Jones and Larry Mize (golf); Roger Kaiser, Rich Yunkus, Mark Price, John Salley (basketball); Ed Hamm (track world record holder and Olympic performer); and Antonio McKay (Olympic gold and bronze medalist in track and field).

The Georgia Tech Athletic Association is a nonprofit organization responsible for maintaining the intercollegiate athletic program at Georgia Tech. The Athletic Association is overseen by the Georgia Tech Athletic Board, chaired by the president of the Institute and composed of seven faculty members, three alumni members, and three student members. The on-going operations of the Athletic Association are managed by the Director of Athletics, Dr. Homer Rice, and his staff.

The Athletic Association consists of the following areas of operations: Sport Programs (16), Business, Development, Finance, Accounting, Ticketing, Academics, Marketing and Promotions, Sports Information, and Sports Medicine. In addition, the Alexander-Tharpe Fund raises funds to support intercollegiate athletics. The Fund offers scholarships and other forms of assistance to student-athletes at Tech.

Tech has some of the finest facilities in the nation, including the multi-million dollar Arthur B. Edge Athletics Center, which houses Tech's administrative and coaching staffs, a dining hall, locker, training and weight room facilities, as well as the Andrew Hearn, Sr., Academic Center. Tech's athletic plant also features the 46,000-seat Bobby Dodd Stadium/Grant Field for football, the 9,500-seat Alexander Memorial Coliseum for basketball, the James Luck, Jr., Building that houses basketball locker rooms, and the Russ Chandler Stadium for baseball, as well as the Bill Moore Tennis Complex (which features both indoor and outdoor courts) and the state-of-the-art George C. Griffin Track complex and Morris Bryan Stadium.

The Georgia Tech Athletic Association is a service organization for several constituent groups: Tech's student-athletes, the student body, faculty and staff, alumni and friends, sports media, and the general community. The primary purpose of the Athletic Association is to direct each student-athlete toward growing as a total person, earning a meaningful degree, becoming a good citizen, and developing as an athlete. The basic obligation of all of these groups is twofold:

- (1) to develop and maintain a competitive athletic program within the ACC and NCAA that can be a source of pride, and
- (2) to allow members of these groups the opportunity to become involved in the program, whether as participants, contributors, or spectators.

The Athletic Association also sponsors the Georgia Tech Band, Pep Band, Reckettes (drill team), cheerleaders, and Solid Gold (recruiting assistants), as well as student trainers and managers.

Table 4.11	Athletic Association	1 Sponsored Groups
------------	----------------------	--------------------

[]

 \Box

[]

[]

[]

ſIJ

Group	Number of Participants	
Sport Teams (16)	382	
Band	285	
Pep Band	30	
Reckettes	16	
Cheerleaders	30	
Solid Gold	47	
Student Trainers	10	
Student Managers	14	

Source: Office of the Director, Athletic Association

Gr

ATHLETIC ASSOCIATION

The Georgia Tech athletic program includes 16 intercollegiate athletic teams (nine men's and seven women's). During the 1995-96 school year, 382 student-athletes will compete in these sports:

Sport	Head Coach	Number of Participants	
	Men's		
Baseball	Danny Hall	30	
Basketball	Bobby Cremins	11	
Cross Country	Grover Hinsdale/Alan Drosky	14 .	
Football	George O'Leary	131	
Golf	Puggy Blackmon	12	
Indoor Track	Grover Hinsdale	47	
Swimming	Bill Humber	27	
Tennis	Jean Desdunes	6	
Track	Grover Hinsdale	47	
	Women's		
Basketball	Agnus Berenato	12	
Cross Country Wendy Truvillion/Alan Drosky		9	
Indoor Track Wendy Truvillion		22	
Softball Regina Tomaselli		15	
Tennis	Sue Hutchinson	8	
Track	Wendy Truvillion	25	
Volleyball	Shelton Collier	12	

Table 4.12 Intercollegiate Athletic Teams

Table 4.13 Georgia Tech Athletic Board

Name	Title			
, , , , , , , , , , , , , , , , ,	Chairman			
Dr. G. Wayne Clough	President			
	Faculty	•		
Dr. Philip Adler Jr.	Professor, College of Management			
Dr. Catherine Ross	Vice Provost, Academic Affairs			
Dr. George Nemhauser	Professor, School of Industrial and Systems Engineering			
Dr. William M. Sangster	Director, International Programs			
Dr. William A. Schaffer	Professor, School of Economics			
Mr. Mike Sinclair	Senior Research Engineer, Multimedia Technology Lab			
Dr. Mark Smith	Assistant Professor, College of Engineering			
	Students			
Jason Smitt	Sports Editor, the Technique			
Greg Foster	Student Body President			
Demita Keener	Student-Athlete Representative			
	Alumni			
Mr. Taz Anderson				
Mr. J. Randall Carroll				
Mr. George Mathews, Jr.				
	Honorary Members			
Mr. R.H. Tharpe, Sr.				
Mr. Arthur Howell				
Mr. Dan McKeever				
Mr. George Brodnax III				

Mr. George Brodnax III Mr. John O'Neill

Source: Office of the Director, Athletic Association

GENERAL INFORMATION

Gr

ĺ

[

[

ĺ

[

[

[

[

[

E

ĺ

[

[

[

[

Γ

[

Ľ

[

[

Ľ

[

[

Ľ

[

[

Ľ

Ĺ

[

C

[

[

GEORGIA TECH FOUNDATION

The Georgia Tech Foundation was chartered in 1932 to "promote in various ways the cause of higher education in the state of Georgia; to raise and receive funds for the support and enhancement of the Georgia Institute of Technology; and to aid the Georgia Institute of Technology in its development as a leading educational institution." It is a nonprofit corporation that receives, administers, and distributes virtually all contributions made in support of the Georgia Institute of Technology. It has been certified by the Internal Revenue Service of the United States and the Department of National Revenue-Taxations of Canada as a tax-exempt organization.

The Board of Trustees of the Foundation is composed of 36 individuals distinguished by success in their chosen professions and their longtime interest in, service to, and support of the Institute. These trustees include the president, president-elect, and immediate past president of the Alumni Association and chairman of the Georgia Tech Advisory Board as *ex-officio* members. The trustees are elected to fouryear terms and may be elected to serve no more than two consecutive full terms on the Board. Twenty-three emeritus trustees continue to advise the Foundation and actively support the Institute.

The office of the Foundation is located in the William C. Wardlaw Center on North Avenue. Assets of the Foundation as of June 20, 1994, had a market value in excess of \$272 million. The Foundation supports recruitment and support of students, acquisition of facilities and equipment, recruitment and support of faculty, academic program initiatives, and various other special projects.

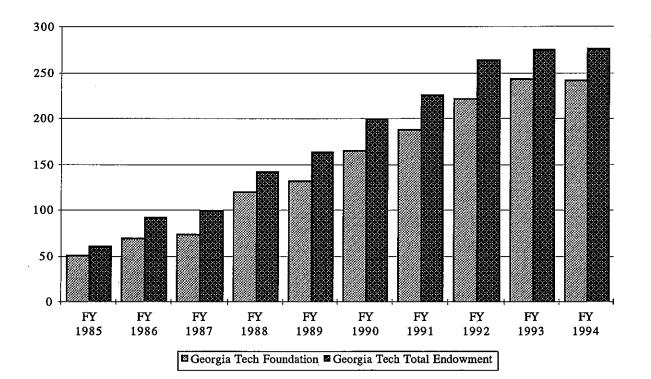


Fig. 4.5 Market Value of Endowment Fiscal Years 1985-1994 (In Millions of Dollars)

Source: Office of the Vice President for External Affairs

 \square

Π

Π

 \square

Π

 \square

 \square

 \square

[]

[]

 \square

٢٦

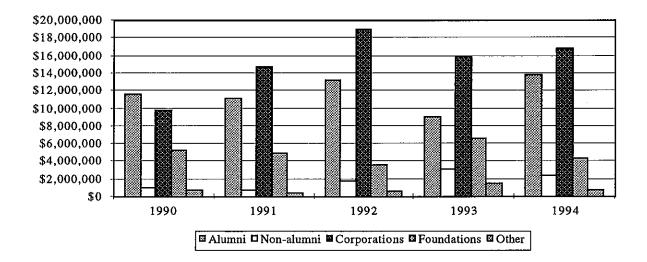
 \square

SOURCES OF SUPPORT

Table 4.14 Major Institutional Support, Fiscal Years 1990-94*

	1990	1991	1992	1993	1994
	Ву С	onor Purpose			
Unrestricted	\$5,428,943	\$6,956,880	\$6,895,191	\$6,319,609	\$12,664,776
Institute Divisions	5,386,769	6,158,382	6,203,614	5,039,764	5,395,902
Faculty and Staff Compensation	547,028	582,113	665,022	709,936	172,812
Research	1,609,748	1,579,841	1,909,880	2,697,294	4,178,453
Student Financial Aid	987,934	1,395,670	2,339,562	1,608,926	1,493,023
Other Restricted Purposes	2,087,833	3,496,315	3,129,309	6,086,311	4,447,666
Total for Current Operations	\$16,048,255	\$20,169,201	\$21,142,578	\$22,461,840	\$28,352,632
Property, Buildings, and Equipment	\$8,377,846	\$9,545,159	\$13,650,255	\$9,221,534	\$6,861,164
Endowment and Similar Funds Unrestricted	1,144,115	292,820	446,044	1,037,479	424,972
Endowment and Similar Funds Restricted	2,897,846	2,160,079	2,816,066	3,405,452	2,571,814
Loan Funds	62,821	15,923	5,657	3,789	0
Total for Capital Purposes	\$12,482,628	\$12,013,981	\$16,918,022	\$13,668,254	\$9,857,950
Grand Total	\$28,530,883	\$32,183,182	\$38,060,600	\$36,130,094	\$38,210,582
	By So	urce of Support			
Alumni	\$11,651,738	\$11,145,435	\$13,175,075	\$8,950,820	\$13,842,101
Non-alumni	1,010,095	822,763	1,765,531	3,211,314	2,420,972
Corporations	9,783,212	14,792,043	18,937,212	15,952,992	16,870,496
Foundations	5,290,268	4,934,899	3,636,870	6,577,581	4,352,159
Other	795,570	488,042	545,912	1,437,387	724,854
Total	\$28,530,883	\$32,183,182	\$38,060,600	\$36,130,094	\$38,210,582

Fig. 4.6 Major Sources of Support Fiscal Years 1990-94



* Includes all donations made to the Georgia Tech Foundation, the Georgia Tech Athletic Association, and the Georgia Institute of Technology.

Source: Office of the Vice President for External Affairs

GENERAL INFORMATION

Gr

Ľ

[

Γ

[

Ľ

[

[

[

Ľ

[

[

[

Γ

Ľ

Ľ

Γ

Ľ

[

[

[

[

Γ

Γ

Ľ

Γ

[

C

Γ

Γ

OFFICERS

Name	Position	Title			
•	G	eorgia Tech Foundation			
John H. Weitnauer, Jr.	President	Retired, Chairman and CEO, Richway			
Charles R. Brown	Vice President	President, Technology Park/Atlanta Inc.			
Julian LeCraw	Treasurer	President, Julian LeCraw & Company			
James M. Langley	Vice President	Vice President for External Affairs, Georgia Tech			
Patrick J. McKenna	Secretary	Georgia Tech Foundation, Georgia Tech			
	Geo	rgia Tech Advisory Board			
Robert J. Conrads	Chair	President, Indigo			
Ray C. Anderson	Vice Chairman	Chairman of the Board and CEO, Interface, Inc.			
Harry E. Teasley, Jr.	Immediate Past Chair	President and CEO, Coca-Cola Nestle Refreshments Co.			
James M. Langley	Secretary	Vice President for External Affairs, Georgia Tech			
	Ale	xander-Tharpe Fund, Inc.			
G. Wayne Clough	President	President, Georgia Tech			
Charles Garrett Betty	Vice President	Chairman, Positions Data Corp.			
Jack Thompson	Exec. Vice President and	Senior Associate Athletic Director, Georgia Tech			
Jack Hompson	Executive Director	Semor Associate Atmente Director, Georgia Tech			
James M. Langley	Secretary	Vice President for External Affairs, Georgia Tech			
James E. Murphy III	Treasurer	Alexander-Tharpe Fund, Inc.			
Susan Phinney	Vice President	Alexander-Tharpe Fund, Inc.			
Homer Rice	Athletic Director	Exec. Asst. to the President & Director of Athletics, Georgia Tech			
Michele Wolfert	Director	Alexander-Tharpe Fund, Inc.			
Bernie McGregor	Chief Admin. Officer and Associate Director	Georgia Tech Athletic Association			
Joseph Siffri	Associate Director	Georgia Tech Athletic Association			
Arthur Howell	Attorney	Counsel, Alston & Bird			
	Georg	ia Tech Alumni Association			
Frank H. Maier, Jr.	President	President, Maier & Berkele, Inc.			
G. William Knight	Past President	Vice President/Atlanta Region, Norrell Services, Inc.			
H. Milton Stewart	President-Elect/Treasurer	Chairman of the Board & CEO, Standard Group, Inc.			
Hubert L. Harris, Jr.	Vice President/Activities	President/INVESCO Services Inc.			
Francis N. Spears	Vice President/Comm.	Vice President Dist. Manager, HCB Contractors			
Jay McDonald	Vice President/Roll Call	McDonald & Hughes, Inc.			
John B. Carter, Jr.	Vice President and Exec. Dir.	Vice President and Exec. Director, Georgia Tech			
James M. Langley Vice President/External Affairs Vice President for External Affairs, Georgia Tech					

Source: Office of the Vice President for External Affairs

EXTERNAL AFFAIRS

The Office of External Affairs, headed by Vice President Jim Langley, communicates Georgia Tech's message to the public – alumni, friends, potential students, the media, business and industry – and develops prospects for funding that will ensure Georgia Tech's future as an institute of higher learning and as a major factor in the state's economy. The division is responsible for conducting the Capital Campaign and assists the individual academic units with development support. The Office of External Affairs works to maintain the integrity of the Institute's image through close monitoring of logos and trademarks, public relations efforts, funding procurement, and donor contact.

The Office of External Affairs includes the following departments:

Capital Campaign Communications Corporate Relations Development Development Support Government Relations University Partnerships

Gr

Γ

Ľ

ſ

Source: Office of the Vice President for External Affairs

ALUMNI ASSOCIATION

Chartered in June, 1908, the Georgia Tech Alumni Association is a not-for-profit organization whose policies, goals, and objectives are guided by a Board of Trustees consisting of 42 elected alumni members. The mission of the Association as stated in its charter is to:

- Promote active alumni participation for Georgia Tech;
- Manage the Roll Call, special projects, and fund raising to support Georgia Tech;
- Promote the academic and research achievements of Georgia Tech;
- Act as liaison between the alumni and the administration of Georgia Tech;
- Manage the resources of the Association in such a way as to achieve this mission in the most cost-effective manner.

The Alumni Association publishes the Georgia Tech Alumni Magazine and Tech Topics, the alumni quarterly tabloid. In addition, it organizes and supervises alumni clubs throughout the United States and some international locations; designs and presents alumni programs, such as homecoming events, reunions, workshops, and seminars. Special consitutuency groups are sponsored, including minority affairs, young alumni, women's issues, the Student Alumni Association, and the Student Foundation.

The Alumni Association provides employment opportunity information for alumni and graduating seniors through its Alumni Placement Service. Since 1936, this office has provided industry, business, and government with a source of well-educated, broadly experienced candidates for employment. A weekly *Alumni Placement Bulletin* is published and circulated, a Career Conference is held annually, and a career section is featured in *Tech Topics*.

The Alumni Association has won two national awards for excellence.

The offices are located in the L.W. "Chip" Robert, Jr. Alumni/Faculty House at 190 North Avenue. The telephone number is (404) 894-2391or 1-800-GTALUMS and FAX number is (404) 894-5113.

Gr

ALUMNI

Table 4.16 Alumni Clubs, as of June 1994

Location	State	Club President	Location	State	Club President
Albany	NY	Dante Jones	Knoxville	TN	Tracy Brown
Atlanta-Bell South Employees	GA	Bill Slate	Macon	GA	Brad Swann
Atlanta-Buckhead	GA	Tammy Tuley	Memphis	TN	Steve Stapleton
Atlanta-Cobb County	GA	Eric Brown	Milledgeville	GA	Lawrence Lipscomb
Atlanta-DeKalb	GA	David Shonk	Montgomery	AL	Kevin Ketzler
Atlanta- Georgia Power	GA	Chuck Huling	Motor City	MI	Carlos Leon-York
Atlanta- Georgia Tech GT	GA	Augustine Esogbue	Nashville	TN	Glen Shepard
Atlanta- Gwinnett	ĠA	David Cowan	New York	NY	Ira Bernstein
Atlanta-North Metro	GA	Rafael Zabala	N. Texas (Dallas/Ft. Worth)	TX	Sam Joiner
Atlanta-South Metro	GA	David Sowell	NE Ohio	OH	Sam Smith
Atlanta-West Metro	GA	Gene Tidwell	NE Tennessee	TN	Robert Smith
Augusta	GA	Larry Fletcher	Northern CA	CA	John Sessoms
Baton Rouge	LA	Mark Mitchell	Northern Los Angeles	CA	Bob Porter
Birmingham	AL	Jan Fridrichsen	Phoenix	AZ	Bruce Kent
Central Florida (Orlando)	FL	Jim Bowyer	Puerto Rico	PR	Jose Delgado
Charleston	SC	Marcus Googer	Raleigh/Durham	NC	Richard Washington
Charlotte	NC	Carol Sample	Richmond	VA	Colen Bright
Chattanooga	TN	Mark Hill	Rome	GA	Frank Brown
Chicago	IL	Jim Hilley	SW Ohio (Dayton)	OH	Al Argroves
Columbia	SC	Frank Shuler	Savannah	GA	Jimmy Coleman
Columbus	GA	Bob Jones	Southern Los Angeles	CA	Dennis Hall
Denver	CO	Wes Haun	Space Coast (Cape Canaveral)	FL	George Rouse
Gainesville	GA	Mike Rodrigues	Statesboro	GA	Norman Wells
Golden Isles (Brunswick)	GA	Chris Harden	Sun Coast (Tampa/St.Pete)	FL	Phillip Russell
Greensboro/Winston-Salem	NC	Robert Escehlman	Tallahassee	FL	John Graham
Greenville/Spartanburg	SC	Shelley Blount	Viđalia	GA	Dennis Donahue
Griffin	GA	Ed Head	Washington, D.C.	DC	Michael Leetzow
Houston	TX	Mike Murray	West Georgia (Carrollton)	GA	Charlie Murrah
Jacksonville	FL	Jim Randolph	West Palm Beach	FL	Irv Silver

Source: Office of the Vice President and Executive Director, Alumni Association

[

[

[

Į

[

[

Ľ

Ľ

Ľ

[

E

[

Γ

Γ

Γ

Ľ

Ľ

Ľ

Γ

Γ

Γ

Γ

Γ

Ľ

[

Γ

Ľ

Ľ

Γ

Γ

Γ

[

ALUMNI

.

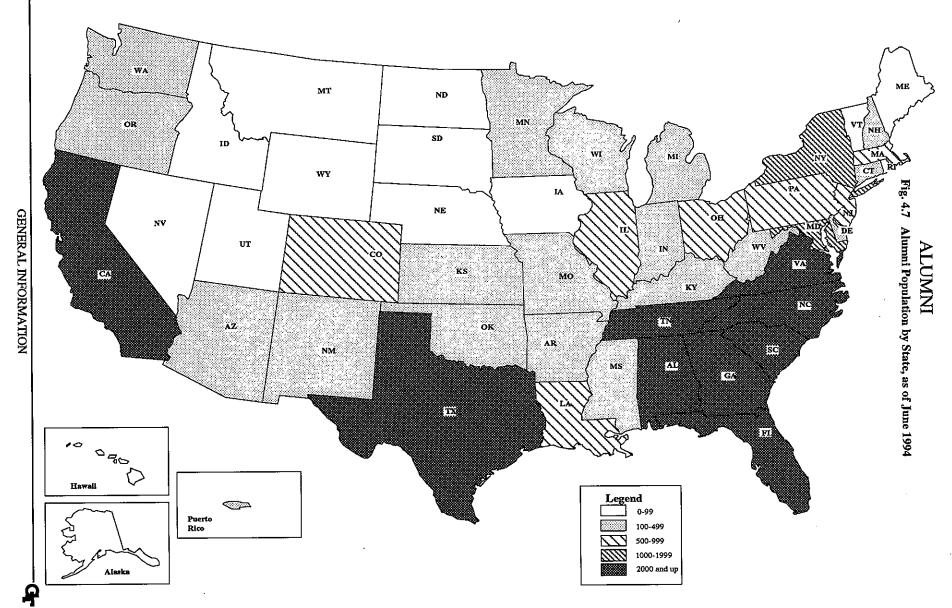
Table 4.17 Employers of Twenty-five or More Georgia Tech Alumni, as of June 1994
--

Company	Company	Company
Aerospace Corporation	Federal Aviation Administration	Pratt & Whitney Aircraft
Alabama Power Co.	Federal Reserve Bank	Printpack Inc.
Alcoa	Florida Power Corp.	Procter & Gamble
Allen Bradley Co.	Florida Power and Light	Prudential Insurance Co.
Allied-Signal Inc.	Fluor-Daniel	RCA
American Airlines Inc.	Ford Motor Co.	Raytheon Co.
American Cyanamid	Frito-Lay Inc.	Reynolds Metals Co.
American Software	Fulton County	Rockwell International Corp.
Amoco	General Dynamics	Schlumberger
Anderson Consulting	General Electric Co.	Scientific-Atlanta Inc.
Army Corps of Engineers	General Motors Corporation	Sears Roebuck & Co.
AT&T	Georgia Institute of Technology	Shaw Industries
AT&T Bell Labs	Georgia Pacific Corp.	Shell Oil Co.
AT&T Technologies	Georgia Power Co.	Simons Eastern Co.
Arthur Andersen & Co.	Georgia State University	Southern Bell T&T Co.
Atlanta Gas Light Co.	Georgia Tech Research Institute	South Central Bell
BP Oil Company	Goodyear Tire & Rubber Co.	Southern Company Services Inc.
Babcock & Wilcox	Harris Corp.	Southern Railway
Bechtel Corp.	Hayes Microcomputer	Southern Tech
BellSouth Corp.	Hercules Inc.	Southwire Co.
Bell Telephone Labs	Hewlett-Packard Co.	Square D. Co.
BellSouth Services Inc.	Hoechst Celanese	State of Georgia
Bethlehem Steel Corp.	Honeywell, Inc.	TRW Inc.
Blue Bird Body Company	Hughes Aircraft Co.	Teledyne Brown Engineer
Boeing	IBM	Tennessee Eastman Co.
Buckeye Cellulose	Intel Corporation	Tennessee Valley Authority
Burlington Industries	Internal Revenue Service	Texaco Inc.
Celanese Corporation	International Paper	Texas Instruments
Centers for Disease Control	Jordan Jones & Goulding	Thompson Ventulett Stainback
Charleston Naval Shipyard	Kimberly Clark Corp.	Trane Co.
Chevron USA Inc.	Kurt Salmon Associates Inc.	Trust Company Bank
City of Atlanta	LTV Aerospace Corp.	U.S. Air Force
Clorox Co.	Lockheed Aircraft	U.S. Army
Coca-Cola Co.	Lockheed Corp.	U.S. Army Corps of Engineers
Coca-Cola USA	Lockheed Georgia Co.	U.S. Department of Defense
Combustion Engineering Inc.	Lockheed Missiles	U.S. Department of Energy
Control Data Corp.	Lockwood Greene Engineers Inc.	U.S. Department of Transportation
Corning Glass Works	Martin Marietta Corp.	U.S. Geological Survey
DeKalb County	McDonnell Douglas	U.S. Government
Delta Air Lines Inc.	Medical College of Georgia	U.S. Marine Corps
Digital Equipment Corp.	Merrill Lynch PFS	U.S. Navy
Douglas Aircraft	Michelin Tire Company	U.S. Nuclear Regulatory Comm.
Dow Chemical Company	Miliken and Co.	· ·
Duke Power Co.		U.S. Postal Service
DuPont Co.	Mitre Corporation	Union Camp Corp.
Duront Co. E.D.S.	Mobil Oil Corp.	Union Carbide
	Monsanto Co. Motorolo Inc	Unisys
I.I. DuPont deNemours & Co.	Motorola Inc.	United Parcel Service
-Systems	NASA	University of Alabama
basco Services Inc.	NCR Corp.	University of California
llectromagnetic Sciences Inc.	NationsBank	University of Georgia
mory University	Northern Telecom Inc.	University of Tennessee
Invironmental Protection Agency	Northrop Corp.	University of Virginia
thyl Corp.	Oglethorpe Power Co.	Wachovia Bank/Georgia
xxon Co.	Owens Corning Fiberglass Corp.	Warner Robins A.L.C.
xxon Corp. USA	Pan American World Airways	Western Electric Company
xxon Chemical Co.	Phillips Petroleum Co.	Westinghouse

Source: Office of the Vice President and Executive Director, Alumni Association
GENERAL INFOR

 \Box

 \Box



Page 98

ALUMNI

State	Population	State	Population	State	Population
labama	2,273	Maine	39	Pennsylvania	938
Alaska	54	Maryland	1,378	Rhode Island	64
Arizona	410	Massachusetts	637	South Carolina	2,364
rkansas	541	Michigan	489	South Dakota	4
alifornia	2,911	Minnesota	168	Tennessee	2,264
Colorado	567	Mississippi	422	Texas	3,234
Connecticut	435	Missouri	421	Utah	82
Delaware	208	Montana	18	Vermont	55
District of Columbia	a 108	Nebraska	55	Virginia	2,461
lorida	6,037	Nevada	81	Washington	452
leorgia	31,380	New Hampshire	111	West Virginia	129
lawaii	82	New Jersey	971	Wisconsin	150
daho	54	New Mexico	196	Wyoming	26
llinois	741	New York	1.009		
ndiana	305	North Carolina	2,615	Puerto Rico	329
owa	63	North Dakota	8	Foreign	1,689
ansas	155	Ohio	938	Unknown	35
entucky	458	Oklahoma	176		
ouisiana	735	Oregon	145		

Table 4.19 Living Alumni by Class Years, 1901-1994*

Year	Alumni	Year	Alumni	Year	Alumni
1901	1	1940	229	1968	1,256
1912	1	1941	291	1969	1,294
1914	1	1942	304	1970	1,663
1915	1	1943	432	1971	1,502
1916	1	1944	153	1972	1,473
1917	5	1945	192	1973	1,502
1918	1	1946	249	1974	1,527
1919	2	1947	459	1975	1,361
1920	6	1948	613	1976	1,408
1 921	7	1949	841	1977	1,481
1922	7	1950	1,120	1978	1,541
1923	25	1951	917	1979	1,721
1924	25	1952	726	1980	1,851
1925	34	1953	633	1981	2,075
1926	37	1954	593	1982	2,115
1927	49	1955	591	1983	1,994
1928	62	1956	694	1984	2,025
1929	68	1957	851	1985	2,053
1930	.78	1958	927	1986	2,026
1931	95	1959	964	1987	1,998
1932	138	1960	1,034	1988	2,105
1933	157	1961	886	1989	1,992
1934	178	1962	949	1990	2,181
1935	147	1963	851	1991	2,083
1936	133	1964	970	1992	2,347
937	131	1965	969	1993	2,613
1938	213	1966	931	1994	1,917
939	220	1967	1,030		- ,

* These figures include only those alumni whose location is known

Source: Office of the Vice President and Executive Director, Alumni Association

Gr

ALUMNI

Table 4.20 Georgia Tech Alumni Association Board of Trustees

Name	Title
Frank H. Maier, Jr., President	President, Maier & Berkele, Inc.
G. William Knight, Past President	Vice President, Norrell Services, Inc.
H. Milton Stewart, President-Elect/Treasurer	Chairman & CEO, Standard Group, Inc.
	President, INVESCO Services, Inc.
Hubert L. Harris, Jr., Vice President/Activities	Vice President Dist. Manager, HCB Contractors
Francis N. Spears, Vice President/Communications	McDonald & Hughes, Inc.
Jay McDonald, Vice President/Roll Call	Vice President & Executive Director, Georgia
John B. Carter, Vice President & Executive Director	Tech Alumni Association
James M. Langley, Vice President/External Affairs	Vice President/External Affairs, Georgia Tech
Charles G. Betty	Physicians Data Corp.
G. Niles Bolton	President & CEO, Niles Bolton Associates, Inc.
James W. Bowyer	President, Bowyer-Singleton & Associates, Inc.
Richard H. Bradfield	President, Bradfield Richards & Associates
L. Guyton Branch	Owner, Pineland Paper Company
Carey H. Brown	Partner, The Benefit Company
Fred L. Cook	Director, School of Textile & Fiber Engineering,
	Georgia Tech
Albert W. Culbreth, Jr.	The Culbreth Insurance Group
Charles F. Easley, Jr.	Manager, Kurt Salmon Associates, Inc.
Dwight H. Evans	President & CEO, Mississippi Power
Marion B. Glover	President, Glover Capital, Inc.
Robert L. Hall	Client Manager, IBM
L. Andrew Hearn, Jr.	Chairman & CEO, Drew Hearn Enterprises, Inc.
Gabriel C. Hill, III	Vice President & General Manager,
Gabilei C. IIII, III	S.P. Associates, Inc.
Develop D. Hooker	Commissioner, Department of Public Works,
Douglas R. Hooker	Atlanta, Georgia
	Vice President & General Manager, Robinson Irc
J. Scott Howell	
	Corporation
Calvin D. Johnson	Secure Ware
Douglas W. Johnson	Partner, Ernst & Young
Robert H. Ledbetter, Sr.	CEO & President, R. H. Ledbetter Properties, In
David M. McKenney	President, McKenney's, Inc.
F. B. Mewborn, II	President, Baker Audio/Telecom
Jean A. Mori	President, Mori Luggage & Gifts
Charles D. Moseley, Jr.	General Partner, Noro-Moseley Partners
G. David Peake	Executive Vice President, Printpack Corp.
Thomas J. Pierce, Jr.	Vice President of Operations Finance, R. J.
	Reynolds Tobacco Company
William Pierre Sovey	Vice Chairman & CEO, Newell Company
Emily H. Tilden	Manager, BellSouth Telecommunications
Rene Lampley Turner	Senior Vice President, Primerica Financial Service
Linda S. Podger-Williams	Manager, BellSouth
J. Lamar Reese, Jr.	Owner, Reese Construction Co.
B. Jane Skelton	Chief Financial Officer, Tri J Group
Haywood F. Solomon, Sr.	Vice President, Bunge Foods
•	President & COO, Southern Mills, Inc.
Philip S. Vincent	Schreeder, Wheeler & Flint
Warren O. Wheeler	Rosser Lowe
Vincent T. Zarzaca	
Stephen P. Zelnak, Jr.	President & CEO, Martin Marietta Materials

Source: Office of the Vice President and Executive Director, Alumni Association

Gr

Ľ

Ľ

Ĺ

[

[

Γ

Ľ

[

Ľ

Ľ

[

[

[

[

C

Ľ

Г

Γ

Ĺ

Γ

[

Γ

Г L

[

[

Ľ

Γ

С

Γ

Ľ

Γ

The Center for the Enhancement of Teaching and Learning (CETL) was established to assist faculty members and administrators in their efforts to offer high-quality education to Georgia Tech students. Designed to function as a catalyst to stimulate thought and activities aimed at the enhancement of teaching and learning on the campus, the center provides facilities for faculty, students, and administrators to seek and share information. Current and projected activities of the center include:

- Promoting faculty development and teaching proficiency through the design, administration, and evaluation of workshops, new faculty orientation programs, and training opportunities and seminars for graduate teaching assistants;
- · Providing consultation to faculty members or school directors in their efforts to support, develop, or assess teaching proficiency;
- · Providing or arranging for research consultation to departments or individuals engaged in research relating to teaching;
- Taping classes for professors, conducting dialogues with students at the professor's request, and observing classes, with critiquing as an option;
- Maintaining a special collection of books, journals, and periodicals about teaching;
- Sponsoring a series of seminars focusing on teaching effectiveness, open to all faculty and graduate teaching assistants;
- Publishing a newsletter to apprise faculty of CETL's activities and to share ideas about teaching;
- Offering a series of tapes, developed in conjunction with the Office of Interdisciplinary Programs, that depict exemplary Tech professors discussing and demonstrating various aspects of teaching;
- Directing the Class of 1969 Teaching Fellows Program which gives financial support to, and provides opportunities for, faculty to develop a teaching-related project and to learn about and focus on essential aspects of good teaching;
- Providing information to faculty on availability of facilities and services for support of teaching activities;
- Coordinating and processing the Institute's quarterly instrument (Course/Instructor Opinion Survey) for measuring student opinions of instructional quality;
- Publishing annually updated normative data on the C/I Survey;

 \Box

Π

Π

 \square

Π

Π

 \square

Π

 \square

 \Box

- Soliciting nominees for, and selecting winners of, the student perseverance award, the junior faculty teaching excellence awards, and the GTA outstanding teaching awards;
- Sponsoring the faculty Toastmasters ("Techmasters") chapter;
- Offering classes, workshops, seminars, and discussion groups for the GTAs of Georgia Tech;
- Coordinating the ASSET (Faculty Friends) program for freshmen retention;
- Along with the Development Office, co-coordinating the Guest Professors program which matches prominent Georgia Tech alumni with faculty and students;
- Coordinating the Developmental Studies Program for the Institute;
- Developing a Distance Learning workshop involving teaching on video and teaching the working professional.

Source: The Center for the Enhancement of Teaching and Learning

CONTINUING EDUCATION

[

Ľ

Ľ

[

[

Ľ

[

ŗ

[

[

[

Ľ

Ľ

[

[

[

Γ

Γ

Ľ

Ľ

Ľ

Γ

Ľ

ſ

Γ

Γ

C

Γ

The Department of Continuing Education coordinates the offering of short courses, video-based courses and conferences to students locally and nationally, as well as intensive English instruction for foreign students.

Short Courses

Short courses of varying length, with most from one to three days duration, are offered throughout the year to assist professionals with acquiring knowledge of different fields and new technologies. Courses are offered on various topics in engineering, architecture, science, management, and computing. During 1993-94, there were over 330 courses with more than 9,500 participants. For a quarterly calendar write to Continuing Education, Georgia Institute of Technology, Atlanta, GA 30332-0385 or call (404)894-2547, FAX (404)894-0201, or e-mail, conted@gatech.edu.

Video-based Instruction

Graduate courses leading to master's degrees in electrical engineering, environmental engineering, health physics, industrial and systems engineering, mechanical engineering and nuclear engineering are available throughout the state of Georgia and the nation by videotape. Selected courses are available at some locations by video-teleconferencing and satellite. Students at remote sites receive class handouts and videotapes of campus class sessions by mail, and communicate with the instructor by telephone, computer, FAX and/or e-mail. Qualified candidates are enrolled as regular part-time graduate students. Individual courses, or sequences of courses, also may be taken without a degree objective for professional development. During 1993-94 more than 350 students enrolled in the 25-35 courses offered each quarter. For a quarterly calendar write to Video Programs, Georgia Institute of Technology, Atlanta, GA 30332-0385 or call (404)894-3378, FAX (404)894-8924, e-mail VBIS@conted.gatech.edu.

Undergraduate courses are delivered by videotape to Georgia Tech coop students on work quarter. Undergraduate engineering courses are delivered by videoteleconferencing to pre-engineering students at other units of the university system.

Language Institute

The Language Institute provides services to both foreign students and the business community. The Institute's Intensive English Program offers instruction in English as a second language and facilitates the assimilation of foreign students into campus life in the United States through extensive orientation and assistance in the admissions process to colleges and universities. More than 230 students are enrolled quarterly from countries throughout the world with courses offered on six different levels. The program covers all skills and includes TOEFL, MELAB, and SAT preparation. For a descriptive brochure, write to Language Institute, Continuing Education, Georgia Institute of Technology, Atlanta, GA 30332-0385, USA, or call (404)894-2425, FAX (404)894-8755.

On-site Programs

The Department of Continuing Education also provides on-site training for industrial organizations and government agencies. Programs are designed to meet the needs of the organization. For more information write to Continuing Education, Georgia Institute of Technology, Atlanta, GA. 30332-0385 or call (404) 894-8571, FAX (404) 894-0201.

Program Information

Institutional Continuing Education Units (CEU's) for 1993-94 numbered 37,584. The number of programs held was 500 with participant totaling 12,205. These data represent all public service activity officially reported to the Department of Continuing Education, in addition to programs sponsored by the department.

	Number	
Courses	500	
Attendees	12,205	
Continuing Education Units (CEUs)	37,584	

Table 4.21 Summary of Continuing Education Units, Fiscal Year 1994

INFORMATION TECHNOLOGY

Information Systems and Services

Information Systems and Services' (ISS) mission is program management support for software engineering and implementation of Georgia Tech's administrative information systems, development and support of the Institute's data repository, and information management support for campus departments.

ISS' responsibilities in the software development area are the program management for the design, development, and implementation of administrative information systems. The current focus is a multi-year development effort to redesign and upgrade all of the Institute's administrative information systems to relational technology. Although it has many individual applications, this project is generally composed of four large components: student, financial, human resources, and departmental/executive information systems.

In providing integrated administrative systems based in relational, distributed technology, an important goal is providing leadership and assistance for departmental and executive information systems solutions. ISS works cooperatively with departments in establishing appropriate access to and sharing of administrative data, finding technical solutions for end user computing and providing overall coordination of information systems technical directions. Additional services include database and data administration support, technical assurance guidelines and definition of quality software processes, and customer consulting services.

ISS has a commitment to high quality customer service and responsiveness and our goal is to provide quality service to Georgia Tech customers, helping them extend their overall level of information systems excellence.

Network Services

Network Services was established to provide centralized design, management, and support for network activities at Georgia Tech. Network Services manages a heterogeneous networking environment supporting a multitude of devices serving the instructional, research, and administrative needs of the Institute. Network Services provides all management and operation of the Institute's communications network backbone, its performance monitoring, security, and maintenance. This facility includes a high-speed (100 Mega Bit per second) Fiber Distributed Data Interface (FDDI) and Ethernet data communications. Network Services supports a variety of departmental Local Area Networks (LANS) on campus and at the Institute's remote locations. Network Services provides centralized and distributed information services such as World Wide Web (WWW), UseNet News, electronic mail, and Gopher, as well as the client programs for those services.

GTNet is the data communications network for Georgia Tech. The network is of a modular design that allows for the installation of new network nodes with minimum disturbance to existing systems and operations. The current network backbone consists of over 200 miles of single and multi-mode fiber optic cable that connects more than 120 local Ethernet segments in more than 60 buildings representing the academic, administrative, and research departments on the North Avenue campus, as well as links to the Cobb County research facilities and other off-campus networks. In addition, residence halls are being connected to the GTNet to provide students with high speed (10 Mega Bits per second) Ethernet connection to their rooms. Connections to the Internet are possible through direct connections to the National Science Foundation Network (NSFNet) and the Southeastern Universities Research Area Network (SURAnet). Other network connections include PeachNet, the statewide educational network, and Bitnet.

Internal Services

As the Information Resources Security Coordinator for the campus, Internal Services distributes computer and network security information, and coordinates the technical and administrative response to security and abuse problems.

Internal Services also oversees the OIT computer resource allocation, user validation, and usage reporting systems. And, as a technical consultant for other OIT units, it provides design and guidance for implementation of customized system software solutions; integration of new technologies; advice on major hardware upgrades; assistance with internal and external planning activities; drafts of policies and technical documentation; staff training; and backup technical support.

Administrative Services

Gr

Administrative Services (AS) provides centralized management of all administrative, budgetary, purchasing, and human resources functions in Information Technology. This office provides internal and external support to the Executive Director for Information Technology Departments of Information Systems and Services, Client Services, Network Services, Technical Services, Planning and Programs, and Internal Services. Other responsibilities for AS include the revenue and expense accounting processes related to cost centers; the functions relating to personnel and policies of the Institute and Board of Regents; and the management of the Electronic Data Processing (EDP) approval process for all of Georgia Tech. Other services, and networking services. The staff assists the Executive Director for Information Technology with the coordination of Information Technology resources as they relate to the long-range strategic plan, assistance in internal and external reporting, and acts as the information repository for federal and state audits.

Source: Office of the Executive Director for Information Technology

INFORMATION TECHNOLOGY

Client Services

The Client Services organization within the Office of Information Technology provides a wide range of duties in the support of both centralized and distributed computing for faculty, staff, and students at Georgia Tech. While most systems are local to the campus, the office also provides service on a number of systems as remote centers and national laboratories.

In order to carry out the diverse set of support duties that such a user base presents, the office has organized into four departments: Field Services, High Performance Computing, Scientific Visualization, and User Services. A new program has been developed called the Computer Service Specialist (CSS) Program that may emerge as a fifth group in FY '95.

User Services is a primary link between the central computing resources at Georgia Tech and the campus community. Specific areas within User Services include the Helpdesk which provides support for computer related problems, the Information Center where users can obtain assistance with accounts, scanning and tapes, the management of the thirteen public computer clusters, training provided through seminars each quarter and the management of the Software Distribution Program for site licensed software. User Services works closely with the Software Cooperative and with the Board of Regents' Office of Information Technology to provide software licensed by the University System.

The Computer Service Specialist (CSS) program is a newly formed group designed to distribute and leverage OIT's knowledge base and support structure by placing on-site staff within the demographics of qualifying departments. The program can provide full-time, technical program management expertise including the directing of hardware and software acquisition. The on-site program manager is responsible for developing a clear understanding of the interrelationships between OIT's mission and the individual department's goals. Additionally, the CSS program can provide highly skilled on-site support specialists who attempt to solve a significant percentage of problems immediately without using the OIT Helpdesk system.

The Field Services (FS) group offers hardware support services to Georgia Tech faculty and staff for personal computers, printers, and peripherals. Additionally, FS provides network installation and configuration of hardware and software such as NIC's, Hubs, repeaters, multi-port interface units, packet drivers, and electronic mail. These services are available on a time and material basis (per call) or through a system(s) service contract that covers the systems on an annual basis. FS provides troubleshooting, diagnosis and repair of micro computers, workstations, and peripherals to several thousand systems on campus and maintains hardware reliability in the public clusters managed by OIT. FS is an Authorized Warranty service facility for IBM, Apple, Zenith, and NeXT systems. Additionally, FS is authorized to provide contract services for SUN, Digital, IBM RS6000s, and Silicon Graphics platforms. FS also provides repair services to the Georgia Tech Computer Store (GTCS). Students and faculty who need hardware service may bring their personally owned system(s) to the Georgia Tech Computer Store, located in the Bookstore Mall. Students will receive the same level of service as any faculty or staff member would receive.

The High Performance Computing (HPC) support group assists scientists and engineers across campus in using high performance computing facilities that require computationally intensive programs for simulation or analysis. The group provides assistance to faculty and their graduate students in acquiring accounts and optimizing code for vector and parallel processing on a number of systems. The group holds scheduled consulting hours in the Rich building and performs laboratory management of the High Performance Parallel Computing and Experimentation Laboratory (HPPCEL). They also maintain a user library with system documentation as well as other HPC materials. In addition, they are responsible for the development and presentation of training material, troubleshooting coding problems, and restructuring algorithms when possible.

The HPPCEL is located in rooms 207C & D of the College of Computing building and provides a place where researchers from different disciplines can meet and collaborate on special projects. This facility contains workstations with X-windowing capabilities, documentation on all systems, and workspace for users. Access to the laboratory can be provided to users on a 24 hour basis.

The Scientific Visualization group provides graphics, visualization, and data analysis facilities for over 400 faculty, staff, and graduate students on campus including the schools of engineering, the sciences, mathematics, computer science, architecture, GTRI, literature and communication, and others. The lab provides state-of-the art facilities, software, and high-end support that would not be otherwise available to these users.

Technical Services

Technical Services (TS) provides management and operation of OIT computer systems, along with internal support to other groups within Information Technology. TS is divided into three departments: Technical Support, IBM System Support, and Operations. Some of the services provided include operating system support, system analysis, capacity planning, performance monitoring, accounting, and system tuning.



Ţ

[

[

[

[

Ľ

ŗ

Ľ

r L

Γ

ſ

[

[

Ľ

[

Ľ

Γ

Г

[

Ľ

Ĺ

Ľ

[

Ľ

Γ

Ľ

Γ

Ľ

[

E

С

Γ

INFORMATION TECHNOLOGY

Technical Support and IBM System Support provide similar services but for different computing systems. Technical Support deals with Control Data, Apple Macintosh, Digital Equipment, and UNIX systems and IBM System Support handles the ES/9000 Model 260. Both departments are responsible for installing, customizing, and maintaining system software; designing, coding and installing system modifications and enhancements; investigating and correcting system malfunctions; monitoring and tuning performance; recommending hardware and software upgrades and additions; preparing documentation for operators and users; and assisting end users when needed.

The principal focus of Technical Support is to provide support for numerous UNIX systems, including those from DEC, Sun, IBM, NeXT, SGI, KSR, Cray, and Sequent. Technical Support also provides support for Georgia Tech's administrative system running Control Data's NOS operating system, academic usage on the DEC VAX VMS system, and system support for Macintosh systems in OIT clusters. The Institute's IBM systems provide a variety of administrative system support including General Ledger, Financial Data Processing, Accounts Payable, Parking, and Contract Administration; statistical package support including SAS, SPSS, and GPSS for research and academic use; access to network news and electronic mail; and central site printing support for the Institute's large Xerox laser printers.

Most of the computer hardware is located in the two Rich Building machine rooms managed by the Operations Department. Each 5,000 square foot room is supplied with a raised floor to allow under-floor cable runs and is kept at approximately 72 degrees and 50 percent humidity year-round. The Operations Department is responsible for power, equipment, and space utilization within the rooms.

Technical Services also supports the PRISM system, a distributed computing environment for UNIX workstations that includes a unified file system, electronic mail, and printing services. Using a single ID and password, faculty, staff, and students can access many OIT resources, including several workstation clusters and Unix timesharing systems. From any of these systems, users can access all of their files, read news and mail, or generate output to many OIT printers. A similar system is in place that provides printing services and a separate distributed file system for Apple Macintosh clusters.

As the central site for OIT equipment, the machine rooms are staffed by Operations personnel 24 hours a day, 7 days a week. OIT operators handle routine procedures such as permanent file backups, starting and stopping various subsystems as scheduled, ensuring that the systems are functioning properly, and recognizing potential problems so that corrective action can be taken. To assist them in their duties, they monitor an array of consoles covering most systems as well as on and off-campus network connectivity.

Aided by student assistants, operators also oversee the various output devices available: the Xerox 9700, Kodak 1392, and Xerox 8790 laser printers (rated at 120, 92, and 60 pages per minute, respectively), the line printer (used for special forms work) and the Hewlett Packard plotter. Current laser printer volume is about 1.4 million impressions per month.

Next to the machine rooms, the I/O counter provides operators access to users. A status board indicates the state of various machines and output turn-around times for the printers. Private bins are available for those with output of a sensitive nature and the operators are available to answer questions regarding machine, job, or printout status.

Planning and Programs

Gr

[]

The Planning and Programs Directorate was formed in 1994 to provide centralized program management support to the Executive Director for Information Technology and the departments within OIT. This office assists the OIT staff with full life cycle project support including requirements analysis, specification development, bid preparation, acquisition support, scheduling, and project execution.

The Planning and Programs staff are developing a strategic plan for the Office of Information Technology. This plan will set the goals and strategic objectives of the organization and outline the steps that will be taken to implement or augment a set of services and infrastructure to support the strategic direction of the Georgia Institute of Technology. It is based upon both the information technology needs of the campus constituents, gained through a series of interviews, as well as internal OIT initiatives for continuing and improved services.

Additionally, Planning and Programs, in close coordination with Network Services, is managing the FutureNet program that will significantly enhance the campus telecommunications infrastructure. This program encompasses both the unique technology requirements for supporting the Olympic Village and two sports venues during the summer of 1996, as well as the longer term needs of the campus educational, research and business communities.

Source: Office of the Executive Director for Information Technology



Finances



.

•

QUICK FACTS

[

[

[

[

[

[

[

[

[

[

[

[

[

[

[

[

[

[

Ĺ

[

Ľ

[

Ĺ

Ľ

[

C

Γ

Ľ

[

Γ

[

[

Gr

11.3%	
0.9%	
0.0%	
6.9%	
2.7%	
33.0%	
0.6%	
31.8%	
2.8%	
10.0%	
-	0.9% 0.0% 6.9% 2.7% 33.0% 0.6% 31.8% 2.8%

Expenditures

The total current funds expenditures for FY 1994 is \$410,215,879
Total expenditures by percentage for FY 1994:

Instruction	23.9%
Research	39.1%
Public Service	3.8%
Academic Support	4.6%
Student Services	1.8%
Institutional Support	9.1%
Operation of Plant	5.6%
Scholarships & Fellowships-RI	2.9%
Auxiliary Enterprises	9.2%

REVENUES

Table 5.1 Current Funds Revenues by Source, Fiscal Years 1990-94

Continuing Education Total Endowment Income Resident Instruction Unexpended Plant Funds Total	\$31,061,630 4,499,149 \$35,560,779 \$89,999	\$32,283,297 4,434,672 \$36,717,969	\$34,998,334 4,629,218	\$36,745,464	\$37,721,779
Resident Instruction Continuing Education Total Endowment Income Resident Instruction Unexpended Plant Funds Total	4,499,149 \$35,560,779	4,434,672			\$37,721,779
Continuing Education Total Endowment Income Resident Instruction Unexpended Plant Funds Total	4,499,149 \$35,560,779	4,434,672			\$37,721,779
Total Endowment Income Resident Instruction Unexpended Plant Funds Total	\$35,560,779		4,629,218	A 1100 00'3	
Endowment Income Resident Instruction Unexpended Plant Funds Total		\$36,717,969	-	4,190,883	4,740,058
Resident Instruction Unexpended Plant Funds Total	\$80 000	,,	\$39,627,552	\$40,936,347	\$42,461,837
Unexpended Plant Funds Total	\$80 000				
- Total	ゆいフ,フフプ	\$34,661	\$4,285	\$147,188	\$2,096,104
	2,038,382	1,509,472	28,976	1,413,532	1,087,930
	\$2,128,381	\$1,544,133	\$33,261	\$1,560,720	\$3,184,034
lifts and Grants					
Resident Instruction	\$136,303	\$223,115	\$140,965	\$85,240	\$95,496
Georgia Tech Research Institute	101,764	110,798	500	500	-
Unexpended Plant Funds	978,002		500		C
Onexpended Flant Funds	978,002	133,163		45,000	C
Total	\$1,216,069	\$467,076	\$141,465	\$130,740	\$95,496
ndirect Cost Recoveries					
Resident Instruction	\$10,686,372	\$10,585,881	\$10,396,459	\$10,325,619	\$8,539,286
Georgia Tech Research Institute	21,424,261	20,656,570	19,791,237	18,792,604	17,183,249
Advanced Tech. Development Center	15,845	9,338	7,385	9,635	169,854
Continuing Education	32,195	38,027	107,282	101,102	41,144
Center for Rehabilitation Technology	4,505	5,195	18,995	101,102	58,278
Total	\$32,163,178	\$31,295,011	\$30,321,358	\$29,333,522	\$25,991,811
other Sources		, ,			42010011
	00 700 507	MO 400 500			
Resident Instruction	\$2,799,537	\$2,488,592	\$4,852,794	\$2,942,352	\$5,058,278
Continuing Education	19,376	17,886	13,290	11,839	(188)
Georgia Tech Research Institute	1,327,133	926,924	1,275,451	1,409,088	970,362
Advanced Tech. Development Center	1,024	7,897	15,999	720	15,176
Center for Rehabilitation Technology	2,737	9,178	11,628	1,444	423
Unexpended Plant Funds	3,501,938	3,343,550	3,914,497	2,546,679	3,891,734
Total	\$7,651,745	\$6,794,027	\$10,083,658	\$6,912,122	\$9,935,785
tate Appropriation					
	\$80,454,267	\$84,267,072	\$83,099,387	\$93,545,787	\$108,793,849
Continuing Education	837,238	720,005	509,339	512,454	536,610
Georgia Tech Research Institute	10,712,003	10,928,573	9,720,554	9,769,718	
Agricultural Research					10,949,337
	1,319,673	1,272,562	1,126,808	1,145,984	1,206,367
Advanced Tech. Development Center	1,435,050	1,374,962	1,351,535	1,508,913	1,550,621
Center for Rehabilitation Technology	925,637	897,086	903,207	911,815	940,348
Unexpended Plant Funds	6,000,000	850,000			6,500
Total \$1	101,683,868	\$100,310,260	\$96,710,830	\$107,394,671	\$123,983,632
epartmental Sales and Service					
Resident Instruction	1,495,977	1,584,544	1,566,191	1,365,542	2,185,740
ponsored Operations					
	37,971,631	\$41,079,966	\$45,405,353	\$51,274,711	\$55,545,318
Continuing Education	182,279	191,364	587,893	876,711	681,987
-	57,726,492	63,931,462	64,224,610	64,246,359	
Advanced Tech. Development Center					61,085,574
Center for Rehabilitation Technology	87,554 505,006	38,926 419,487	33,564 640,808	36,012 749,087	667,399 1,333,867
ioi ionuoaitation ioonnoiogy	505,000	71 2,907	0-10,000	147,001	1,333,007
	596,472,962	\$105,661,205	\$110,892,228	\$117,182,880	\$119,314,145

Source: Office of the Associate Vice President, Planning, Budget and Finance

Gr-

Ċ

 \Box

 \Box

REVENUES

Table 5.1 Current Funds Revenues			ontinued		
Source	1990	1991	1992	1993	1994
Scholarships & Fellowships-RI	6,102,608	7,980,789	9,612,483	11,442,790	10,663,280
Auxiliary Enterprises	28,727,789	29,037,668	31,176,431	35,281,176	37,500,399
Georgia Tech Athletic Association	10,433,000	12,087,032	13,385,889	14,340,072	15,571,974
Student Activities	1,834,555	2,889,633	2,684,629	2,564,133	2,712,086
Georgia Tech Foundation, Inc.	8,341,081	10,802,386	10,555,248	10,245,353	15,083,356
Georgia Tech Research Corp.	9,858,488	9,581,499	8,103,608	7,678,356	6,175,234
Total Revenue					
Resident Instruction	170,798,324	180,527,917	190,076,251	207,874,693	230,699,129
Georgia Tech Research Inst.	91,291,653	96,554,327	95,012,352	94,218,269	90,188,523
Continuing Education	5,570,237	5,401,954	5,847,022	5,692,989	5,999,612
Agricultural Research	1,319,673	1,272,562	1,126,808	1,145,984	1,206,367
Adv. Tech. Development Center	1,539,473	1,431,123	1,408,483	1,555,280	2,403,050
Center for Rehab. Technology	1,437,885	1,330,946	1,574,637	1,766,908	2,332,916
Auxiliary Enterprises	28,727,789	29,037,668	31,176,431	35,281,176	37,500,399
Georgia Tech Athletic Association	10,433,000	12,087,032	13,385,889	14,340,072	15,571,974
Student Activities	1,834,555	2,889,633	2,684,629	2,564,133	2,712,086
Georgia Tech Foundation, Inc.	8,341,081	10,802,386	10,555,248	10,245,353	15,083,356
Georgia Tech Research Corp.	9,858,488	9,581,499	8,103,608	7,678,356	6,175,234
Unexpended Plant Funds	12,518,322	5,836,185	3,943,472	4,005,211	4,986,165
Total	343,670,480	356,753,231	364,894,832	386,368,423	414,858,809
Table 5.2 Consolidated Revenues by					1004
Source	1990	1991	1992	1993	1994
Resident Instruction	49.70%	50.60%	52.09%	53.80%	55.61%
Georgia Tech Research Institute	26.56%	27.06%	26.04%	24.39%	21.74%
Continuing Education	1.62%	1.51%	1.60%	1.47%	1.45%
Agricultural Research	0.38%	0.36%	0.31%	0.30%	0.29%
Adv. Tech. Development Center	0.45%	0.40%	0.39%	0.40%	0.58%
Center for Rehab. Technology	0.42%	0.37%	0.43%	0.46%	0.56%
Auxiliary Enterprises	8.36%	8.14%	8.54%	9.13%	9.04%
Georgia Tech Athletic Association	3.04%	3.39%	3.67%	3.71%	3.75%
Student Activities	0.53%	0.81%	0.74%	0.66%	0.65%
Georgia Tech Foundation, Inc.	2.43%	3.03%	2.89%	2.65%	3.64%
Georgia Tech Research Corp.	2.87%	2.69%	2.22%	1.99%	1.49%
Unexpended Plant Funds	3.64%	1.64%	1.08%	1.04%	1.20%
Total	100%	100%	100%	100%	100%

Gr

[

[

[

[

[

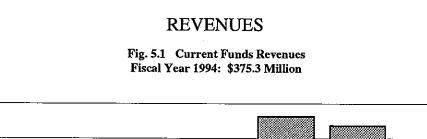
[

[

[

[

Source: Office of the Associate Vice President, Planning, Budget and Finance



 \square

 \Box

 \square

Π

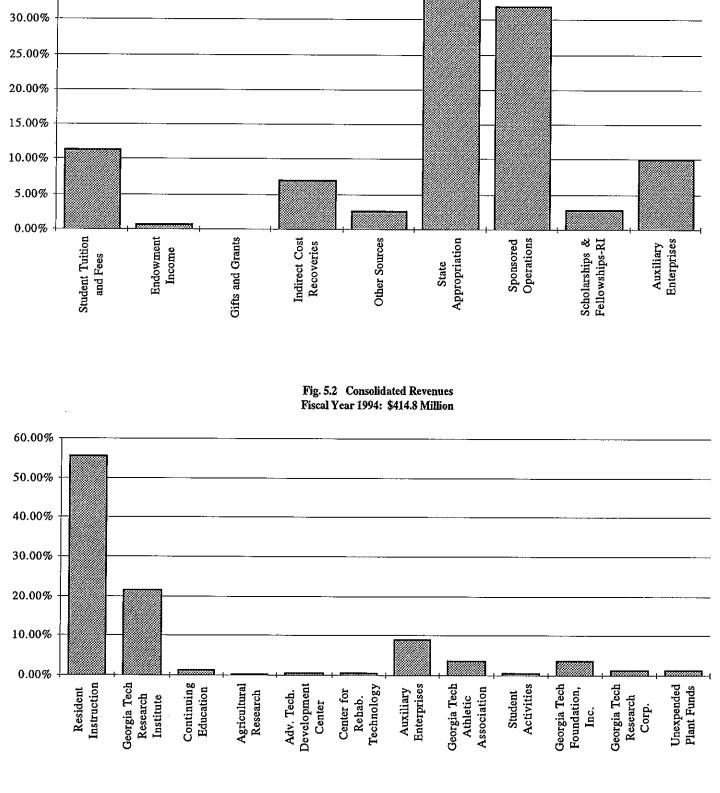
 \square

 \square

 \square

G

35.00%



Source: Office of the Associate Vice President, Planning, Budget and Finance

Area	1990	1991	1992	1993	1994
Instruction					
Resident Instruction	\$50 A28 A70	\$56 166 020	¢50 102 607	RCA 805 ACA	\$71 200 012
State	\$52,438,479	\$56,166,032	\$59,183,687	\$64,825,464	\$71,390,913
Sponsored	5,986,933	6,739,536	7,500,541	9,938,554	9,924,511
Departmental	050 405 410	*/0.005.5/0	<i></i>	P21261012	473,642
Subtotal	\$58,425,412	\$62,905,568	\$66,684,228	\$74,764,017	\$81,789,066
Continuing Education	#5 50 C 00 L	#5 (50 (0)		# 4 007 COT	5 010 044
State	\$5,596,984	\$5,450,694	\$5,243,035	\$4,897,627	5,210,340
Sponsored	182,309	191,364	581,840	876,711	681,987
Subtotal	\$5,779,293	\$5,642,058	\$5,824,875	\$5,774,337	\$5,892,327
Total Instruction	\$64,204,705	\$68,547,626	\$72,509,103	\$80,538,355	\$87,681,393
Research					
Resident Instruction					
State	\$21,939,248	\$21,590,139	\$20,565,226	\$20,439,167	\$27,691,146
Sponsored	29,031,256	31,579,755	32,804,867	36,966,027	41,309,601
Subtotal	\$50,970,504	\$53,169,894	\$53,370,093	\$57,405,194	\$69,000,747
Georgia Tech Research Institute					
State	\$19,349,797	\$17,219,248	\$15,536,456	\$14,537,749	\$14,556,868
Sponsored	55,712,175	62,530,199	62,606,166	62,343,959	59,503,63
Subtotal	\$75,061,972	\$79,749,447	\$78,142,622	\$76,881,708	\$74,060,499
Continuing Education	4.0,002,5.2	4.2,7.2,7.2,7.1	4.0,1.12,022	4.0,002,000	,,
Sponsored		_	\$6,053	_	_
Advanced Technological Develo	onment Center		\$0,000		
Sponsored		_		_	387,597
Center for Rehabilitation Techn	alogy	_	_		501,571
Sponsored	ology		\$5,874	_	
Subtotal		_	\$5,874		
Total Research	\$126,032,476	\$132,919,341	\$131,524,642	\$134,286,902	\$143,061,246
	¢120,002,110	<i><i><i><i>www<i>wwwwwww</i></i></i></i></i>	\$151,521,012	Q151,200,502	<i>Q 10,001,2</i> ···
Public Service					
Resident Instruction					
State	\$79,924	\$125,859	\$139,450	\$223,788	162,092
Sponsored	1,478,831	1,426,841	2,907,366	2,549,525	2,428,601
Subtotal	\$1,558,755	\$1,552,700	\$3,046,816	\$2,773,314	\$2,590,693
Georgia Tech Research Institute	:				
State	\$2,925,272	\$3,558,233	\$4,359,162	\$4,569,242	\$4,585,707
Sponsored	2,014,317	1,401,263	1,618,444	1,902,398	1,581,943
Subtotal	\$4,939,589	\$4,959,496	\$5,977,606	\$6,471,640	\$6,167,650
Agricultural Research					
State	\$1,319,673	\$1,272,562	\$1,126,808	\$1,145,984	\$1,206,367
Subtotal	\$1,319,673	\$1,272,562	\$1,126,808	\$1,145,984	\$1,206,36
Advanced Technological Develo		+ = ,= · = ,= · =			, ,
State	\$1,188,660	\$1,145,913	\$1,162,101	\$1,255,096	\$1,484,834
Sponsored	87,554	522	33,564	36,012	279,802
Subtotal	\$1,276,214	\$1,146,435	\$1,195,665	\$1,291,108	\$1,764,63
Center for Rehabilitation Technol		φ1,140,400	φ1,125,005	<i>Q1,271,100</i>	Q1,70 1,00
_	\$895,589	\$897,443	\$928,164	\$951,081	\$939,188
State Sponsored	505,006	419,487	634,934	749,087	1,333,86
Sponsored Subtotal					\$2,273,055
Subtotal Continuing Education	\$1,400,595	\$1,316,930	\$1,563,098	\$1,700,168	φ2,273,03.
Continuing Education					
Sponsored		—	—		_
Subtotal	—	—	—		

Gr

Ľ

[

[

[

Ľ

[

Γ

Γ

[

Ľ

[

[

Ľ

Ŀ

[

Γ

Γ

Γ

Ľ

Γ

[

Ľ

Γ

Γ

Γ

Ľ

[

[

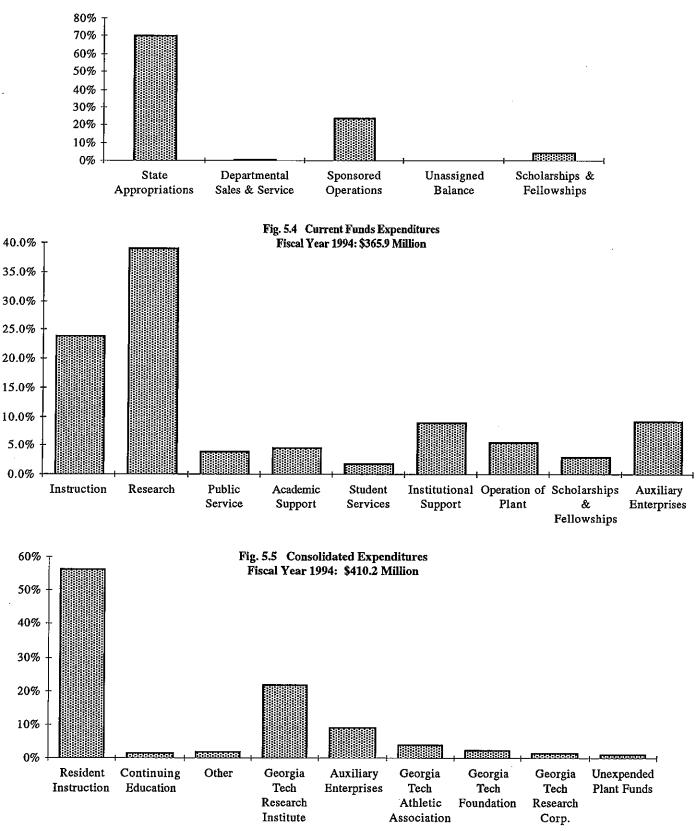
Γ

Academic Support Resident Instruction State Departmental Sponsored Total Academic Support Student Services Resident Instruction	\$13,922,362 64,249 140,226 \$14,126,837	\$16,121,021 85,642 117,302	\$15,349,840	\$14,124,765	
Resident Instruction State Departmental Sponsored Total Academic Support Student Services Resident Instruction	64,249 140,226	85,642		\$1 <i>4</i> 104 765	
State Departmental Sponsored Total Academic Support Student Services Resident Instruction	64,249 140,226	85,642		\$14 104 745	
Departmental Sponsored Total Academic Support Student Services Resident Instruction	64,249 140,226	85,642		N 12 1 1/1 1/4 N	A1 4 400 -
Sponsored Total Academic Support Student Services Resident Instruction	140,226				\$16,699,72
Total Academic Support Student Services Resident Instruction		117,302	627,940	513,332	78,16
Student Services Resident Instruction	\$14,126,837		77,587	78,439	90,77
Resident Instruction		\$16,323,965	\$16,055,367	\$14,716,536	\$16,868,66
State	\$3,698,061	\$3,770,431	\$3,830,545	\$5,852,088	\$6,223,27
Departmental	11,217	41,008	27,122	11,500	-
Sponsored	17,396	54,399	18,208	90,636	255,85
Total Student Services	\$3,726,674	\$3,865,838	\$3,875,875	\$5,954,223	\$6,479,13
nstitutional Support					
Resident Instruction					
State	\$18,445,239	\$18,448,058	\$19,567,372	\$22,386,947	\$23,968,52
Departmental	55,321	98,903	42,520	62,479	61,47
Sponsored	1,316,989	1,162,133	2,096,784	1,651,530	1,471,07
Subtotal	\$19,817,549	\$19,709,094	\$21,706,676	\$24,100,956	\$25,501,06
Continuing Education	4-27,021,012	<i>Q</i> ,,,,,,,,,,,,,,,,,,,,,,,,,,,,,,,,,,,,	φ21,700,070	φ24,100,950	φ20,001,00
State	\$25,088	\$25,191	\$24,316	\$34,304	ድኅረ ማሳ
Subtotal	\$25,088	\$25,191	\$24,316 \$24,316		\$36,72
Georgia Tech Research Institute	\$23,000	\$23,191	\$24,510	\$34,304	\$36,72
State	\$9 400 005	¢0.002.700	PD 504 471	69 (10 (10	
Subtotal	\$8,429,025	\$9,293,729	\$8,504,471	\$8,612,642	\$7,575,56
	\$8,429,025	\$9,293,729	\$8,504,471	\$8,612,642	\$7,575,56
Advanced Technology Development					
State	\$48,673	\$49,388	\$41,234	\$49,716	\$54,07
Subtotal	\$48,673	\$49,388	\$41,234	\$49,716	\$54,07
Center for Rehabilitation Technology					
State	\$2,841	\$3,648	\$3,317	\$11,800	\$14,50
Subtotal	\$2,841	\$3,648	\$3,317	\$11,800	\$14,50
Total Institutional Support	\$28,323,176	\$29,081,050	\$30,280,014	\$32, 809,417	\$33,181,94
operation of Plant					
Resident Instruction					
State	\$14,412,423	\$13,314,456	\$14,666,614	\$15,875,372	\$16,024,79
Departmental	1,365,190	1,358,991	868,609	778,231	1,572,46
Sponsored	<u> </u>		—	_	64,90
Subtotal	\$15,777,613	\$14,673,447	\$15,535,223	\$16,653,603	\$17,662,16
Continuing Education					
State	\$80,495	\$83,850	\$73,656	\$72,393	\$70,55
Subtotal	\$80,495	\$83,850	\$73,656	\$72,393	\$70,55
Georgia Tech Research Institute					
State	\$2,861,067	\$2,551,655	\$2,387,586	\$2,193,988	\$2,384,81
Subtotal	\$2,861,067	\$2,551,655	\$2,387,586	\$2,193,988	\$2,384,81
Advanced Technology Development		, ,		,,_,	22,201,01
State	\$194,350	\$196,895	\$173,007	\$201,731	\$196,73
Sponsored		38,404			φ τ γυςτυ
Subtotal	\$194,350	\$235,299	\$173,007	\$201,731	
Center for Rehabilitation Technology		₩₩₩₽₽₽₽₽₽₽₽₽₽₽₽₽₽₽₽₽₽₽₽₽₽₽₽₽₽₽₽₽₽₽₽₽₽₽₽	φ1/J,00/	φ 201,/ 31	\$190,75
State	\$32,448	\$7,844	\$2,032	¢1 0.65	¢ 45 05
Subtotal	\$32,448	\$7,844 \$7,844	\$2,032 \$2,032	\$1,965 \$1,965	\$45,35 \$45,35
Total Operation of Plant	\$18,945,973	\$17,552,095	\$18,171,504	\$19,123,681	\$20,359,62
surce: Office of the Associate Vice Presider			+==;=: 1,000	<i>~,</i> ,001	420,000,000

Table 5.3 Current Funds Expenditur				1002	1004
Area	1990	1991	1992	1993	1994
Scholarships & Fellowships-RI	\$6,102,608	\$7,980,789	\$9,612,483	\$11,442,791	\$10,663,280
Auxiliary Enterprises	\$24,168,660	\$25,225,055	\$29,016,930	\$31,333,295	\$33,656,042
Georgia Tech Athletic Association	\$10,385,000	\$12,000,833	\$13,354,866	\$14,342,013	\$15,607,914
Student Activities	\$1,678,742	\$2,746,759	\$2,760,625	\$2,690,688	\$2,753,846
Georgia Tech Foundation, Inc.	\$7,751,427	\$8,564,128	\$9,356,601	\$9,145,176	\$9,935,536
Georgia Tech Research Corp.	\$5,208,402	\$4,448,928	\$6,268,026	\$6,671,684	\$6,644,182
Unexpended Plant Funds	\$12,518,322	\$5,836,185	\$4,050,031	\$4,005,211	\$4,986,165
Unassigned Balance	·		.,,,		
Resident Instruction	\$292,372	\$346.622	\$189,490	\$64,060	\$144,324
Georgia Tech Research Institute			67	58,291	
Continuing Education	(314,639)	(349,145)	(81,878)	(188,045)	
Agricultural Research			· · · ·		
Adv. Technology Development Cente	r 20,236	1	(1,423)	12,725	
Unexpended Plant Funds		_	(\$106,559)	, 	
Center for Rehabilitation Technology	2,001	2,524	316	52,974	
Total Unassigned Balance	(\$30)	\$2	\$13	\$5	\$144,324
·····	(+)				
Reserve/Surplus					
Auxiliary Enterprises	\$4,559,129	\$3,812,613	\$2,159,501	\$3,947,881	\$3,844,357
Student Activities	155,813	142,874	(75,996)	(126,555)	(41,760)
Total Reserve/Surplus	\$4,714,942	\$3,955,487	\$2,083,505	\$3,821,326	\$3,802,597
Total Expenditures					
	\$124,935,736	\$129,535,996	\$133,302,734	\$143,727,591	\$162,160,468
Departmental	1,495,977	1,584,544	1,566,192	1,365,542	2,185,740
Sponsored	37,971,631	41,079,966	45,405,353	51,274,710	55,545,318
Unassigned Balance	292,372	346,622	189,490	64,060	144,324
Scholarships & Fellowships	6,102,608	7,980,789	9,612,483	11,442,791	10,663,280
	\$170,798,324	\$180,527,917	\$190,076,252	\$207,874,694	\$230,699,129
Continuing Education	\$5,570,237	\$5,401,954	\$5,847,022	\$5,692,989	\$5,999,612
Georgia Tech Research Institute	91,291,653	96,554,327	95,012,352	94,218,270	90,188,523
Agricultural Research	1,319,673	1,272,562	1,126,808	1,145,984	1,206,367
Adv. Tech. Development Center	1,539,473	1,431,123	1,408,483	1,555,280	2,403,050
Center for Rehab. Technology	1,437,885	1,330,946	1,574,637	1,766,908	2,332,916
Auxiliary Enterprises	28,727,789	29,037,668	31,176,431	35,281,176	37,500,399
Georgia Tech Athletic Association	10,385,000	12,000,833	13,354,866	14,342,013	15,607,914
Student Activities	1,834,555	2,889,633	2,684,629	2,564,133	2,712,086
Georgia Tech Foundation, Inc.	7,751,427	8,564,128	9,356,601	9,145,176	9,935,536
Georgia Tech Research Corp.	5,208,402	4,448,928	6,268,026	6,671,684	6,644,182
Unexpended Plant Funds	12,518,322	5,836,185	3,943,472	4,005,211	4,986,165
INSTITUTE TOTAL	\$338,382,740	\$349,296,203	\$361,829,579	\$384,263,516	\$410,215,879

Source: Office of the Associate Vice President for Planning, Budget and Finance

Fig. 5.3 Resident Instruction Expenditures Fiscal Year 1994: \$230.7 Million



Source: Office of the Associate Vice President for Planning, Budget and Finance

Gr

Π

FINANCIAL DATA BY PERCENTAGE

Area	1990	1991	1992	1993	1994
		Revenues			
Student Tuition & Fees	11.3%	11.4%	12.0%	11.7%	11.3%
Endowment Income	0.7%	0.5%	0.0%	0.4%	0.9%
Gifts & Grants	0.4%	0.1%	0.0%	0.0%	0.0%
Indirect Cost Recoveries	10.3%	9.8%	9.2%	8.3%	6.9%
Other Sources	2.4%	2.1%	3.1%	2.0%	2.7%
State Appropriation	32.5%	31.2%	29.3%	30.6%	33.0%
Departmental Sales & Service	0.5%	0.5%	0.5%	0.4%	0.6%
Sponsored Operations	30.8%	32.9%	33.6%	33.3%	31.8%
Scholarships & Fellowships-RI	1.9%	2.5%	2.9%	3.3%	2.8%
Auxiliary Enterprises	9.2%	9.0%	9.4%	10.0%	10.0%
TOTAL	100.0%	100.0%	100.0%	100.0%	100.0%
		Expenditures	· · · · · · · · · · · · · · · · · · ·		
Instruction	21.7%	22.0%	22.4%	23.4%	23.9%
Research	42.5%	42.6%	40.6%	39.2%	39.1%
Public Service	3.5%	3.3%	4.0%	3.9%	3.8%
Academic Support	4.8%	5.2%	4.9%	4.3%	4.6%
Student Services	1.2%	1.3%	1.2%	1.7%	1.8%
Institutional Support	9.6%	9.3%	9.3%	9.5%	9.1%
Operation of Plant	6.4%	5.6%	5.6%	5.6%	5.6%
Scholarships and Fellowships-RI	` 2.1%	2.6%	3.0%	3.3%	2.9%
Auxiliary Enterprises	8.2%	8.1%	9.0%	9.1%	9.2%
TOTAL	100.0%	100.0%	100.0%	100.0%	100.0%

Table 5.4 Current Funds by Percentage, Fiscal Years 1990-94

Gr

[

Ľ

ŗ

[

Source: Office of the Associate Vice President for Planning, Budget, and Finance

.

Research

Georgia Institute of Technology



Research

• Research Proposals and Awards for Fiscal Year 1994:

	Proposal	Award
College of Engineering	\$165,683,667	\$34,040,919
College of Sciences	43,034,640	12,363,169
College of Architecture	5,984,930	4,538,621
College of Computing	23,587,414	4,359,836
Ivan Allen College	8,451,421	1,348,297
Research Centers	93,217,777	15,708,527
Georgia Tech Research Institute	198,357,728	78,493,350
Institute Total	\$538,317,577	\$150,852,719

• The Georgia Tech Research Corporation, founded in 1937, has current revenues of \$138,881,358

• Since its inception in 1937, the Georgia Tech Research Corporation has administered in excess of \$1.7 billion in sponsored grants and contracts in support of Georgia Tech

• The Georgia Tech Research Institute supports a staff of 1,184 housed in 516,714 square feet of space

- The Advanced Technology Development Center (ATDC) was created in 1980
- Approximately 1,000,000 square feet of floor space is devoted to research on the Georgia Tech campus, as well as several offcampus facilities
- · Georgia Tech currently has a network of over 50 interdisciplinary centers that cut across traditional academic disciplines

Georgia Tech is a major center for advanced technology in Georgia and the Southeast. With a full-time general faculty of more than 1500 and a graduate student population in excess of 3,700, the Institute conducts research of national significance, provides research services and facilities to faculty, students, industry, and government agencies, and supports the economic and technological growth of the state. Research operations are carried out through schools, centers, and laboratories, each performing research in a particular field of interest.

Most of the research is supported by contracts with government organizations and private industry. The Georgia Tech Research Corporation, a nonprofit organization incorporated under the laws of the state of Georgia, serves as the contracting agency. It also handles patent and other financial and administrative research matters.

Much of the research activity is within the broad field of electronics, including electronic techniques and components, antennas, microelectronics, electromagnetics, and optoelectronics. Other important areas include: materials, telecommunications, bioengineering, manufacturing, environmental science and technology, signal processing, tribology, acoustics, fusion, combustion, rotary wing aircraft, energy, domestic and international economic development, computer technology and applications, and mechanics.

Areas of recent significant research developments include contributions to airline fleet and crew scheduling (yielding tens of millions of dollars in savings for the airlines involved); the identifiaction of new anti-AIDS and anti-stroke compounds; new methods for adaptation and learning in robotic agents; high-speed, low-noise, charge-coupled-device camera systems for telescopes (setting the state-of-the-art in astronomy); and concrete reinforced with carpet waste (adding recycled fiber from carpet industry waste can improve the shatter resistance, toughness, and drying shrinkage properties of concrete while easing the problem of carpet waste disposal).

Nearly one million square feet of floor space is devoted to research incorporating a number of buildings on the Georgia Tech campus, as well as several off-campus facilities. About 50 percent of the research and extension activities are managed by the Georgia Tech Research Institute, and 50 percent are managed by centers and academic schools and colleges.

	Propos	al Submission	New Res	earch Awards	
Fiscal Year	Count	Amount	Count	Amount	
1985	1,739	513,445,055	983	75,826,425	
1986	1,817	562,789,812	972	105,631,100	
1987	1,778	470,529,643	954	88,491,810	
1988	1,793	536,005,553	955	119.006,391	
1989	1,718	400,762,894	1,109	130,853,396	
1990	1,514	508,863,330	1.661	142,972,554	
1991	1,402	320,446,962	1.678	155,590,067	
992	1,550	566,693,885	1.763	141.712.725	
.993	1,672	556,812,271	1.777	162,931,920	
1994	1,684	538,317,577	2,054	162,017,212	

Table 6.1 Extramural Support

Gr

· · _ · .

Table 6.2 Research Grants and Contracts by Awarding Agence Awarding Agency	Amount	% of Tota	
U.S. Air Force	\$29,807,657	21.8	
U.S. Army	30,776,732	22.5	
U.S. Navy	8,062,734	5.9	
U.S. Department of Defense	12,436,839	9.1	
U.S. Department of Energy	1,089,290	0.8	
U.S. Department of Health and Human Services	3,018,017	2.2	
U.S. Department of Treasury	198,473	0.2	
U.S. Department of Interior	183,392	0.1	
Environmental Protection Agency	2,820,641	2.1	
National Aeronautics & Space Administration	3,685,219	2.7	
National Science Foundation	9,619,083	7.0	
Other Federal Agencies	12,413,653	9.1	
Total Federal Government	\$114,111,730	83.6	
State and Local Governments	\$2,500,176	1.8	
Misc., Industrial, and Other	19,960,530	14.6	
Grand Total	\$136,572,436		

* This summary includes only research and does not include other extramural support such as fellowships, traineeships, training grants, sponsored instruction, and instructional equipment grants.

Table 6.3 Award Unit	1989	nit, Fiscal Years 19 1990	1991	1992	1993	1994
			Number			
Engineering	474	368	388	434	417	422
Architecture	25	19	34	39	40	60
Computing	_	18	42	79	44	58
Ivan Allen	7	7	7	10	21	16
Sciences	150	113	120	153	150	161
Research Centers	133	97	92	70	63	239
GTRI	544	533	519	427	463	503
Total	1,333	1,155	1,202	1,212	1,198	1459
<u>.</u> ,			Amount			
Engineering	\$28,825,466	\$28,258,048	\$28,694,209	\$30,665,036	\$35,647,332	\$34,040,919
Architecture	577,958	611,851	1,235,037	1,490,093	2,533,126	4,538,621
Computing		1,849,778	2,141,690	5,185,111	2,449,236	4,359,836
Ivan Allen	686,302	852,566	717,153	568,712	1,152,568	1,348,297
Sciences	9,345,809	8,099,487	9,376,199	12,880,760	13,449,177	12,363,169
Research Centers	4,126,170	6,358,981	5,830,285	3,145,549	5,805,349	15,708,527
GTRI	84,709,065	86,653,674	96,192,238	72,540,673	84,237,814	78,493,350
Total	\$128,270,770	\$132,684,385	\$144,186,811	\$126,475,934	\$145,274,602	150,852,719

Table 6.3 Awards Summary by Unit, Fiscal Years 1989-94

-

**Except for the College of Engineering, and totals, data are not directly comparable to previous years due to a major academic restructuring beginning in FY 1990.

,

Ľ

[

[

Ľ

Γ

[

[

Ľ

Ľ

Ĺ

Ľ

[

[

Γ

Г

Ľ

Γ

[

Γ

Ľ

[

[

Ľ

Γ

Γ

C

Γ

Γ

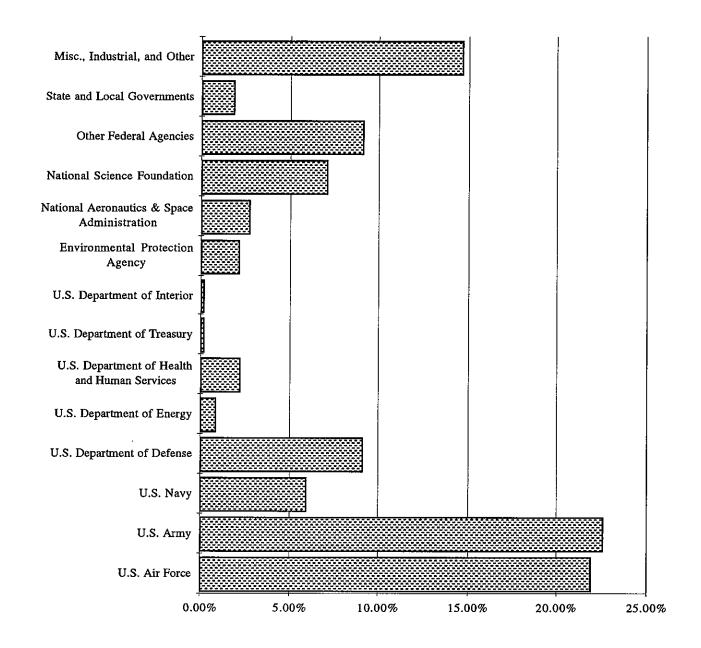
Γ

Ľ

Ľ

Ľ

Fig. 6.1 Research Grants and Contracts by Awarding Agency, Fiscal Year 1994



Gr

[]

 \Box

 \Box

 \square

 \square

 \Box

 \Box

Table 6.4 Awards Summary Detail, Fiscal Year 1994

Table 0.4 Awarus Summary Detan, Fiscar I car		Proposals		Awards*
Unit	Number		Number	Amount
College of Engineering				
Dean, College of Engineering	29	3,519,750	38	1,041,951
Aerospace	56	12,869,627	49	4,719,539
Chemical	55	12,695,275	33	2,834,010
Civil	89	16,883,171	55	4,538,768
Electrical	116	31,470,539	84	7,440,220
Industrial and Systems	43	12,219,371	44	2,022,588
Materials	56	32,122,325	33	3,108,277
Mechanical	116	40,515,205	73	6,042,719
Textile and Fiber	13	3,388,404	13	2,292,847
Total	573	\$165,683,667	422	\$34,040,919
College of Sciences				
Dean, College of Sciences	19	2,144,257	8	541,362
Biology	20	2,907,348	12	612,100
Chemistry	57	15,983,080	36	2,955,151
Earth and Atmospheric Sciences	57	11,987,336	37	4,883,546
Health Sciences	2	1,043,429	1	40,063
Mathematics	17	1,638,182	20	724,538
Physics	32	4,793,917	36	2,103,310
Psychology	14	2,537,091	11	503,099
Total	218	\$43,034,640	161	\$12,363,169
College of Architecture	53	\$5,984,930	60	\$4,538,621
College of Computing	55	\$23,587,414	58	\$4,359,836
Ivan Allen College	35	\$8,451,421	16	\$1,348,297
Research Centers	216	\$93,217,777	239	\$15,708,527
Georgia Tech Research Institute				
Aerospace Sciences Laboratory	37	11,949,924	32	4,693,717
Electronic Systems Laboratory	61	20,376,358	74	15,628,901
Electo-Optics, Environment and Materials Lab	169	32,613,408	124	11,664,844
Huntsville Research Operations	13	1,316,567	18	1,636,355
Information Technology and Communications	59	23,638,012	61	7,728,713
Management and Project Support Group	1	358,651	0	0
Program Development Office	3	2,226,014	0	0
Sensors and Electromagnetic Applications	116	77,067,374	36	18,687,112
Signature Technology	30	9,525,982	25	5,477,015
Support Services Department	3	4,430,681	2	3,200,000
Systems Development	42	14,854,757	31	9,776,693
Total	534	\$198,357,728	503	\$78,493,350
Institute Total	1,684	\$538,317,577	1,459	\$150,852,719

* Awards include only research and do not include other extramural support such as fellowships, traineeships, training grants, sponsored instruction, and instructional equipment grants.

CONTRACT ADMINISTRATION

The Vice President for Research and Graduate Programs has the responsibility for all research programs conducted by the Georgia Institute of Technology. He works with the deans, directors, and other department heads in establishing research policies and procedures. In partnership with the Office of the President and the Georgia Tech Research Corporation (GTRC), the Office of Contract Administration (OCA) provides program development assistance as well as overall contract management for the research program at Georgia Tech. Organizationally, the department is administered through four operating divisions, reporting to the Associate Vice President for Research/ Director of OCA. The Office of the Director is responsible for negotiating indirect cost (overhead) rates and for the design and maintenance of an interactive automated database. The database, which integrates all contract administration functions, is used for management control and reporting. The database is used to produce and distribute a variety of periodic management reports including: a) a monthly listing of all deliverables due the following month, b) a quarterly overdue deliverables report, c) a monthly report of all research activity, and d) a monthly report of cost-sharing commitments. In addition, specialized (ad hoc) reports are prepared on request.

The **Program Initiation Division (PID)** provides assistance that leads to the submission of formal proposals, including review and interpretation of contract requirements, determination of appropriate contract terms, and establishment of any precontract agreements. PID is responsible for submitting all proposal and grant applications for sponsored research and instruction from the Georgia Tech Research Corporation and the Georgia Institute of Technology. PID contracting officers review proposals and cost estimates for compliance with sponsor requirements and Institute policies, and prepare the business portion of proposals. PID serves as the sponsor's point of contact for business matters during the evaluation process, negotiates the final terms of the contract or grant, and signs, in conjunction with an officer of GTRC, the resulting agreement. In addition, PID handles contract modifications which increase the funding of existing projects.

The **Program Administration Division (PAD)** has the responsibility for monitoring active grants and contracts. Upon receipt of a signed agreement from PID, an initial in-depth review of the award documents takes place and relevant initiation forms are prepared and distributed. Complete project files are established and maintained for the duration of the program. All post-award project modifications to existing programs are processed by PAD so long as there is no increase in funding. PAD is also responsible for the preparation, monitoring, and closeout of subcontracts and consulting agreements issued by Georgia Tech. Liaison with project sponsors is maintained by PAD contracting officers through responses to contractual situations or requests on day-to-day administrative matters. Responsibilities include monitoring programs to see that potential problems in meeting contractual obligations (i.e., assurance of satisfactory performance, submission of all deliverables, etc.) are called to the attention of Georgia Tech management in a timely manner.

The Contracting Support Division (CSD) provides a multitude of services internally to OCA as well as to the entire university. CSD researches the literature and publicizes announcements of funding opportunities. CSD orders and distributes requests for proposals (RFPs) and assists individual researchers in program development activities. Two newsletters, *Research News* and *Research Opportunities*, are published by this division. CSD distributes all proposals and deliverable reports and serves as the filing center for project files and progress reports, pending receipt of final reports, and subsequent submission to the Archives section of the Georgia Tech Library. CSD is responsible for all closeout actions, i.e., submission of final billing and research property and patent reports, accounting for the disposition of classified documents, and verification that deliverable requirements have been satisfied. CSD is also responsible for the preparation and administration of Small Business Administration (SBA) subcontracting plans.

The **Printing and Photographic Center (PPC)** is the only organized replication facility on the campus of Georgia Tech. Its printing and photographic departments serve not only the needs of the rapidly expanding research activities, but those of the academic units as well. Faculty and students benefit from its modern quick copy facility and research copy center where reports and other documents are reproduced and assembled. A layout section is available to assist in translating concepts into plate-ready material for printing. Supporting the press facility is a copy camera capable of making enlargements or reductions of engineering drawings or photographs and a typesetting unit. The photographic department is equipped with a wide variety of cameras for either in-house or research laboratory use. PPC is well-equipped to meet the instructional, research, and administrative requirements of a major academic institution.

Gr

GEORGIA TECH RESEARCH CORPORATION

Founded in 1937, the Georgia Tech Research Corporation (GTRC) is a state chartered not-for-profit corporation serving Georgia Tech as a University System of Georgia approved cooperative organization. By charter GTRC "...shall be operated exclusively for scientific, literary and educational purposes...conduct laboratories, engage in scientific research, and distribute and disseminate information resulting from research...". GTRC is an IRS section 501(c)(3) not-for-profit organization and is located on campus in the Centennial Research Building.

GTRC serves as the contracting agency for all of the sponsored research activities at Georgia Tech. It also licenses all intellectual property (patents, software, trade secrets, etc.) created at Georgia Tech. All funds collected by GTRC are used to support various Georgia Tech programs requested by the Institute and as approved by the GTRC Board of Trustees.

Revenue	1994	1993	1992
Sponsored Research	\$136,805,648	\$135,897,399	\$130,330,545
License and Royalty	1,882,380	2,285,185	1,760,698
Investment & Other	193,330	123,110	292,502
Total Revenue	\$138,881,358	\$138,305,694	\$132,383,745

In addition to paying for sponsored research costs, license and royalty fees, and all corporate operating expenses during Fiscal Year 1994, GTRC provided more than \$5.7 million to Georgia Tech in the form of grants and funded support programs.

Table 6.6 Grants and Funded Support Programs, Fiscal Year 1994

Support	Amount	
(Operations	
Equipment and facilities grants	\$2,500,000	
Equipment matching grant	1,000,000	
Equipment leasing expenses	244,893	
Contingency and liability support	389,545	
Focused Research program grant	<u>150,000</u>	
Total	\$4,284,438	
Personnel, Rec	ruiting, and Development	
Senior research leadership/incentive grants	\$650,000	
Contract development/technology transfer expenses	115,417	
Woodbury Research Site	70,177	
Ph.D. support and tuition assistance programs	234,112	•
Foreign travel and professional society support	100,905	
Promotional expenses/Georgia Research Alliance	115,559	
Faculty computer purchase program	50,382	
New faculty moving expenses	67,161	
Faculty and staff recognition/awards program	39,600	
Total	<u>\$1.443.313</u>	
Total Support	\$5,727,751	

Additionally, GTRC assists Georgia Tech in obtaining quality research space, enters into long-term leases for specialized research equipment, and conducts other research support programs as requested by the Institute.

Source: GTRC Vice President and General Manager

Ĺ

Ľ

[

Į

Ľ

Ľ

Ĺ

ſ

£

[

ſ

E

C

Ĺ

Ľ

Г

Ľ

Γ

Г

Г

Γ

Γ

C

Γ

Γ

C

C

E

Ĺ

GEORGIA TECH RESEARCH CORPORATION

Name	Office	
Dr. James G. Roche	Chairman	
Mr. William T. Smith	Vice Chairman	
Dr. G. Wayne Clough	President	
Mr. Ronald M. Bell	Vice President and General Manager	
Dr. Michael E. Thomas	Vice President for Research	
Mr. Richard H. Truly	Secretary	
Dr. W. Denney Freeston	Treasurer	

. . ~~~~

Table 6.8 Georgia Tech Research Corporation Trustees Trustee

Trustee	Title
Dr. William M. Beckenbaugh	V.P. and Director, Advanced Interconnect Laboratories, Motorola Inc.
Dr. G. Wayne Clough	President, Georgia Tech
Mr. Ben J. Dyer	Chairman, Intellimedia Corp.
Mr. J. Thomas Gresham	President, Callaway Foundation, Inc.
Dr. Richard A. Matula	President, Institute of Paper and Science Technology
Dr. Thomas J. Malone	President, Milliken & Co.
Ms. Shirley Mewborn	V.P. and Treasurer, Southern Engineering Co.
Dr. Demetrius T. Paris	V.P. for Research and Graduate Programs, Georgia Tech
Dr. James G. Roche	Corp. V.P. and Chief, Advanced Development, Planning & Public Affairs Officer, Northrop
	Grumman Corporation
Mr. Julius C. Shaw	Chairman, Shaw Industries, Inc.
Dr. Albert P. Sheppard, Jr.	Professor of Mathematics, Florida Southern College
Mr. William T. Smith, Jr.	V.P. and Area Manager, IBM
Dr. Michael E. Thomas	Provost and Vice President for Academic Affairs, Georgia Tech
Dr. John A. White	Dean of Engineering, Georgia Tech

Table 6.9 Georgia Tech Research CorporationTrustees Emeritus Trustees Emeritus Title

ALLOWOOD EMICINUD	
Dr. Ernest A. Baillif Dr. James E. Boyd	Former Senior V.P. Engineering and Research, Whirlpool Corp. Former Director, Georgia Tech Research Institute
Dr. William B. Harrison	Former Senior V.P., Southern Company Services
Mr. E. E. Renfro, III Mr. Glen P. Robinson, Jr.	Former Director, Nuclear Operations, Florida Power Corporation
Mr. Kenneth G. Taylor	Former Chairman, Scientific-Atlanta Former President, Simons-Eastern Engineering
-	

Gr

¢

To stimulate cooperation in emerging areas of education and research, Georgia Tech has established a network of more than 50 centers that cut across traditional academic disciplines. Drawing upon human and technical resources throughout the university, the centers provide an interdisciplinary setting for addressing basic and applied problems of interest to government and private enterprise. They also provide a mechanism for interdisciplinary thrusts in graduate and undergraduate education.

The management of these centers is coordinated through the Office of Interdisciplinary Programs (OIP). Centers are established and terminated as needs and opportunities change. Tech's centers involve faculty from academic colleges and from the Georgia Tech Research Institute (GTRI). GTRI provides additional flexibility to research at Georgia Tech and complements academic programs. All of Tech's interdisciplinary centers perform sponsored research on a contractual basis. Industry affiliate memberships are also available through several of the centers. Membership benefits include special access to Tech's broad technical resources, cooperative research programs, and timely technical reports and preprints. A brief description of each of the centers follows:

The Apparel Manufacturing Technology Center (AMTC), established in 1988, has as its primary objective to develop and transfer advanced manufacturing technology to the U.S. apparel manufacturing industry, with particular emphasis on modernizing firms which contract with the U.S. Defense Logistics Agency (DLA). Major activities of the center are to establish and operate a pilot plant to demonstrate advanced manufacturing technology; establish and operate a service to disseminate information on new technologies and their application to the U.S. apparel industry; conduct short-term research projects for developing new technology for improving management, manufacturing productivity, and competitiveness in the U.S. apparel industry; and establish a coalition of industry members to advise and support the AMTC.

The Advanced Technology Development Center (ATDC) was formed in 1980 by the Governor and General Assembly to increase the high technology business base in Georgia. ATDC fulfills this objective by providing business assistance to start-up technology companies, supporting technology commercialization ventures, and assisting in economic development efforts in key technological areas around the state. Headquartered in Atlanta, the ATDC promotes the development of advanced technology-based companies throughout Georgia.

The mission of the Bioengineering Center (BEC) is to foster, nurture, and encourage involvement in campus activities that support and expand the intersection between the engineering disciplines and the life sciences. To accomplish this mission, faculty and staff undertake research programs and offer educational opportunities in which engineering principles are applied to problems in biology and medicine. Additionally, activities related to technology transfer and economic development are undertaken.

The Biosciences Center (BSC) is a focal point at Georgia Tech for research in molecular biology, microbiology, biochemistry, biophysics, and biochemical engineering. The center provides NMR and protein and DNA Synthesis facilities to assist research projects. Major projects include drug design, environmental toxicology, immobilization technology, microbial physiology, molecular genetics, and structural biology. ſ.

Γ

Γ

[

Γ

C

[

[

Ľ

[

ſ

Γ

Γ

Γ

Γ

Ľ

Γ

C

Γ

[

[]

Ľ

C

Γ

Γ

Ľ

C

Γ

ſ

Ľ

[

The mission of **The Center for Public Buildings** (CPB) is to identify, collect, interpret, and apply appropriate information to support the conservation of older and historic public buildings. There are approximately 100 million buildings in the U.S. and many of these are old, historic, and in public ownership. These owners often have great difficulty making sound repair and rehabilitation decisions because they lack accurate information about their own resources and about treatment materials and techniques. Major activities consist of developing standardized and automated methodologies for evaluating older buildings and/or archaic materials. Several PC-based building evaluation applications have been developed for Federal agencies. The Center created the first expert system in the historic preservation field.

Research and educational activities at the Center for Computational Materials Science(CCMS) involve faculty, research scientists, postdoctoral fellows, visiting scholars, and students. The main research activities focus on large-scale computer simulations of materials systems and processes of fundamental and technological significance. These activities include molecular dynamics simulations of growth and properties of finite and extended materials systems, surface and interfacial phenomena, tribology, lubrication and wear mechanisms, dynamics and rheology of confined polymers, reaction mechanisms of environmental and biological relevance, high-energy impact phenomena, nanocrystalline systems, transport and conductivity with and without the influence of strong magnetic fields in mesoscopic metallic and semiconductor systems, and molecular design of novel materials.

The Center for Dynamical Systems and Nonlinear Studies (CDNS) was established to strengthen the existing research activities in the School of Mathematics with special focus on dynamical systems, differential equations, nonlinear analysis, and applications. Most research of the Center and affiliated faculty is devoted to the dynamical systems defined by ordinary, functional, and partial differential equations. Specific topics emphasized are stability, nonlinear oscillations, bifurcations, singular perturbations, asymptotic behavior, fractals, image compression, scientific visualization, stability of matter, Schroedinger operators, dynamics of numerics, and numerical analysis.

The Composites Education and Research Center (CERC) coordinates educational programs and promotes Interdisciplinary research on the design, manufacture, and application of composite materials. These activities incorporate polymeric, metallic, and ceramic fibers and matrices. The Composites Manufacturing Research Program is one focus within CERC.

In 1982, the U.S. Army selected Georgia Tech as one of three American universities to house a **Center of Excellence in Rotary Wing Aircraft Technology** (CERWAT). Vertical lift technology, increasingly vital to the Army, has lagged behind fixed wing aircraft. To bridge this gap, the center explores new concepts in rotorcraft design, including aerodynamics, aeroelasticity, structures and materials, and flight mechanics and controls. The Georgia

Source: Office of the Vice President for Interdisciplinary Programs



Tech Center has been renamed twice by the Army and is now the Center of Excellence in Rotocraft Technology (CERT).

The Center for High Yield Pulp Science (CHYPS) was established to gather industrial support for high yield pulping research and development. Industrial sponsors are invited to join an exciting new research initiative designed to improve their competitiveness in the areas of high yield pulp science. The initiative, an alliance of the collective expertise and talents of the Georgia Institute of Technology, the Institute of Paper Science and Technology, and the Herty Foundation, has created a unique opportunity to develop and promote the use of high yield pulps at improved quality and lower production energy.

The Industry/University Cooperative Center for Information Management Research (CIMR), developed at the University of Arizona and the Georgia Institute of Technology, supports research that integrates information systems concepts in to end-user computing research. Emphasis is placed on the application of information systems theory, both technical and managerial, to current and future business and government environments.

Computer Integrated Manufacturing Systems (CIMS) is a graduate certificate program for students interested in manufacturing. Students enrolled in the CIMS program pursue a graduate degree (e.g., M.S., M.E., M.S.I.E.), in one of nine participating academic units (Aerospace Engineering, Chemical Engineering, Civil Engineering, Electrical Engineering, Industrial and Systems Engineering, Mechanical Engineering, Textile and Fiber Engineering, Management, and the College of Computing). The CIMS certificate is awarded by the College of Engineering to those students who receive their graduate degrees and meet an additional set of CIMS requirements. Thus, the CIMS certificate is an enhancement to an existing degree program, not a degree substitute.

Established in 1991, the Center for International Standards and Quality (CISQ) assists Southeastern firms to understand and meet quality assurance standards necessary for successful exporting to Europe, the Pacific Rim, and elsewhere. Services consist of providing information on and updating of standards, training in standards-related topics, technical assistance to firms, and research projects on issues related and quality standards.

The Center for International Strategy, Technology, and Policy (CISTP) of Georgia Tech is a multidisciplinary policy and research organization working with business, government, and academic institutions around the world to develop policy recommendations and information on a range of international issues. CISTP hosts conferences, conducts research, and publishes reports in three fields of concentration: the Pacific Rim and Asia, Europe and global media, and communications in international relations.

The **Computational Mechanics Center** (CMC) is a world recognized center of excellence in the field of computational modeling of complex mechanical phenomena. This multidisciplinary center, which combines mathematics, theoretical mechanics and computational algorithm implementation, currently performs broad-based, state-of-the-art research in the following areas: micromechanically based constitutive development of advanced engineering materials such as monolithic ceramics and ceramic composites; threedimensional static and dynamic fracture mechanics of advanced materials which exhibit nonlinear constitutive response, such as phase transformations and brittle microcracking; instabilities in non-linear material deformation, such as shear banding, multiscale space structure dynamics and control through embedded actuators; two- and three-dimensional modeling of fluid structure interactions with thick composite shells; and distributed damage site interaction as found in structural aging, especially those found in aircraft and computational modeling of manufacturing processes, such as forging and residual stress-related phenomena.

The primary purpose of the **Composites Manufacturing Re**search **Program** (CMRP) is to promote multidisciplinary, undergraduate and graduate education, and research in the area of composites manufacturing and testing. This is accomplished through the Institute-wide Composites Manufacturing Laboratory in the Manufacturing Research Center. The lab consists of a 5,000 square foot high-bay area, which houses industrial polymer and composites processing equipment, and a 1,000 square foot chemistry and non-destructive testing laboratory.

The Center for Optical Science and Engineering (COSE) coordinates a broad spectrum of research and teaching activities in the areas of optical materials, optical physics, optical devices, optical systems, optical information processing, integrated optics, and opto-electronic device integration. Activities are centered primarily in the School of Electrical & Computer Engineering, the School of Physics, and GTRI's Electro-optics, Environment and Materials Laboratory.

The primary goal of the **Construction Research Center** (CRC) is to support U.S. industry in all aspects of construction technology and information exchange. The center performs construction research and provides a full spectrum of services to industry relating to technology transfer, information retrieval, and education and training programs.

Created in 1980, the Center for Rehabilitation Technology (CRT) designs, develops, and evaluates adaptive devices and equipment to assist disabled persons by removing functional barriers in the workplace, home, and community environment. The center combines the talents of its core staff with those of faculty and students and works in close collaboration with rehabilitation counselors in Georgia's Department of Human Resources.

The Center for Sustainable Technology (CST) responds to the challenge of sustainable development and conducts a comprehensive and cooperative examination of strategies to shorten the learning curve on sustainable technologies. In collaboration with the World Engineering Partnership for Sustainable Development (WEPSD), the CST will help build an interdisciplinary coalition whose professional objectives and ethics supports the goals of sustainable development, and encourage the development of an international network of Centers for Sustainable Technology.

The objective of the CALS Technology Center (CTC) is to promote the accomplishments of CALS (Computer-aided Acquisition, Logistics and Supportability) tasks by government and indus-

Source: Office of the Vice President for Interdisciplinary Programs

try in the U.S. The Center provides national and regional leadership in the development of CALS standards, technology, and practice for the exchange of product and process information among government and industrial organizations.

In early 1986, the Atlanta University Center, Inc. and the Georgia Institute of Technology (AUC/GIT) signed an agreement for the mutual exchange of professionals with the China Association for International Exchange of Personnel (CAIEP) of the People's Republic of China (PRC). The China/U.S. Professional Exchange Program (CUPEP) has been established by AUC/GIT to administer and conduct the placement of Chinese professionals in appropriate locations in the United States and U.S. experts in China. The purpose of these exchange activities is to acquire and foster greater understanding between the peoples and cultures of the PRC and the U.S. Ultimately, the enhancement of economic, scientific, and technological development and the strengthening of friendly cooperation between the two countries will result.

The objectives of the Energy Analysis and Diagnostic Centers (EADC) are two-fold: to provide energy conservation and waste minimization assistance to small and medium-sized manufacturing plants located in the Southeast; and to give engineering students first-hand experience in manufacturing technologies, energy use, and industrial energy conservation techniques. The Center has been sponsored by the U.S. Department of Energy for 15 years. Georgia Tech is one of 30 universities that participate in this program. The EADC's were mentioned in the latest National Energy Strategy as a proven program for promoting energy conservation. Manufacturers consistently implement over 50 percent of the recommendations identified by the EADCs.

The primary objective of the Georgia Tech Economic Development Administration's University Center (EDAUC) is to stimulate the expansion and diversification of existing industry, support the formation of new, economically sound enterprises, and encourage the development and expansion of enterprises owned by minority individuals. The EDA Center is currently focused on serving Georgia's existing industry. The specific objective of this effort is to assist communities with the establishment/maintenance of an existing industry program and is embarking on a pilot project using GIS as a business development tool. For further information, contact Art Brown at 894-0051.

Georgia Tech's Economic Development Institute (EDI) advances economic development in the state and regional communities, and improves the competitiveness of industry and business. EDI contributes to the economic well-being of Georgia and the Southeast through transfer of technologies and innovative management practices via new enterprise development, and by researching for, and responding to economic development needs of communities and local, state, and federal governments. As Georgia Tech's single entry point to campuswide economic development resources, EDI coordinates outreach activities throughout the institute and applies appropriate technical resources where needed.

Emory University School of Medicine and the Georgia Institute of Technology, recognizing the increasing importance of an interdisciplinary approach to problems of health care, established the Emory/Georgia Tech Biomedical Technology Research Center (EM/GT). The purpose of the Center is to create and sustain an environment in which collaborative research and education in the medical, biological, engineering, and physical sciences can flourish, and through which advances in research will be transferred to the delivery of health care. [

[

[

ſ

[

[

[

[

[

[

Ĺ

[

[

Ĺ

Γ

[

Ľ

[

Ľ

[

[

[

[

[

Ľ

[

Ľ

C

Γ

The Environmental Resources Center (ERC) is comprised of the Georgia Water Research Institute (GWRI) and the Environment Radiation Laboratory (ERL). GWRI organizes and administers water resources research projects throughout Georgia, with assistance from the University of Georgia's Institute of Natural Resources. The ERL performs radiation measurements of samples taken throughout the state and studies the impact and movement of radioactivity in the environment.

The mission of the Fluid Properties Research Institute (FPRI) is to measure, predict, and disseminate data on thermophysical properties and phase equilibria of fluids and fluid mixtures. The institute has the capability to study a wide range of materials including organic chemicals, pharmaceuticals, molten salts, and concentrated electrolytes. Applications include process design, safe operation, and environmental control.

The Fusion Research Center (FRC) provides an intellectual focus on fusion-related educational and research activities, external recognition via the distribution of technical reports, and a computer connection to the national Fusion Computing Network and maintains a research library of international reports. The FRC provides seed money for proposal development and support for graduate students and hosts fusion-related meetings. Primary areas of faculty and student research during the past year were plasma transport processes, fusion reactor design, plasma diagnostics and experimentation, and plasma edge physics data and computations.

Telecommunications Research Center The Advanced (ATRC) operates the Georgia Center for Advanced Telecommunications Technology (GCATT), a division of the Georgia Research Alliance. The GRA and its centers are a unique partnership of industry, academia, and government, and are part of the Governor's high tech economic development initiative. GCATT's overall mission is to provide focus to university-based research that helps shape, support, and promote the state's advanced telecommunications industry. GCATT's specific missions are: to further economic development in Georgia; to advance the qualtiy and costeffectiveness of education, health care, and human services; to conduct basic and applied research in advanced telecommunications; and to further the development of enlightened public policies. Through these efforts, GCATT provides a common meeting ground for collaborative work among the converging telecommun ications, cable television, computing, consumer electronics, and content industries.

The Center for Geographic Information Systems (GIS) (and Spatial Analysis Technologies) is a collective effort on the part of academic and research faculty to provide a multidisciplinary organization committed to continuing research vitality and education in GIS and related activities throughout Georgia and the nation. Research is focused on innovations in spatial data collection,

Source: Office of the Vice President for Interdisciplinary Programs

management, and new techniques to analyze and use these data.

The GIT/MCG Biomedical Research and Education Program is a component of the Bioengineering Center. Georgia Tech and the Medical College of Georgia have missions with synergistic potential in areas where the application of engineering principles can enhance medical research and education, technology transfer, and economic development. This program helps to encourage interinstitutional interactions in which faculty and students at both universities undertake collaborative activities that promote the synergism inherent to the fields of medicine, allied health, and engineering.

The Georgia Procurement Assistant Center (GPAC) was formed to assist Georgia businesses in obtaining federal government contracts. The center is Department of Defense funded so there is no charge for services such as location of government buying activities, purchasing specified items, assistance with preparation of required forms, computer matching of government opportunities, determining the volume and price of previously contracted products/services, assistance in understanding bid process and terminology, assistance in bid and proposal preparations, access to federal specifications and standards, access to federal acquisition regulations, or assistance in quality control programs.

The primary mission of the Georgia Productivity and Quality Center (GPQC) is to assist business and industry by creating, identifying, and supporting strategies which improve organizational productivity and quality, and enhance the work environment of employees. Established in 1975, the center assists companies in the development and implementation of improvement plans by focusing in the areas of management, product quality, employee evolvement, and technology utilization.

The Graphics Visualization and Usability Center (GVUC) conducts research and teaches courses in computer graphics, user interfaces, scientific data visualization, computer animation, medicalimaging, image processing and understanding, and the ability of humans to perceive images and to effectively employ user interfaces. As an interdisciplinary center, intellectual foundations are drawn from computer science, mathematics, psychology, industrial and systems engineering, and computer engineering. Associated with the center is the Scientific Visualization Laboratory, a campus-wide service of Client Services/OIT, providing state-ofthe-art computer graphics facilities to the Georgia Tech campus.

Research interests of the Health Systems Research Center (HSRC) include the design, implementation, and evaluation of health care delivery systems. Established in 1969, HSRC activity has included such diverse environments as emergency medical services, rural health care delivery, health maintenance organization development, corporate health promotion, and international health care.

In 1993, the Institute for Bioengineering and Biosciences (IBB) was established at Georgia Tech, bringing together biochemistry, bioengineering, and biology. The Institute includes the Bioengineering Center, the Biosciences Center, and the Emory/ Georgia Tech Biomedical Technology Research Center. Through the renovation of existing buildings, a Bio-Complex will open on the Georgia Tech campus in 1996. This will house the new Institute for Bioengineering and Biosciences.

The Indoor Environment Research Consortium (IERC) is a university-based consortium between Georgia Tech, Virginia Polytechnic Institute and State University (VPI), and Emory University. The IERC's purpose is to create and sustain an environment that will nurture interdisciplinary research, education, technology transfer, and economic development in the physical, engineering, behavioral, medial, and biological sciences.

Manufacturing Research Center (MARC) is a facility that supports the manufacturing oriented research, development, and educational objectives of Georgia Tech. The 120,000 square foot facility, which opened in November 1991, in conjunction with the high quality professional resources at Georgia Tech, is an outstanding resource for industry. The Center provides new opportunities for industry, government, and academia to collaborate in pursuit of state and national objectives to strengthen the U.S. industrial base and to meet the competitive demands of the international marketplace. This is accomplished through interactions within the MARC consortia, contracts with industry, and government sponsored research. The makeup of the building residency encourages interdisciplinary programs and a team approach to problem solving, thus fulfilling the MARC philosophy: "Teaming to Win."

The Microelectronics Research Center (MiRC) provides facilities, infrastructure, and teaming environment to enable and facilitate interdisciplinary research in microengineering: the integration of microelectronics, integrated optoelectronics and microsensors and actuates. The MiRC is housed in a new (1989) 100,000 sq. ft. building plus a 20,000 ft. annex, which includes six electronic and optoelectronic materials labs, eight labs for microelectronic design and testing, and eight labs for optoelectronic device design and testing. A 7,000 sq. ft. cleanroom provides complete microfabrication facilitilites. Over 50 faculty and more than 120 graduate students (plus undergraduates) conduct credit-bearing thesis in the areas above.

The Multimedia Technology Laboratory (MMTL) is responsible for the development of the interactive presentation systems which were used to help sell Atlanta's bid for the 1996 Summer Olympic Games. The technology being developed by the Laboratory is anticipated to have a wide application to such requirements as instructional technology, distance learning, presentation systems technology, and any area that involves state-of-the-art multimedia technology. The Laboratory is working in a wide range of computing and communications technologies, developing the "tools" required to integrate video, audio, and computer technolo gies for unique applications. The Laboratory makes wide use of both graduate and undergraduate students and works cooperatively with a number of other units of the Institute.

The Mechanical Properties Research Laboratory (MPRL) addresses mechanical behavior problems in a wide range of materials including metals, ceramics, polymers, and composites. The laboratory houses some of the most modern mechanical test analytical instruments available. Research capabilities include tensile, fatigue, fracture toughness and creep testing, X-ray diffraction, scanning and transmission electron microscopy, ion implantation,

Source: Office of the Vice President for Interdisciplinary Programs

and quantitative image analysis.

The Nuclear Research Center (NRC) consists of two major facilities: a five megawatt research reactor and a hot cell laboratory. Ongoing research includes trace element analysis, neutron radiography, food preservation, agricultural science, and the production of radioisotopes for medical and industrial use. The center also assists industry by training personnel in the use of radiation monitoring equipment and in handling radioactive substances.

A coordinated Office of Environmental Science, Technology, and Policy (OESTP) has been established at Georgia Tech to facilitate more than 200 faculty to address regional, national, and global critical environmental issues. Waste minimization, environmental restoration technology, advanced energy conservation technology, state-of-the-art sensor instrumentation development, coordinated field studies and economic assessment provide an integrated base for comprehensive policy studies.

The Polymer Education and Research Center (PERC) serves, through its programs that span across six schools and GTRI, to facilitate both research and education in this critical multidisciplinary field at Georgia Tech. It comprises of over 25 faculty and 70 graduate students who are pursuing research in the full breadth of polymer science and enginerring, ranging from synthesis of polymers for electronic and composite applications, through polymer reaction engineering, solid-state polymerization, formation of high volume and high performance fibers, processing and properties of electronic and composite materials, and recycling/reprocessing of polymeric materials, to applications of polymers in Aerospace, Civil Engineering, Biomedical Engineering, Microelectronics and Textile Engineering. This group's expertise is complemented by comprehensive research facilities in polymerization, processing, testing and chemical/morphological analysis of polymers. The major strength of PERC lies in its ability to achieve synergistic integration of different fundamental disciplines in its research, and in training undergraduate and graduate students to accomplish the same in their careers beyond Georgia Tech.

The primary objective of the Southeastern Trade Adjustment Assistance Center (SETAAC) is to provide management and technical assistance to Southeastern manufacturing firms who experience declines in sales and employment due to competition from imported products. Major activities include assistance to firms in preparing applications for program services and submitting to the U.S. Department of Commerce; performing diagnostic analysis study of eligible firms to assess strengths and weaknesses, and providing competitive assessment of all of the firm's functional areas including manufacturing, sales and marketing, finance and accounting, and management practices; development of a recovery strategy to help the firms regain a competitive position; and assistance in implementation of the recovery strategies.

The Specialty Separations Center (SSC) develops and applies modern high-tech separation methods to industrially and socially important problems. Applications include environmental control, energy, biotechnology, pharmaceuticals, fine chemicals, electronic materials, polymers, food processing, pulp and paper, and textiles. This work is collaborative between Georgia Tech scholars in chemical engineering, chemistry, biology, and environmental studies, and faculty from the Institute of Science and Paper Technology. [

[

[

[

[

[

[

[

[

[

[

[

Γ

[

Γ

Ĺ

Ľ

[

[

[

Ľ

Γ

[

[

[

[

Γ

Γ

C

Γ

Γ

The Technology Policy and Assessment Center (TPAC) undertakes research on the policy issues relating to technology. Center associates share interests in the implications of emerging technologies. Core competencies include technology forecasting and technology opportunities analysis, evaluation of R&D programs, and risk management and assessment. Current activities include support of an Annual Georgia Technology Forum.

The Transportation Research and Education Center (TREC) was established in 1991 to promote multidisciplinary research and education in transportation. Center faculty and research staff are dedicated to examining the role transportation plays in the social and economic fabric of society. In addition, the Center promotes the investigation of new transportation technologies and their likely environmental, financial, and societal impacts.

The mission of the University Center of Excellence for Photovoltaics Research and Education (UCEP) is first to improve the fundamental understanding of the science and technology of advanced photovoltaics (PV) devices, second to fabricate record high efficiency solar cells, and third to provide training and enrich the educational experiences of students in this field.

The Center for Enterprise Systems (CES) was formed to stimulate technology transfer from the University to industry in the information technology area. CES focuses on helping industrial enterprises to use information technology to achieve competitive advantage. Among the Center's recent activities are the establishing of an executive roundtable, called the Senior Executives Roundtable on the Business Impacts of Information Systems (SERBIS), and setup and operation of the Business Process Engineering Modeling and Simulation Laboratory.

The Electronic Packaging Research Center (PRC) is a crossdisciplinary Engineering Research Center funded by NSF, State of Georgia, Sematech/SRC, and the US Electronics Industry. It's vision is to improve electrical performance, cost, size, and reliability of electronics products in consumer, computer, automotive, and telecommunications industries by an order of magnitude in each. It involves 45 faculty and 150 students from eight engineering and science schools across Georgia Tech.

On October 1, 1994, Georgia Tech merged three logistics-related organizations as **The Logistics Institute** (TLI). The Materials Handling Research Center (MHRC) and the Logistics Engineering Center (LEC) joined the then existing TLI, which conducts educational programs in logistics. The merger combined all logistical units to provide one resource meeting industry's need in logistics research and education. The new organization will: conduct contract, consortium, and interaniversity research in all areas of logistics; offer academic and professional programs in logistics. Research will be conducted on both the Georgia Tech and the University of Arkansas campuses, the latter as a university partner with the MHRC, in the areas of material handling and logistics systems.

Source: Office of the Vice President for Interdisciplinary Programs

GEORGIA TECH RESEARCH INSTITUTE

The Georgia Tech Research Institute (GTRI) is a nonprofit, clientoriented applied research organization that is an integral part of Georgia Tech. It was chartered by the Georgia General Assembly in 1919 and activated in 1934. GTRI plans and conducts focused programs of innovative research, education, and economic development that advance the global competitiveness of Georgia, the region, and the nation. Working closely with academic colleges and interdisciplinary centers in areas of research, education, and service, GTRI plays a vital role in helping Georgia Tech reach its goals.

Staff

The GTRI staff has expertise in most recognized fields of science and technology. As of December 31, 1994, GTRI had 1,184 employees, including 488 full-time engineers and scientists, and about 255 full-time support staff members. The other employees include additional faculty members, students, and consultants who work in the research program on a part-time basis.

Recent Research Funding Trends

GTRI programs account for approximately 60 percent of Georgia Tech's sponsored research volume. GTRI's total research activity in FY 94 declined by 3.7 percent to a level of \$94.6 million. The distribution of contract sponsors showed relatively small changes. The Department of Defense share of the total sponsorship base dropped somewhat, from 77 to 72 percent, while R&D sponsored by other federal agencies rose from 6.6 to 9.6 percent of the total.

Strategic Directions

In 1993, GTRI took a fresh look at the direction of its operation in the light of changing national defense needs, the increasing competitiveness of the global economy, social crises, and emerging technological trends. The strategic plan that resulted from these discussions identified 19 goals and 30 strategies for reaching GTRI's goals.

In broad terms, the organization intends to maintain its current strong base of defense-sponsored research while becoming a more active participant in federal efforts to develop commercial uses for defense technologies. The transfer of technology to Georgia and U.S. businesses remains one of GTRI's highest priorities. Plans call for the continuation of strong initiatives in environmental technology, advanced transportation, educational technology, medical technology, modeling and simulation, and electronics manufacturing.

Organization

Gr

GTRI's activities are coordinated with the research conducted in Georgia Tech's academic colleges and interdisciplinary research centers. A key goal of GTRI is increased academic collaboration with instructional faculty.

GTRI's research activities are conducted within eight laboratories which have focused technical missions and are linked to one another by coordinated program thrusts. Interaction among these units is common, and joint teams can readily be formed in areas of mutual interests to combine expertise to provide optimum service to the client. The eight laboratory units and descriptions of their primary activities are as follows:

Aerospace Sciences Laboratory (AERO). This laboratory performs research in computational fluid dynamics, experimental aerodynamics, wind tunnel testing, aircraft structural analysis, high speed flight, rotorcraft, aeroacoustics and advanced air/ground vehicle systems. This research is primarily funded by NASA, the U.S. Army, the U.S. Air Force, the Advanced Research Projects Agency, Federal Highway Administration, Georgia Department of Transportation, and private industry. Current research contracts in the Aerospace Sciences Laboratory include acoustics (NASA, USAF, and Ford Motor Company), aerodynamic configuration analysis (NASA, USAF, and Lockheed), computational fluid dynamics (NASA and USAF), aircraft structures (USAF), flight performance analysis (USAF), flight test management (USAF), unmanned air vehicles (U.S. Army), electric ground vehicles (ARPA), traffic intelligent transportation systems (Federal Highway Administration), and advanced traffic/highway engineering (Georgia Department of Transportation).

Electronic Systems Laboratory (ELSYS). This laboratory works in the broad areas of concepts analysis, countermeasures development, and electronic support measures. In concepts analysis, ELSYS serves Georgia Tech as a focal point for development and evaluation of electronic defense concepts. Major activities involve advanced concepts analysis, test and evaluation, modeling and simulation, special-purpose instrumentation systems, and human factors studies. In countermeasures development, the laboratory places emphasis on the development, analysis, and test and evaluation of electronic countermeasures and counter-countermeasures techniques and hardware. Researchers in the lab's electronic support measures division develop new and improved methods for detecting, identifying, and classifying electromagnetic signals, and the means for coordinating countermeasure responses.

Electro-Optics, Environment, and Materials Laboratory (EOEML). This laboratory's mission is one of research, technical assistance, and outreach technology transfer in a broad range of disciplines. Research areas include: modeling, analysis, simulation, and testing of military infrared electro-optical systems and countermeasures; design and development of electro-optic, optoelectronic, and photonic devices and components; development of high-temperature materials, polymers and coatings, zeolites and metallurgy; environmental research and monitoring; occupational safety and health; upper atmosphere and indoor air quality measurements; remote sensing and geographic data bases; optical signal processing; manufacturing, food processing, agricultural technology, and computational vision; and educational technology applications. A large number of extension courses are offered in asbestos removal and other environmental and safety issues, infrared technology, electronic warfare, and signature reduction.

Huntsville Research Operations (HRO). This laboratory is located in Huntsville, Alabama, and is primarily supported by the U.S. Army Missile Command (MICOM) in its radar and missile simulation efforts. However, HRO has also performed work for the U.S. Army Strategic Defense Command and for private industry in

Source: Office of the Vice President and Director, Georgia Tech Research Institute

GEORGIA TECH RESEARCH INSTITUTE

Huntsville. HRO is a multidisciplinary organization with research interests in battlefield automation simulation and analysis, aeronautical simulation, analysis and modeling of complete missile systems, sensor and fuze simulation and analysis, and simulation support of special MICOM programs. Other research involves field and hardware-in-the-loop testing of air defense weapons equipment, war gaming and force-on-force simulations, guidance and control simulations, logistics decision support technology, and the development of computer graphics software.

Information Technology and Telecommunications Laboratory (ITTL). This laboratory provides computer-based solutions to unique and complex problems involving information processing, storage, representation, and exchange. ITTL's information technology program conducts sponsored research in software engineering, information management systems, artificial intelligence, computer graphics, decision support systems, simulation and modeling, database management and design, network management and design, human-computer interface, and hardware and software design. ITTL's telecommunications division develops and evaluates communications systems for the Department of Defense, other government organizations, business, and industry. These researchers are particularly well qualified in tactical communications, communications surveillance and disruption, communications networks, radiolocation and direction-finding, propagation analysis, and communications antennas.

Sensors and Electromagnetic Applications Laboratory (SEAL). This laboratory conducts wide-ranging research, with major specialties in radar systems development, electromagnetic environmental effects, radar performance modeling and simulation, and microwave and antenna technology. Radar systems programs focus on the development, analysis, and evaluation of radar systems, electronic counter-countermeasures techniques, avionics integration, non-cooperative target identification, vulnerability analysis, signal processing techniques, and photonic applications. In electromagnetic environmental effects, SEAL researchers analyze, measure, and control electromagnetic interactions between elements of electronic systems and between these systems and their environment. The lab's specialists in microwave and antenna technology develop, analyze, and test new and existing antenna systems, and antenna metrology. Finally, researchers at SEAL have a broad base of expertise in undersea acoustics applications, including non-cooperative target recognition, underwater sensing, and non-destructive testing.

Signature Technology Laboratory (STL). The mission of this laboratory is to conduct original research, disseminate knowledge and promote higher education related to the measurement, characterization, and control of multispectral electromagnetic signatures and other observables. Specific areas of research include modeling, design and characterization of composite electromagnetic structures, in situ radar cross-section measurements, advanced measurement facilities, modeling and measurement of electromagnetic scattering, sensor/data fusion concepts, advanced antenna design and modeling, scenario modeling, and multispectral signature measurements. A significant expertise and capability in low observables technology and its applications reside in STL. Systems Development Laboratory (SDL). This laboratory has long been active in research on radar and related technologies in support of national defense preparedness. A major element of this research is focused on providing accurate simulations of foreign radar systems and associated subsystems that are regarded as threats to national security. Major efforts have been also been directed to the exploitation of foreign material, systems, and subsystems, leading to the compilation of a broad intelligence data base within the laboratory. The experience gained in these areas over more than two decades of work with foreign systems analysis and development is a capability not duplicated at any other university research center. As threat systems have evolved toward more complex systems with greatly increased capabilities, SDL has continued to meet the challenge through the development and fielding of advanced threat simulators using state-of-the-art devices, sub-systems, and design approaches. Many of the newer SDL threat simulator designs have incorporated phased array antennas, embedded computer systems, and pulse Doppler and linear frequency modulation (LFM) signal generation and associated signal processing concepts.

Ĺ,

Ľ

Ľ

Ľ

Γ

[

Γ

Γ

Ľ

Γ

Γ

Γ

Ľ

[

Γ

Γ

Ľ

Γ

Γ

Γ

Γ

Γ

Γ

Γ

Γ

Ĺ

Γ

GTRI Fellows Council

The GTRI Fellows Council assesses and recommends future technological directions for GTRI's research program. Composed of the organization's most senior and distinguished research faculty, the Council also evaluates proposals for funding through GTRI's internal research program. In 1994, the Council recommended funding for promising research projects in advanced automotive concepts, 3-D wind field mapping, intelligent traffic management, nondestructive testing, human vision simulation, and compensatory capabilities of the human brain.

Research Directions

Over the past few decades, GTRI has established international standing for its excellence in defense electronics. Nearly threequarters of the organization's research is sponsored by the Department of Defense, but changing national needs have resulted in greater diversification of GTRI's research programs. Major research thrusts include the following areas:

- Aerospace Sciences and Technology
- Acoustics
- Communications
- Economic Development
- Educational Technology
- Electromagnetic Environmental Effects
- Electronic Defense
- Energy Development
- · Environmental Science and Technology
- Information Technology
- Infrared/Electro-Optics
- Intelligence and National Policy
- Manufacturing Technology
- Materials Sciences
- Medical Technology
- Microelectronics and Applications

Source: Office of the Vice President and Director, Georgia Tech Research Institute

Gr

GEORGIA TECH RESEARCH INSTITUTE

- Modeling and Systems Analysis
- Radar
- Sensor Fusion
- Simulation Systems
- Technology Transfer
- Test and Evaluation
- Transportation

Locations and Facilities

GTRI is headquartered on the Georgia Tech campus, with most of its offices and laboratories located in the Centennial Research Building, the Baker Research Building, the Electronics Research Building, and the O'Keefe Building. GTRI also operates a major off-campus leased facility approximately fifteen miles from Georgia Tech, in Cobb County.

Other staff members provide on-site research and liaison activities for sponsors at field offices in the Eglin Air Force Base, Florida; the Army Missile Command in Huntsville, Alabama; the Warner Robins Air Logistics Center in Georgia; Fort Monmouth, New Jersey; Dayton, Ohio; Arlington, Virginia; and Ridgecrest, California.

Facilities include laboratories in electronics, computer science and technology, the physical sciences, and most branches of engineering. A 30-acre field test site for research in electromagnetics, radiodirection finding, and propagation studies is located at GTRI's Cobb County facilities, along with a 1,300-foot far-field antenna test range and radar cross-section ranges, including one with a turntable capable of holding objects of up to 100 tons. GTRI also utilizes a 14-acre satellite communications station near Columbus, Georgia. It includes two 105-foot-diameter dish antennas and a 14,000 square foot building.

Research operations are facilitated by a major high-speed electronic network utilizing micro, mini, and mainframe computers, with hundreds of users across the campus.

Interaction within the Tech Community

GTRI enriches the Georgia Tech research environment for faculty and students by conducting externally sponsored, applicationsoriented research programs that benefit the state, region, and nation. These programs, led by full-time research faculty, have resulted in major technological advances for national defense, civilian needs, and industrial competitiveness, and have provided students with valuable career experiences. The integral role of GTRI in the Georgia Tech community includes collaborative research with academic faculty, courses originated by GTRI faculty, and joint service efforts.

Collaboration is strong between the faculties of GTRI and the academic schools and departments. In FY 94, 41 GTRI researchers held appointments as adjunct faculty members at Georgia Tech. GTRI faculty served on thesis advisory committees, and taught continuing education courses.

During FY 94, almost five hundred students participated in GTRI research activities, including 158 graduate research assistants, 23 graduate co-ops, 13 graduate assistants, and 294 undergraduate students.

GTRI faculty and staff also collaborate with academic schools and departments as students. In FY 94, thirty-nine research faculty members were pursuing doctoral degrees, while seventy-seven were at work on master's degrees.

Service to Georgia

GTRI plays a vital role in helping Georgia Tech stimulate economic development in Georgia. Through Tech's 18 regional offices, business, industry, and community organizations tap an array of technical resources at GTRI and academic units of the Institute. This assistance takes many forms such as:

- Helping startup companies;
- Helping established firms solve technical and management problems;
- Helping communities attract new industry; and
- Helping industry and communities to eliminate environmental hazards.

During FY 93, GTRI's economic development laboratory merged into Georgia Tech's new Economic Development Institute (EDI). This organization provides a single entry point to all of Tech's economic development, technology transfer, and new enterprise development activities. GTRI participates in EDI programs in areas of technology needs assessment, environmental sciences, industrial hygiene, and materials science.

GEORGIA TECH RESEARCH INSTITUTE

RI Staff, Fiscal Year 1994 Research Budgeted	Number	Percentage
Professional		
By Highest Degree		
Doctoral*	111	22.7%
Master's	289	59.2%
Bachelor's	86	17.6%
Other	1	0.2%
No Degree	1	0.2%
Total Professional	488	
Support Permanent		
Total Support Permanent	255	
Total Research Budget	743	
Research Non Budgeted		
Professional		
By Highest Degree		
Doctoral	15	28.3%
Master's	28	52.8%
Bachelor's	10	18.9%
Other	0	2.3%
No Degree	0	
Total Professional	53	
Support Temporary		
Total Support Temporary	72	
Total Research Non budgeted	125	
Graduate Research Assistants/Grad Co-ops	126	
Graduate Assistants	4	
Co-op Students	126	•
Student Assistants	57	
Non-Tech Students	3	
Total Student Assistants	316	
Total Staff	1,184	
Total Staff Includes J.D.s and M.D.s 	1,184	

Table 6.11 GTRI Research Facilities, Fiscal Year 1994

Facility	Square Footage	
On-campus Research Space	343,729	
Off-campus Research Space	172,985	
Total	516,714	

 \square



GEORGIA TECH RESEARCH INSTITUTE

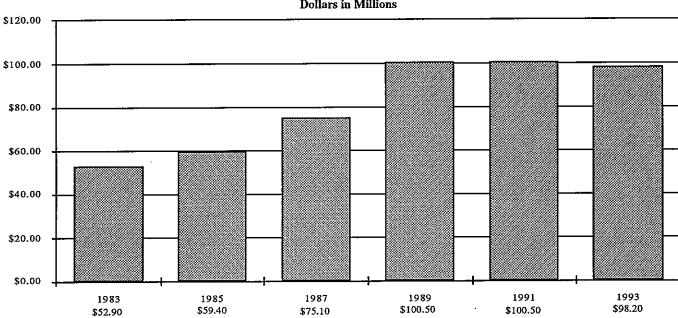
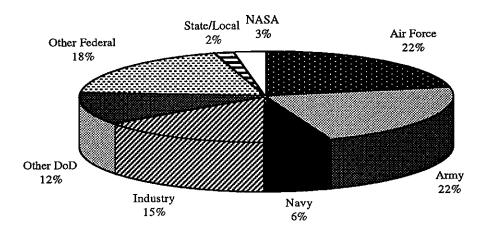


Fig. 6.3 GTRI Expenditures Dollars in Millions

> Fig. 6.4 Major GTRI Sponsors



Source: Office of the Vice President and Director, Georgia Tech Research Institute

ADVANCED TECHNOLOGY DEVELOPMENT CENTER

The Advanced Technology Development Center (ATDC) was created in 1980 by the Governor and the General Assembly to increase the technology business base of Georgia. An innovative plan linking the ATDC to Georgia Tech and the University System of Georgia opened the door for research, business assistance, and technology commercialization programs to be brought together to assist start-up technology companies to strengthen Georgia's high-technology industry.

Now, as part of the new Economic Development Institute (EDI), the ATDC operates the Technology Business Center on the Georgia Tech campus where early stage companies enjoy a strong entrepreneurial working environment, access to professional business consulting, contact with university research faculty, and modern office and laboratory facilities with central staff support. For established high-technology companies, working with other units in EDI, the ATDC provides detailed information about state resources, access to facilities and personnel in the state's University System, office/industrial space of the Georgia Tech campus, and opportunities to team up in the development of new processes and products with ATDC's early-stage companies.

Supplementing other programs at Georgia Tech, the ATDC provides commercialization assistance to move technology into the marketplace more rapidly. These efforts help to develop potential new products based on research strengths at Georgia Tech. ATDC assistance includes conducting market research, drawing up business plans, researching sources of capital, and bringing together all of the elements needed to launch and sustain a new business.

The ATDC also assists in economic development efforts in key technological areas around the state of Georgia. The ATDC/Augusta focuses on health-science, telecommunications, environmental sciences, electronics, and software development. The ATDC/Warner Robins is working to encourage the development of new defense and aerospace technology firms. The ATDC provides assistance to entrepreneurs throughout the state through the field offices of EDI's Industrial Extension Service.

Early stage companies are selected for ATDC membership based upon their application of new technologies in products, processes, or services; quality of the management team; product marketability; and growth potential. Special consideration is given to companies engaged in developing new technologies in telecommunications, computer hardware, software development, biotechnology, microelectronics, aerospace, instrumentation, advanced materials, environmental science and information systems.

Once accepted into the program, the ATDC provides an integrated set of services to support new firms during their critical early years. The ATDC offers assistance with:

- Business planning and management;
- Development and implementation of financing, marketing, and manufacturing strategies;
- Contacts into the Georgia business community for key accounting, financial, legal, and similar business services;
- Access to sophisticated equipment and services on the Georgia Tech campus;
- Attractive space for laboratory, research and development, office and light manufacturing uses; shared administrative support services, office machines, and conference rooms;
- Access to technical consultants, students, and facilities within the University System of Georgia.

The ATDC continually provides assistance to member companies as they progress in their early stages of growth, as the companies grow and flourish, new jobs and new opportunities are created. The eventual goal is for each company to graduate from the program as a successful business enterprise. Many businesses formed at the ATDC are now major employers in Georgia.

Start-up technology-based companies which feel they may benefit from the ATDC program should contact an ATDC representative for more information.

RESEARCH

ECONOMIC DEVELOPMENT INSTITUTE

A New Direction for Economic Growth

Today's economy demands that universities stand at the leading edge of applying research and knowledge for economic growth. To better promote such growth, Georgia Tech formed the Economic Development Institute (EDI) to house all of the school's economic development, technology transfer, and new enterprise development activities. EDI offers a single access point for companies, communities, government agencies, and other universities seeking technical assistance or information from Georgia Tech.

EDI's Mission is Threefold

- · to provide strong, proactive management for Georgia Tech's economic development activities
- to encourage faculty and student participation in the economic development process
- to deliver programs and services that will advance the economic well-being and global competitiveness of Georgia, the Southeast, and the nation.

New Structure

Established in July 1993, EDI has regrouped Georgia Tech's economic development programs into four broad headings:

- New Enterprise Development
- Technical Assistance for Business and Industry
- Technology Transfer
- Technology and Science Policy
- plus appropriate support services, such as data search and dissemination.

New Initiatives for Economic Development

EDI is expanding regional offices and resources throughout the state to better assist business and industry. In 1994, new offices were added in Dalton, Cartersville, Athens, Norcross, and in Morrow at Clayton State College. By the end of the century, Tech's plans call for at least 20 offices, and many of those will share facilities with other service providers such as the Small Business Development Center or other colleges and universities.

A new component of the regional office network is educational programs for manufacturers and economic development professionals. Workshops and training courses from campus are now available via distance-learning technology and on-site instructors in classrooms at some regional office sites.

In 1994, the Center for Manufacturing Information Technology, operated in conjunction with Georgia Power Company, was formed to help manufacturers evaluate information systems such as electronic data interchange and CAD/CAM. The Center's staff also provides on-site information technology assessments and information system planning and selection services.

A Record of Accomplishment

Although EDI is new, the programs and organizations from which it springs are well-established. Georgia Tech has a long tradition of assisting industry and government. The Industrial Development Branch (later the Economic Development Laboratory) started in 1956. Its highly regarded Industrial Extension Service dates back to 1961. The Advanced Technology Development Center, a business incubator for high-tech start-up firms, was launched in 1980.

The new organization's units and programs have a solid record of achievement. For example:

- EDI's Industrial Extension Service assists more than 1,300 companies and communities each year via 18 regional offices located throughout the state.
- In any one year, the Advanced Technology Development Center works with about 30 start-up firms. In 1994, its 58 member and
 graduate companies posted \$214 million in revenues and provided 1,646 jobs.
- The Georgia Procurement Assistance Center has helped 1,200 Georgia firms compete in the federal marketplace since its inception in 1985. Contracts awarded total \$85 million to Georgia companies.
- EDI energy engineers, by means of on-site audits and subsequent conservation recommendations, have saved Georgia companies and
 institutions millions of dollars in energy costs over the past 15 years.
- Reports produced by the Economic Development Research Program have been used to help recruit industry for Georgia, such as four
 oriented strand board plants, a cold-storage facility, an aerospace plant, and a hardwood remanufacturing operation.
- The Southeastern Trade Adjustment Assistance Center, designed to help manufacturers hurt by competition with imported goods, since 1978 has provided technical and management assistance to more than 373 regional firms with sales totaling over \$1.6 billion and employment exceeding 52,000.
- Since its inception in 1991, the Center for International Standards & Quality has assisted more than 1,000 firms with improving their
 quality management systems and trained over 2,000 individuals in ISO9000.

ľ

Į

[

ſ

[

[

Source: Office of the Director, Economic Development Institute

INDEX

A

Academic Year Cost, Estimated 79 Accreditation 13 Administration 18 Administrative Services 103 Admissions Freshman 26 Graduate 28 Sources of Ten or More Entering Freshmen 30 Transfer 27 Advanced Technology Development Center 137 Advanced Telecommunications Research Center 128 Aerospace Sciences Laboratory 131 Air Force ROTC 48 Alexander-Tharpe Fund, Inc. Officers 93 Alumni Association Board of Trustees 100 Clubs 96 Geographical Distribution 99 Living by Class Year 99 Alumni Association 95 Apparel Manufacturing Technology Center 126 Architecture Accreditation 13 Army ROTC 48 ATDC. See Advanced Technology Development Center Athletic Association 89 Sponsored Groups 89 Athletic Board 90 Athletic Teams 90 Atlanta Profile 6 Awards Financial Aid 31 Research Summary Detail 119

B

Bachelor's Degrees Conferred College 55 County of Residence 60 Country of Residence 62 State of Residence 61 Degrees Offered 21 Bioengineering Center 126 Biosciences Center 126 Board of Regents 9 Bookstore 84

Unit 122

С

CALS Technology Center 127 Campus Map 4 Campus Police 84 Career Services 63 Center for Computational Materials Science 126 Dynamical Systems and Nonlinear

Studies 126 Enhancement of Teaching and Learning 101 Enterprise Systems 130 Geographic Information Systems 128 High Yield Pulp Science 127 Information Management Research 127 International Standards and Quality 127 International Strategy, Technology, and Policy 127 Optical Science and Engineering 127 Public Buildings 126 Rehabilitation Technology 127 Sustainable Technology 127 Center of Excellence in Rotary Wing Aircraft Technology 126 Chairs and Professorships 69 Chemistry Accreditation 13 China/U.S. Professional Exchange Program 128 Client Services 104 College of Architecture Administration 20 Degrees Offered 22 College of Computing Administration 21 Chairs and Professorships 69 Degrees Offered 22 College of Engineering Administration 20 Chairs and Professorships 69 Degrees Offered 22 College of Sciences Administration 20 Chairs and Professorships 69 Degrees Offered 22 Composites Education and Research Center 126 Composites Manufacturing Research Program 127 Computational Mechanics Center 127 Computer Integrated Manufacturing Systems 127 Consolidated Revenues 110 Construction Research Center 127 Continuing Education 102 Contract Administration 123 Contracting Support Division 123 Cooperative Program Graduate 54 Undergraduate 53 Counseling Services 84 Country of Residence Degrees Conferred 62 Enrollment 39 County of Residence Degrees Conferred 60 Enrollment 36 Credit Hours 51 Cultural and Diversity Organizations 88 Current Funds by Percentage 116 Current Funds Revenues Source 109

D

Degrees Conferred Bachelors College 55 College and Degree 58 College, Ethnicity and Gender 59 County of Residence 60 Doctoral College 57 Master's College 56 State of Residence 61 Degrees Granted 57 Degrees Offered 21 Department Honoraries 86 Departmental and Professional Societies 87 Doctoral Degrees Conferred College 57 Country of Residence 62 County of Residence 60 State of Residence 61 Degrees Offered 22 Domenica Rea D'Onfrio Graduate Fellowships 34

Е

Economic Development Institute 128, 138 EDI. See Economic Development Institute Electro-Optics, Environment, and Materials Laboratory 131 Electronic Packaging Research Center 130 Electronic Systems Laboratory 131 Emory/Georgia Tech Biomedical Technology Research Center 128 **Employee** Profiles EEO Category 74 Employers of Twenty-five or More Georgia Tech Alumni 97 Energy Analysis and Diagnostic Centers 128 Engineering Accreditation 13 Enrollment Country of Residence 39 Gender and Ethnicity 40 Gender and Year 40 Georgia County of Residence 36 Graduate College 45 College, Ethnicity and Gender 42 Degree Program 47 State of Residence 38 Undergraduate College 43 College, Ethnicity and Gender 41 College, Ethnicity and Gender 41 Environmental Resources Center 128 Expenditures Current Funds 112 Percentage 116 External Affairs 94 Administration 19 Extramural Support 119

INDEX

F

Facilities Buildings by Use 81 Rooms by Type 81 Square Footage 80 Student Housing 82 Faculty Chairs and Professorships 69 Distribution Highest Degree 71 Race and Sex 71 Rank 71 Sex, Tenured, and Doctorates 72 Distribution by College Highest Degree 71 Race and Sex 71 Rank 71 Distribution by Position Highest Degree 73 Race and Sex 73 Rank 73 Institutions Awarding Degrees 70 **Financial Aid** Graduate 34 National Achievement Scholars 33 National Merit Scholars 33 President's Scholarship Program 32 ROTC 48 Student Financial Aid Awards 31 Fluid Properties Research Institute 128 Food Services 84 Fraternities and Sororities 85, 93 Freshman Admissions 26 Fusion Research Center 128

G

General Electric Foundation Ph.D. For givable Loan Program 34 Georgia Center for Advanced Telecommunications Technology 128 Georgia Procurement Assistant Center 129 Georgia Productivity and Quality Center 129 Georgia Tech Bookstore 84 Campus Map 4 History 10 Organizational Chart 15 Presidents 14 SAT Scores 25 Statement of Purpose 3 Theatre for the Arts 84 Georgia Tech Advisory Board 93 Georgia Tech Alumni Association Board of Trustees 100 Officers 93 Georgia Tech Athletic Board 90 Georgia Tech Economic Development Administration's University Center 128 Georgia Tech Foundation 91 Officers 93 Georgia Tech Research Corporation 124 Officers 125 Trustees 125 Trustees Emeritis 125 Georgia Tech Research Institute 131

Administration 20 Facilities 134 Fellows Council 132 National Field Offices 133, 135 Staff 131, 134 GIT/MCG Biomedical Research and Education Program 129 Grades, Distribution of 49 Graduate Admissions 28 Cooperative Program 54 Enrollment College 45 College, Ethnicity and Gender 42 Degree Program 47 Grades 49 Grants and Contracts 120 Grants and Funded Support Programs GTRC 124 Graphics Visualization and Usability Center 129 GTRC See Georgia Tech Research Corporation GTRI See Georgia Tech Research Institute

Н

Health Systems Research Center 129 History of Georgia Tech 10 Honor Societies 86 Honoraries Department 86 Huntsville Research Operations 131

I

Indoor Environment Research Consor tium 129 Information Systems and Services 103 Information Technology 103 Information Technology and Telecommunications Laboratory 132 Institute for Bioengineering and Biosciences 129 Institutional Accreditation 13 Interdisciplinary Centers 126 Interdisciplinary Programs 126 Administration 211 Internal Services 103 Ivan Allen College Administration 19 Chairs and Professorships 69 Degrees Offered 22

Ľ

Language Institute 102 Legal Division 123 Libraries Administration 20 Library 83 Collections 83 Expenditures 83 List of Figures vii List of Tables v' Logistics Institute 130

М

Management Accreditation 13 Manufacturing Research Center 129 Master's Degrees Conferred College 56 Country of Residence 62 Country of Residence 60 State of Residence 61 Degrees Offered 22 Material Handling Research Center 129 Mechanical Properties Research Laboratory 129 Microelectronics Research Center 129 Multimedia Technology Laboratory 129

Ν

National Consortium for Educational Access Fellowships 34 Navy ROTC 48 Network Services 103 Nuclear Research Center 130

0

Office of Environmental Science, Technology, and Policy 130 Officers Alexander-Tharpe Fund, Inc. 93 Georgia Tech Advisory Board 93 Georgia Tech Alumni Association 93 Georgia Tech Foundation 93 Georgia Tech Research Corporation 125 Organizational Chart 15 Organizations Honor 86 Production 86 Recreation, Leisure and Sports 88 Religious and Spiritual 88 Service and Educational 88 Student Governing 86

P

Patricia Roberts Harris Fellowship Program 34 Polymer Education and Research Center 130 President's Fellowship Program 34 President's Minority Fellowships 34 President's Minority Research Fellowships 34 Presidents of Georgia Tech 14 President's Scholarship Program 32 Printing and Photographic Center 123 Production Organizations 86 Profile of Atlanta 6 Program Administration Division 123 Program Initiation Division 123

Q

Quick Facts Faculty 68 Finances 108 General Information 78 Introduction 2 Research 118 Student Profiles 24

INDEX

R

Recreation 84 Recreation, Leisure and Sports Organizations 88 Regents' Opportunity Scholarships 34 Religious and Spiritual Organizations 88 119 Research Support Research Grants and Contracts 120 Revenues 109 Consolidated 110 Current Funds 109 Percentage 116 Georgia Tech Research Corporation 124 ROTC 48

s

Scholastic Aptitude Test Scores 25 Sensors and Electromagnetic Applications Laboratory 132 Service and Educational Organizations 88 Short Courses 102 Signature Technology Laboratory 132 Societies Departmental and Professional 87 Sources of Support 92 Sources of Ten or More Entering Freshmen 30 Southeastern Trade Adjustment Assistance Center 130 Specialty Separations Center 130 Starting Salaries-Reported Change 64 College and Degree 64 Major and Degree 64 State of Residence Degrees Conferred 61 Enrollment 38 Statement of Purpose 3 Student Center 84 Student Governing Organizations 86 Student Health Center 84 Student Housing 84 Capacity and Occupancy 82 Student Organizations 84, 86 Student Services 84 Administration 19 Students with Disabilities 84 Support Extramural 119 Systems Development Laboratory 132

Т

Table of Contents iv Technical Services 104 Technology Policy and Assessment Center 130 Theatre for the Arts 84 Transfer Admissions 27 Transportation Research and Education Center 130 Trustees Alumni Association Board of Trustees 100

Georgia Tech Research Corporation 125 Tuition and Fees 79 Tuition Waiver 34 U

Undergraduate Cooperative Program 53 Enrollment College 43 College, Ethnicity and Gender 41 Grades 49 University Center of Excellence for Photovoltaics Research and Education 130 University System of Georgia Board of Regents 9 Institutions 8

v

Video-based Instruction 102